

Online Shoppers Behavior Prediction

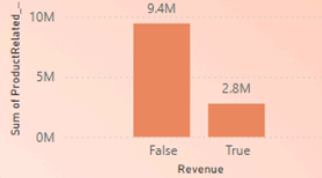
4687

Count of ExitRates

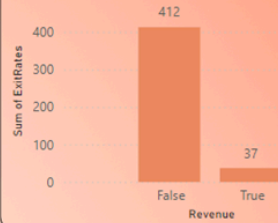
1680

Count of BounceRates

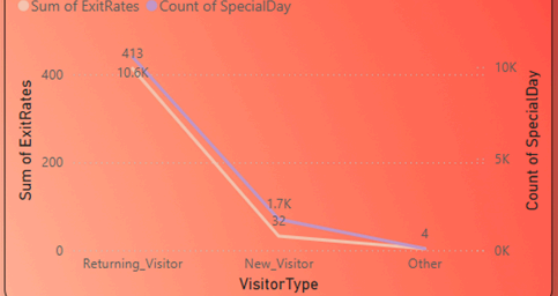
Sum of ProductRelated_Duration by Revenue



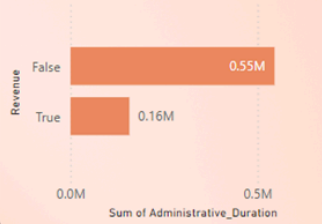
Sum of ExitRates by Revenue



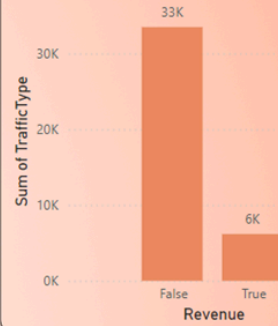
Sum of ExitRates and Count of SpecialDay by VisitorType



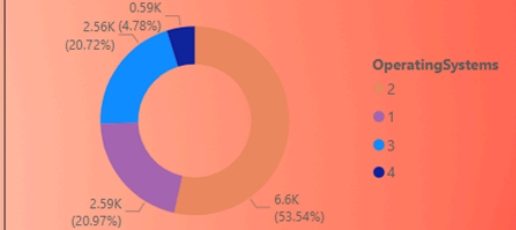
Sum of Administrative_Duration by Revenue



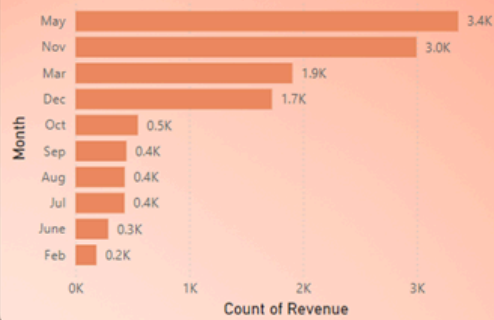
Sum of TrafficType by Revenue



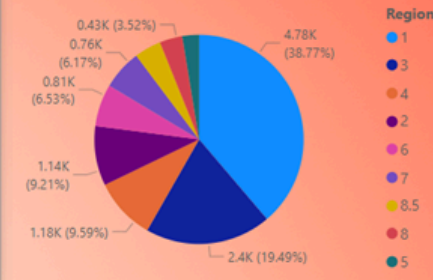
Count of Revenue by OperatingSystems



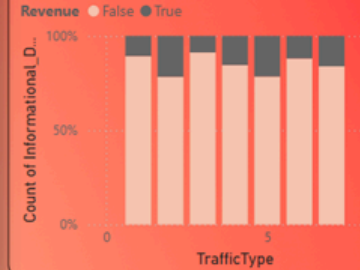
Count of Revenue by Month




Count of Revenue by Region



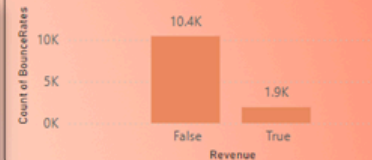
Count of Informational_Duration by TrafficType and Revenue



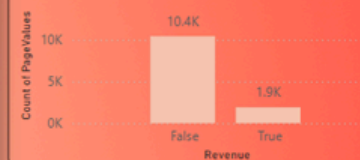
Count of PageValues by Month and Revenue



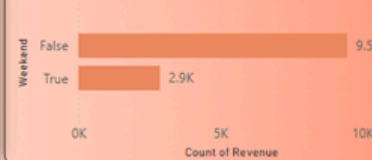
Count of BounceRates by Revenue



Count of PageValues by Revenue



Count of Revenue by Weekend



Count of Revenue by VisitorType

