

# GLOBAL SUPERSTORE SALES REPORT

Total Customers

1590

Total Orders

51K

Total Products

10K

Total Quantity

178K

Total Sales

12.64M

Total Profit

1.47M

Year

All

Country

All

Region

All

Market

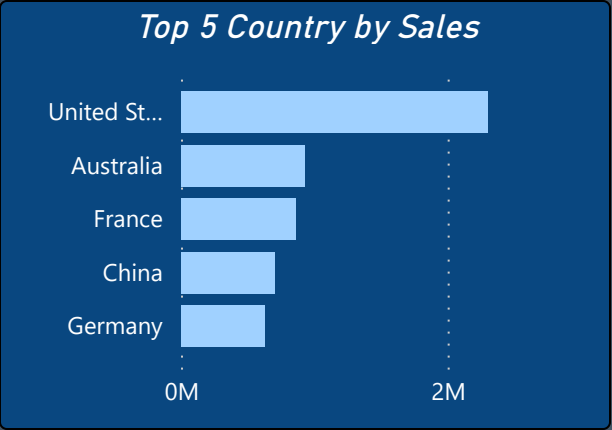
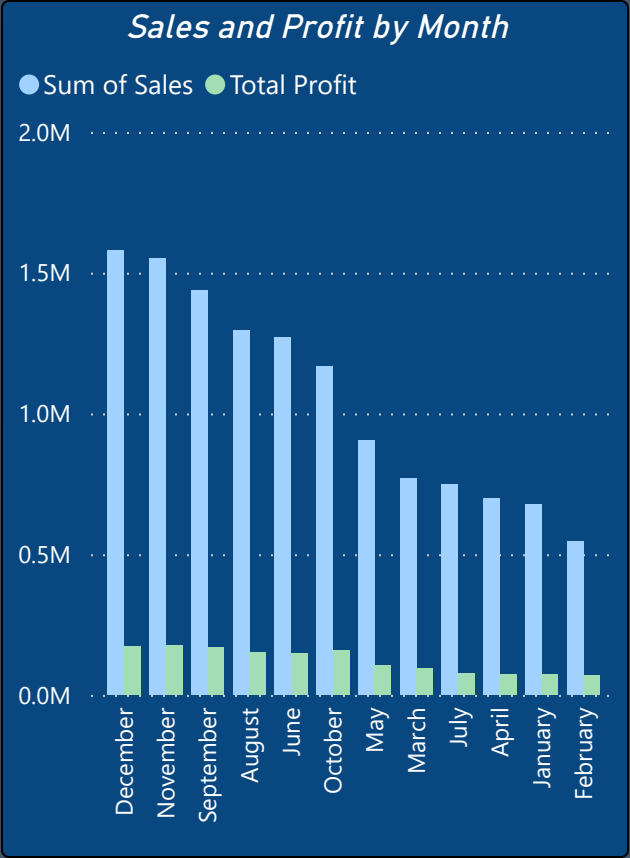
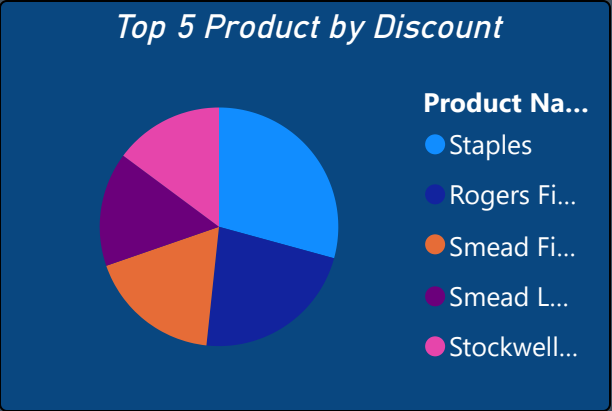
All

OVERVIEW

SALES OVER...

TABLE VISUALIZATION

SHIPPING ANALYSIS



Year

All

Country

All

Region

All

Market

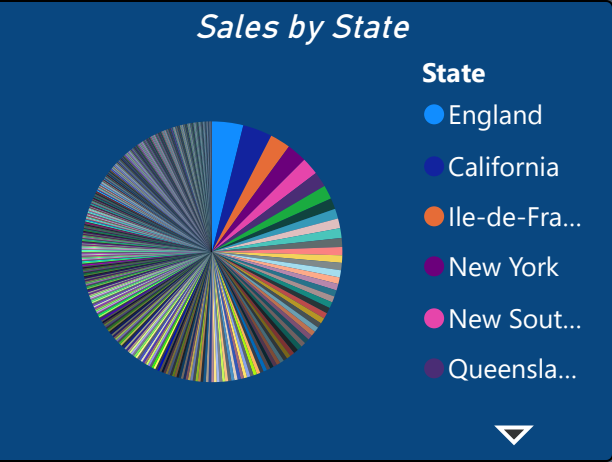
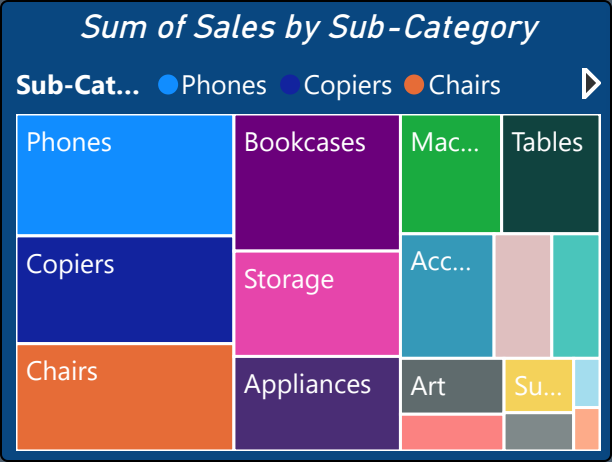
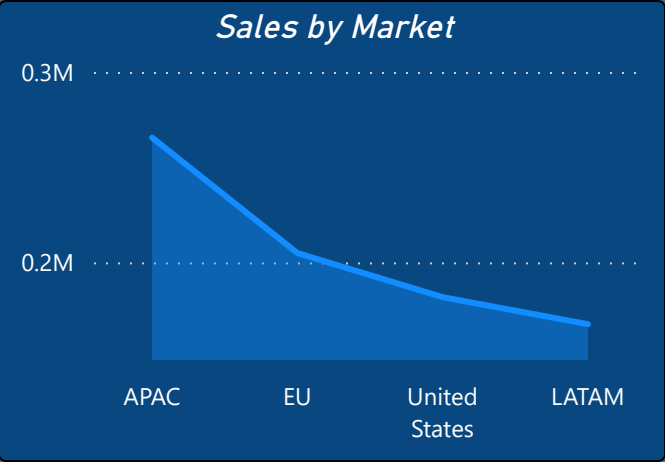
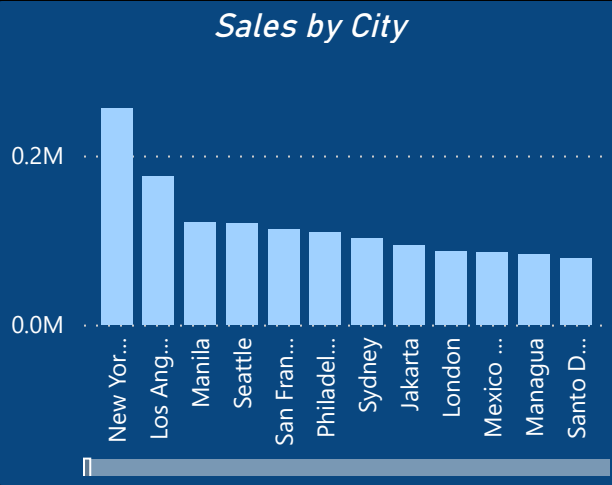
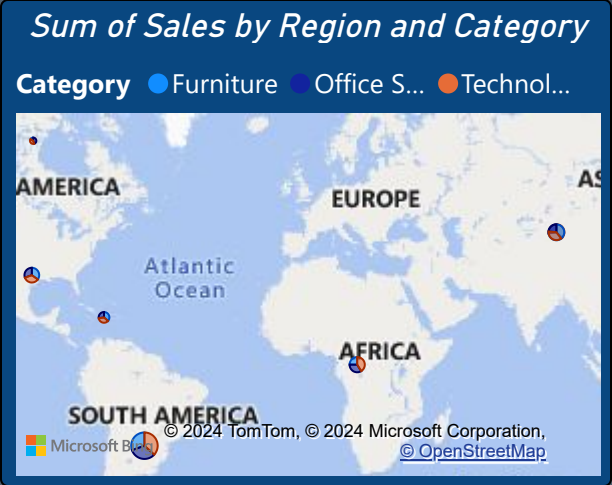
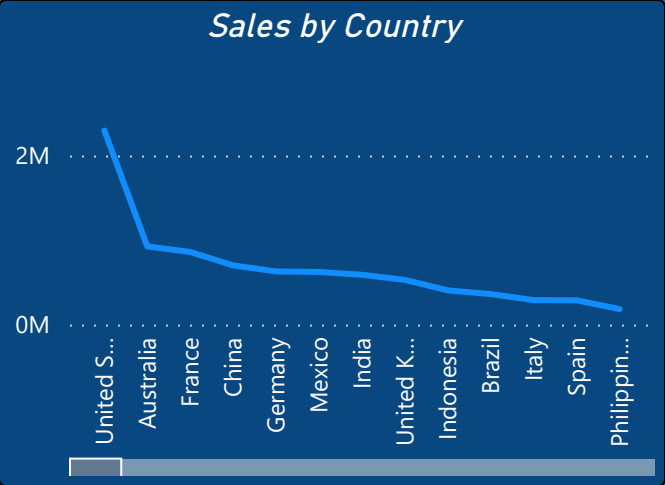
All

OVERVIEW

SALES OVER...

TABLE VISUALIZATION

SHIPPING ANALYSIS



Year

All

Country

All

Region

All

Market

All

OVERVIEW

SALES OVER...

TABLE VISUALIZATION

SHIPPING ANALYSIS

Analysis of Orders,Profit,Sales by Country,City,State,Market					
Country	City	State	Market	Total Orders	Total
United States	Seattle	Washington	United States	60	
United States	New York City	New York	United States	45	
United States	Los Angeles	California	United States	117	
Italy	Prato	Tuscany	EU	1	
Japan	Fuji	Shizuoka	APAC	3	
Spain	Madrid	Madrid	EU	9	
Germany	Bochum	North Rhine-Westphalia	EU	13	
United States	San Francisco	California	United States	64	
China	Huaibei	Anhui	APAC	8	
Austria	Vienna	Vienna	EU	20	
New Zealand	Wellington	Wellington	APAC	6	
Japan	Hamamatsu	Shizuoka	APAC	3	
Japan	Tokyo	Tokyo	APAC	23	
Bangladesh	Dhaka	Dhaka	APAC	11	
China	Beijing	Beijing	APAC	3	
Mexico	Mexico City	Distrito Federal	LATAM	40	
Singapore	Singapore	Singapore	APAC	21	
United Kingdom	London	England	EU	26	
Cuba	Santiago de Cuba	Santiago de Cuba	LATAM	11	
Mexico	Guadalajara	Jalisco	LATAM	30	
Brazil	São Paulo	São Paulo	LATAM	8	
China	Changchun	Jilin	APAC	2	
Total				51290	14,67

Order & Shipping Cost by Ship Mode		
Ship Mode	Count of Order ID	Sum of Shipp
Standard Class	30775	6
Second Class	10309	3
First Class	7505	3
Same Day	2701	1
Total	51290	13,5

Sales & Profit by Segment		
Segment	Sum of Sales	Sum of Profit
Consumer	65,07,949.42	7,49,239.78
Corporate	38,24,697.52	4,41,208.33
Home Office	23,09,854.97	2,77,009.18
Total	1,26,42,501.91	14,67,457.29

Year

All



Country

All



Region

All



Market

All



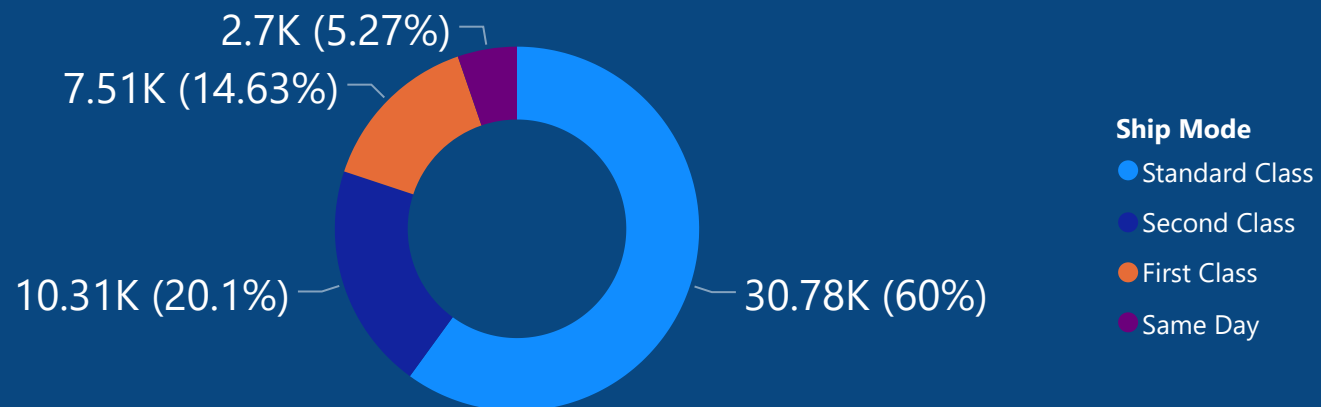
OVERVIEW

SALES OVER...

TABLE...

SHIPPING ANALYSIS

Order by Ship Mode



Percentage of Shipping cost by Ship Mode

