

7.7 Prototype

7.7.1 Home Page




Figure 7.7.1 Home Page

- The image aims to create a positive and aspirational association with the "Trip Easy" brand, suggesting that it can simplify the travel planning process and help users discover beautiful destinations.

7.7.3 My Trip Page

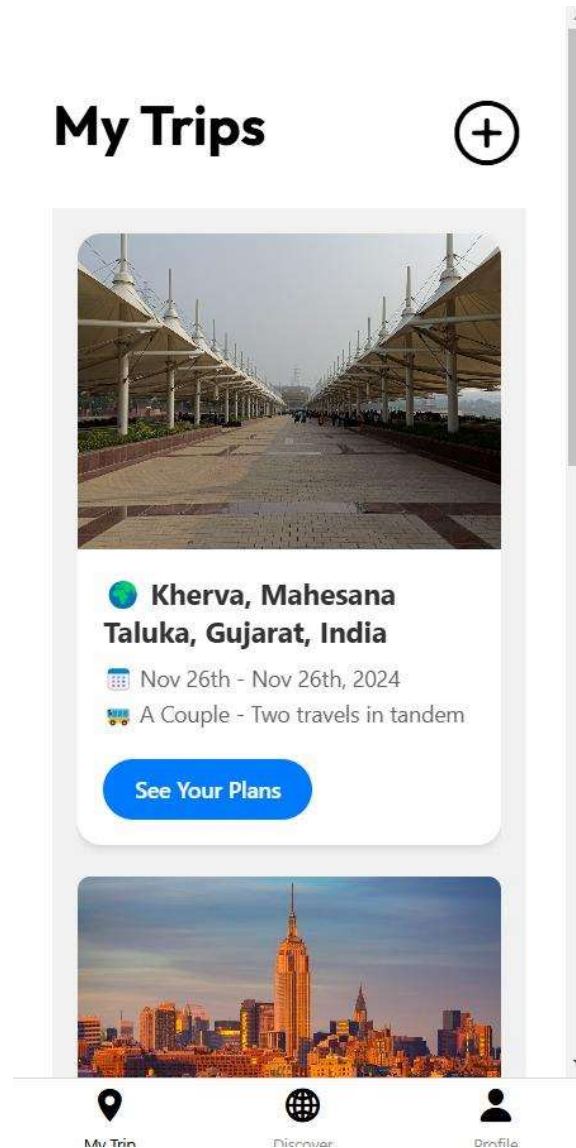


Figure 7.7.3 My Trip Page

- The image displays a mobile app screen titled "My Trips". It shows a list of planned trips with details like destination & dates. Each trip is accompanied by a relevant image and a "See Your Plans" button for further details. The bottom navigation bar offers options for "My Trips", "Discover", and "Profile".

7.7.5 Select Travellers

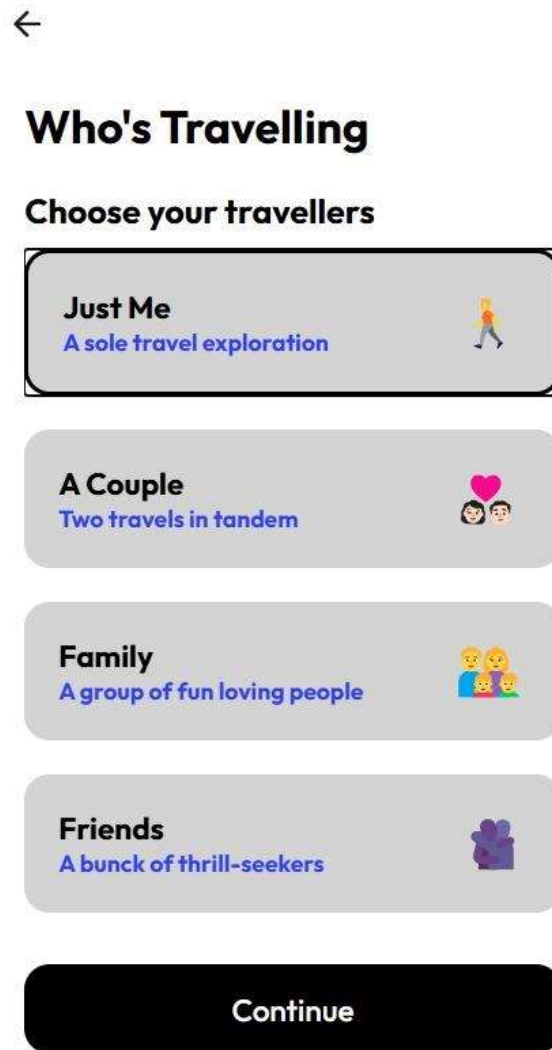


Figure 7.7.5 Select Travellers

- The image displays a mobile screen with the heading "Who's Travelling". It provides four options for the user to select the type of travelers: Just Me, A Couple, Family, and Friends. Each option is accompanied by a descriptive text and a relevant emoji. The user can select one of the options and then click the "Continue" button to proceed.

7.7.7 Select Budget



Budget

Choose spending habit for your trip

Cheap

Stay concious of costs



Moderate

Keep costs at average side



Luxuary

Don't worry about costs



Continue

Figure 7.7.7 Select Budget

- The image displays a mobile screen with the title "Budget". It prompts the user to choose their spending habit for the trip by offering three options: Cheap, Moderate, and Luxury. Each option is accompanied by a brief description and a relevant icon. After selecting a budget preference, the user can click the "Continue" button to proceed.

7.7.8 Generated Trips

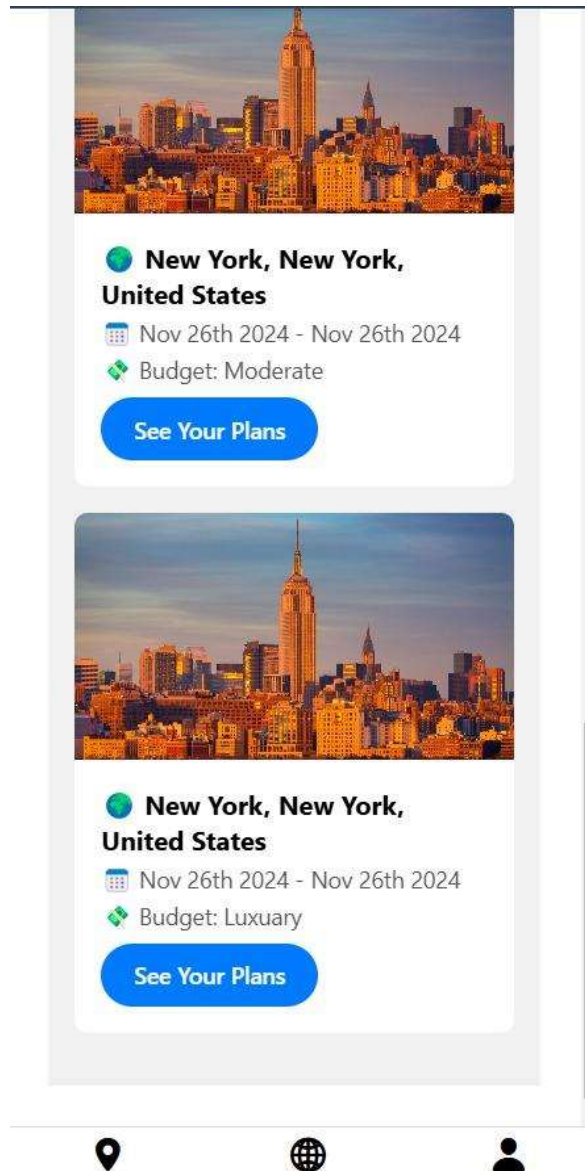


Figure 7.7.8 Generated Trips

- The image displays a mobile screen showing a list of planned trips. Each trip card includes a destination image, location details (New York, United States), travel dates (Nov 26th, 2024), budget preference (Moderate), and a "See Your Plans" button for more details.

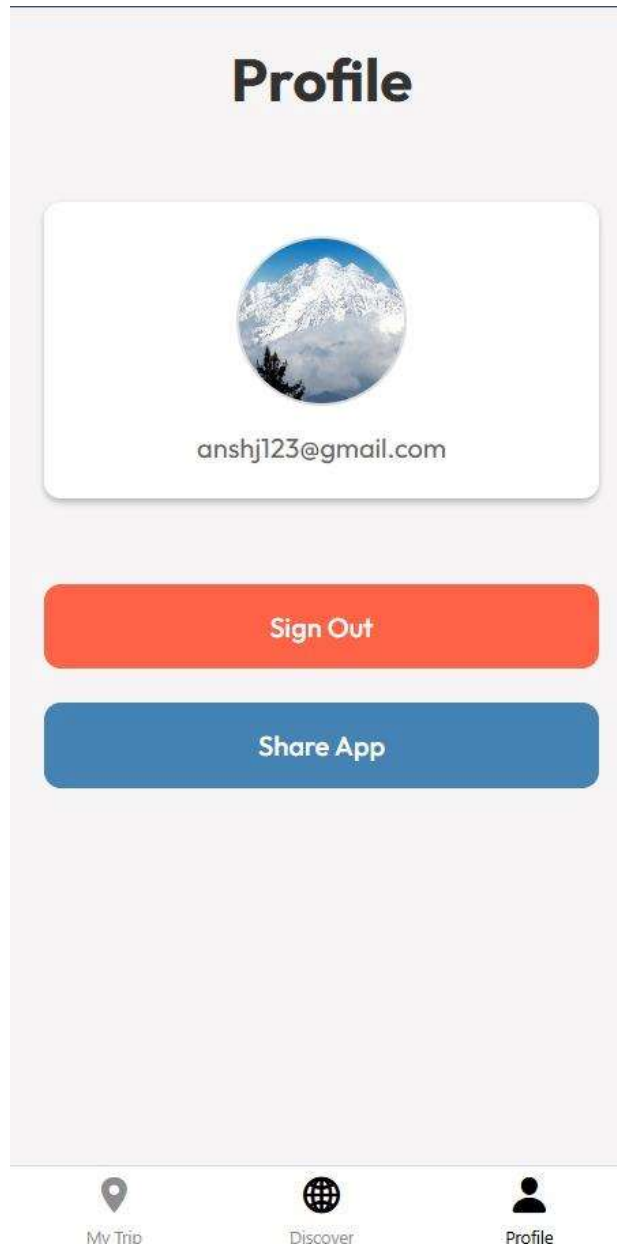
7.7.9 Profile Page

Figure 7.7.9 Profile Page

- The image displays a mobile app's profile screen. It shows the user's email address (anshj123@gmail.com) and a profile picture. The screen offers two options: "Sign Out" and "Share App".