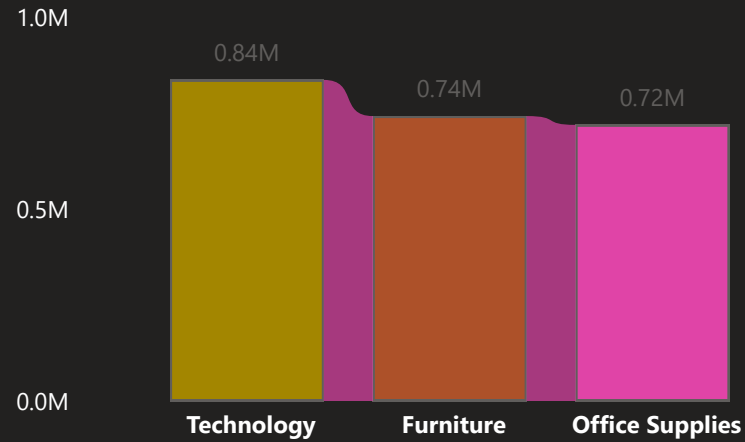


Sample Super Store REPORT

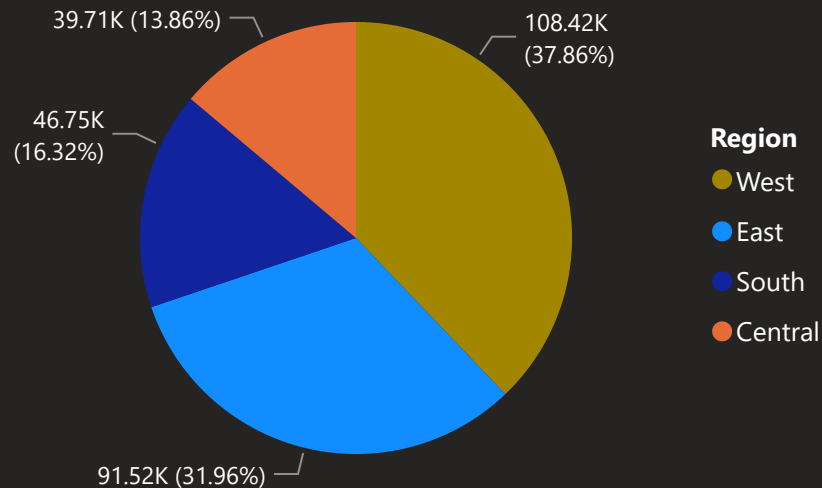
City

- ☐ Aberdeen
- ☐ Abilene
- ☐ Akron
- ☐ Albuquerque
- ☐ Alexandria
- ☐ Allen
- ☐ Allentown
- ☐ Altoona
- ☐ Amarillo
- ☐ Anaheim
- ☐ Andover
- ☐ Ann Arbor
- ☐ Antioch
- ☐ Apopka
- ☐ Apple Valley
- ☐ Appleton
- ☐ Arlington
- ☐ Arlington Heights

Sum of Sales by Category



Sum of Profit by Region



Products

Category

Furniture

Office Supplies

Technology

2.30M

Sum of Sales

1.56K

Sum of Discount

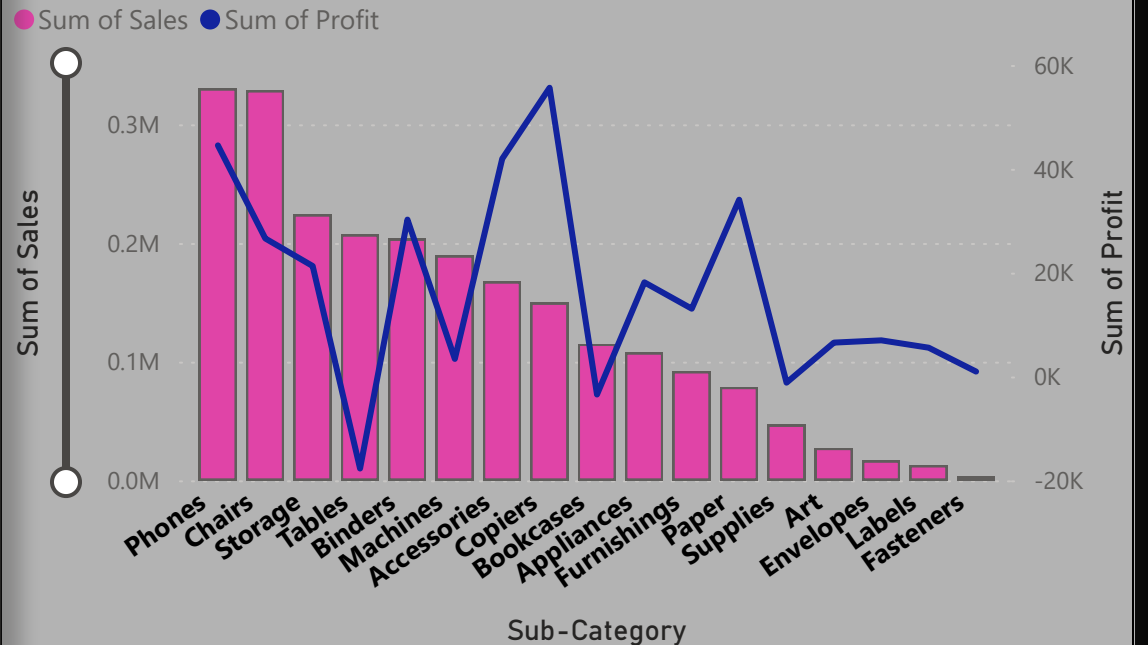
38K

Sum of Quantity

286.40K

Sum of Profit

Sum of Sales and Sum of Profit by Sub-Category



Sub-Category	Sum of Sales	Sum of Profit	Sum of Discount	Sum of Quantity
Binders	2,03,412.73	30,221.76	567.00	5974
Paper	78,479.21	34,053.57	102.60	5178
Furnishings	91,705.16	13,059.14	132.40	3563
Phones	3,30,007.05	44,515.73	137.40	3289
Storage	2,23,843.61	21,278.83	63.20	3158
Art	27,118.79	6,527.79	59.60	3000
Accessories	1,67,380.32	41,936.64	60.80	2976
Chairs	3,28,449.10	26,590.17	105.00	2356
Appliances	1,07,532.16	18,138.01	77.60	1729
Labels	12,486.31	5,546.25	25.00	1400
Tables	2,06,965.53	-17,725.48	83.35	1241
Fasteners	3,024.28	949.52	17.80	914
Envelopes	16,476.40	6,964.18	20.40	906
Bookcases	1,14,880.00	-3,472.56	48.14	868
Supplies	46,673.54	-1,189.10	14.60	647
Machines	1,89,238.63	3,384.76	35.20	440
Copiers	1,49,528.03	55,617.82	11.00	234
Total	22,97,200.86	2,86,397.02	1,561.09	37873

Sum of Sales by Ship Mode

