

Credit Card Transaction Report

Revenue

57M

Total Interest

8.0M

Transaction
Amount

45.5M

Transaction
Count

667.2K

card_category Sum of Revenue Sum of total_trans_amt Sum of interest_earned

Blue	47188612	37840749	6614173
Silver	5659109	4647596	821923
Gold	2533682	2091362	384755
Platinum	1135608	953314	161629
Total	56517011	45533021	7982480

Q4

Q3

Q2

Q1

week_start_date

All

F

M

Gold

Silver

Blue

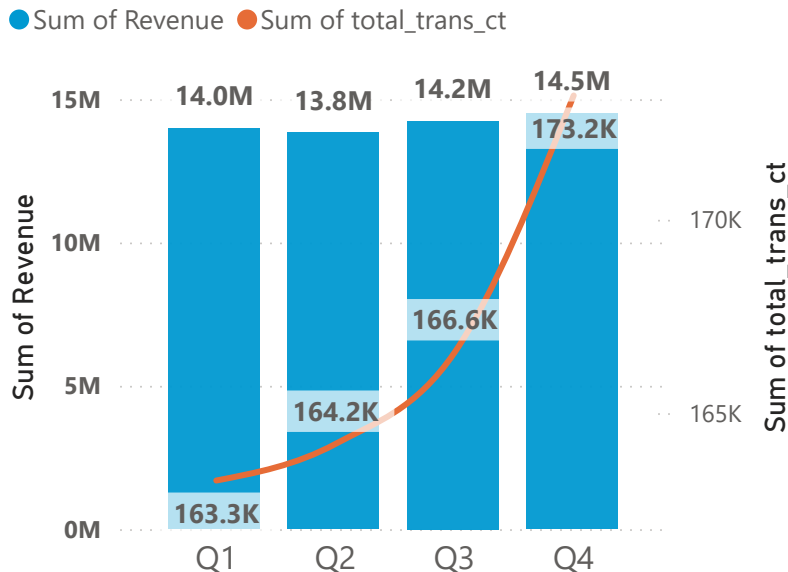
Platinum

Low

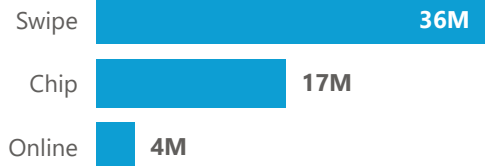
Med

High

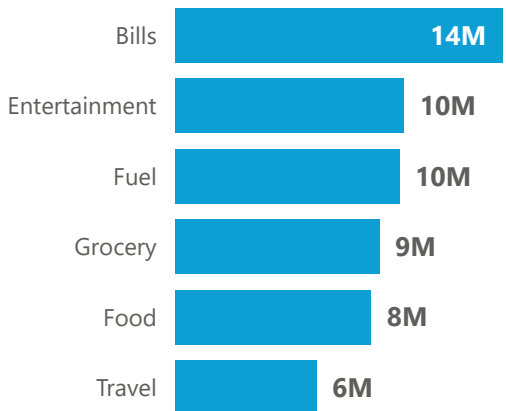
QTR Revenue and total trans count



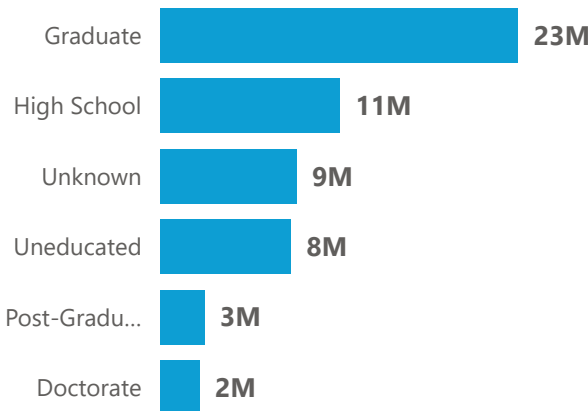
Revenue by Use Chip



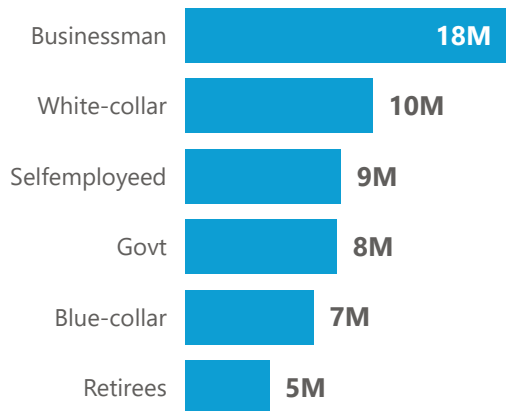
Revenue by Expenditure Type



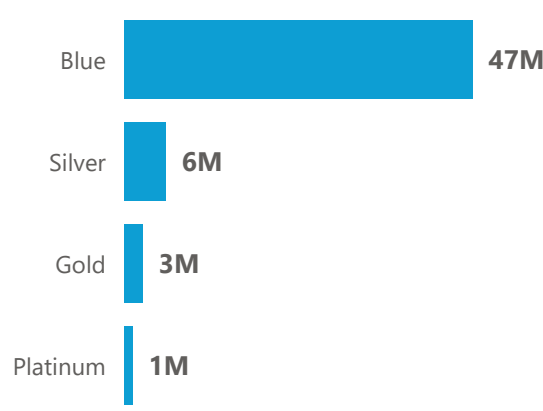
Revenue by Education Level



Revenue by Customer Job



Revenue by Card Category



Credit Card Customer Report

Revenue

57M

Total Interest

8M

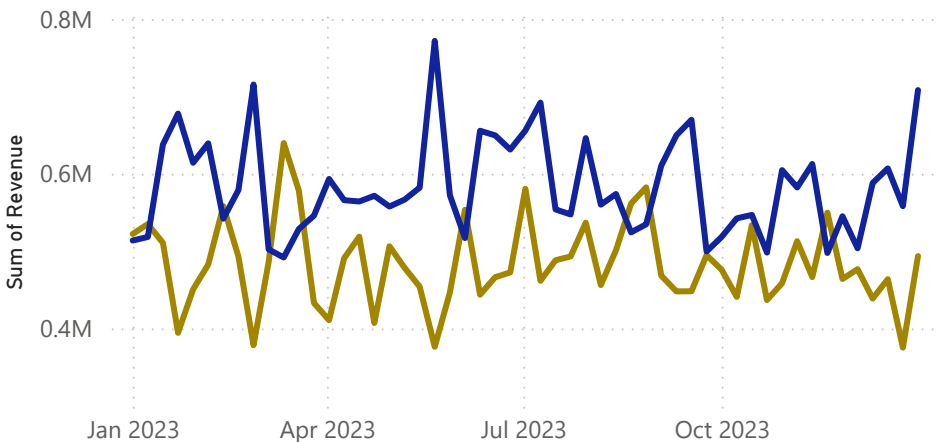
Income

588M

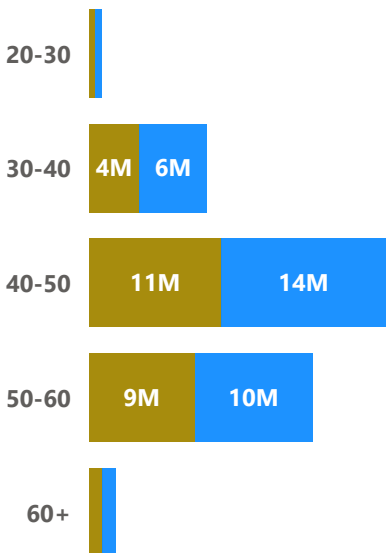
CSS

3.19

Revenue by Week



Revenue by Age Group



M

31M

F

26M

week_start_date

All

Swipe

Online

Chip

Gold

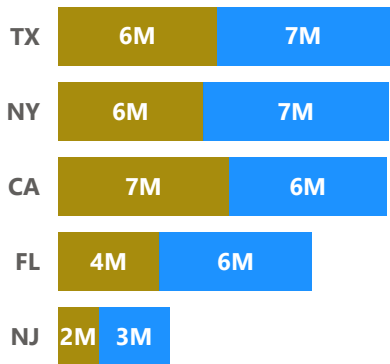
Silver

Blue

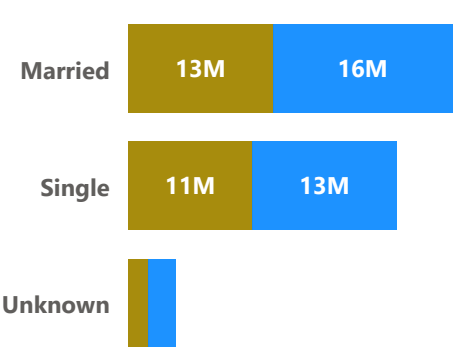
Platinum

customer_job	Sum of Revenue	Sum of income	Sum of interest_earned
Businessman	17697472	190350431	2584604
White-collar	10283124	105618475	1464691
Selfemployeed	8542826	77659931	1141510
Govt	8335534	90834727	1182231
Blue-collar	7040606	73516911	967751
Retirees	4617448	49619308	641692
Total	56517011	587599783	7982480

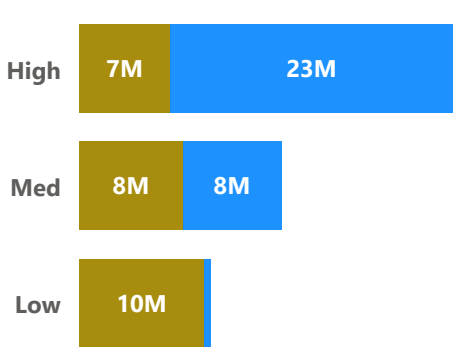
Top 5 States



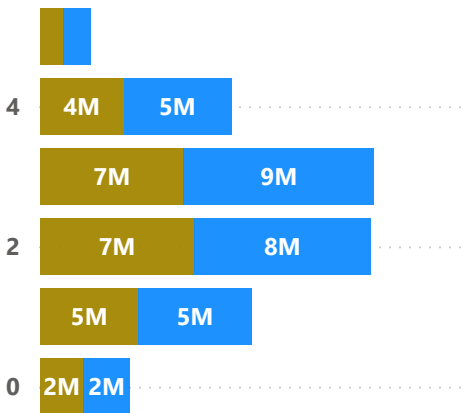
Revenue by Marital Status



Revenue by Income Group



Revenue by Dependent Count



Revenue by Education Level

