

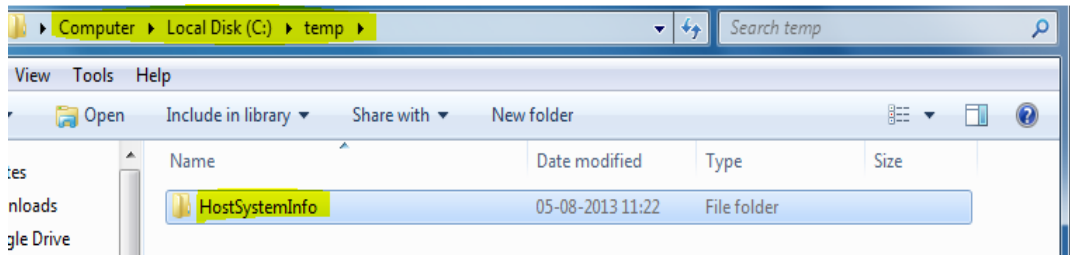
How to install HostSystemInfo utility on my computer?

Following activity should be carried out regularly to get Host information of the System:

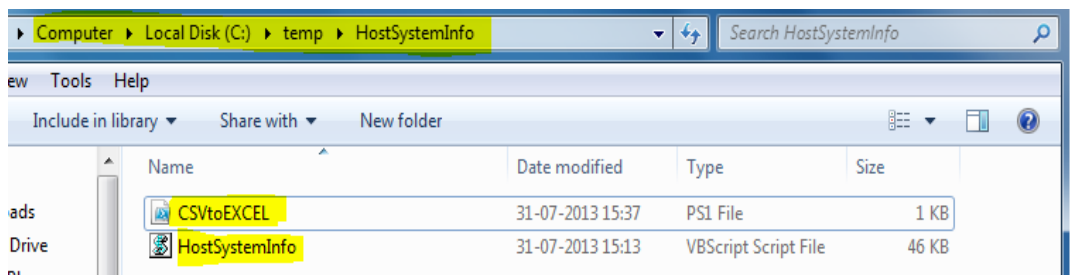
SNO	CLEANUP ACTIVITY	FREQ	SCHEDULED COMMANDS
1	HostSystemInfo	Weekly	<code>cd C:\temp\HostSystemInfo\HostSystemInfo.vbs</code>

1. Host System Information

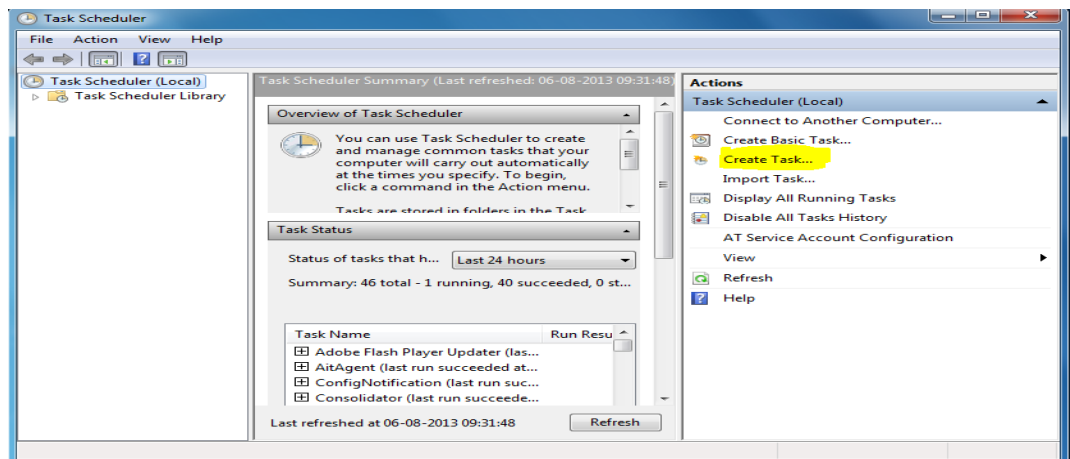
1. Create the following Directory "C:\temp\HostSystemInfo" in your machine.



2. Save both HostSystemInfo.vbs & CSVtoEXCEL.ps1 files into that Directory.



3. Go to All Programs->Accessories->System Tools->Task Scheduler.



i. Create a new task "".

Create Task

General Triggers Actions Conditions Settings

Name: **HostSystemInfo**

Location: \

Author: OAKTON\narayana.kampa

Description:

Security options

When running the task, use the following user account:

OAKTON\narayana.kampa **Change User or Group...**

☒ Run only when user is logged on

☐ Run whether user is logged on or not

☐ Do not store password. The task will only have access to local computer resources.

☐ Run with highest privileges

☐ Hidden

Configure for: Windows Vista™, Windows Server™ 2008

OK Cancel

ii. Go to Triggers Tab. Select New.

Create Task

General Triggers Actions Conditions Settings

When you create a task, you can specify the conditions that will trigger the task.

Trigger	Details	Status
---------	---------	--------

New... Edit... Delete

OK Cancel

iii. Set time and frequency.

New Trigger

Begin the task: On a schedule

Settings

☐ One time

☐ Daily

☒ **Weekly**

☐ Monthly

Start: 06-08-2013 13:00:00 ☐ Synchronize across time zones

Recur every: 1 weeks on:

☐ Sunday ☒ **Monday** ☐ Tuesday ☐ Wednesday

☐ Thursday ☐ Friday ☐ Saturday

Advanced settings

☐ Delay task for up to (random delay): 1 hour

☐ Repeat task every: 1 hour for a duration of: 1 day

☐ Stop all running tasks at end of repetition duration

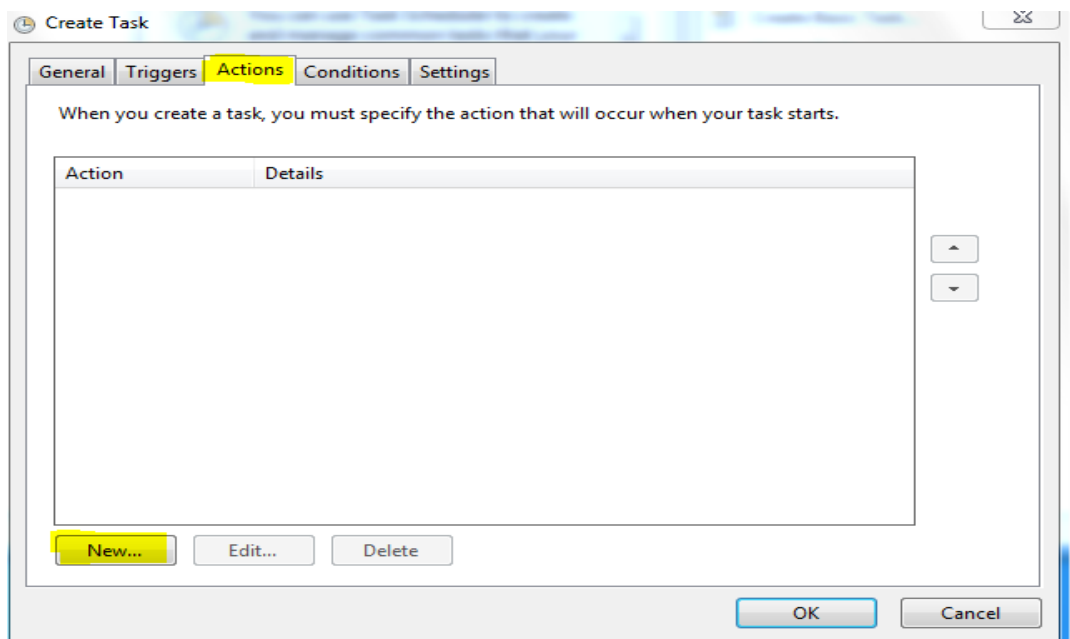
☐ Stop task if it runs longer than: 3 days

☐ Expire: 06-08-2014 13:16:27 ☐ Synchronize across time zones

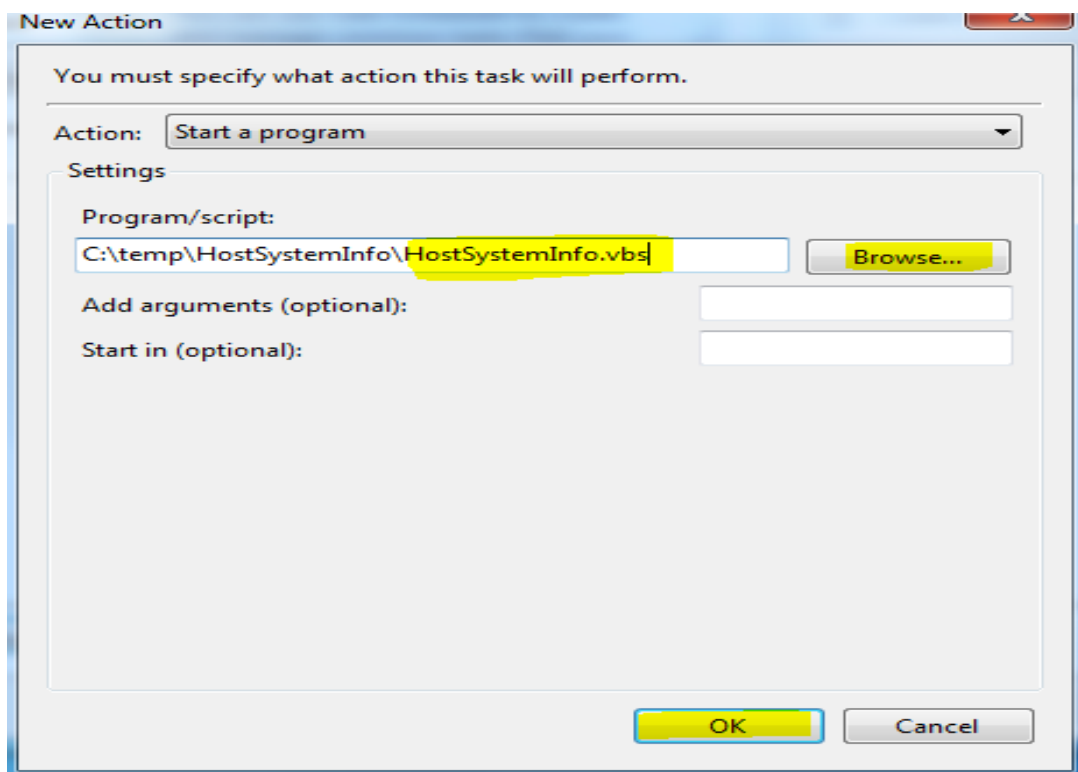
☒ Enabled

OK Cancel

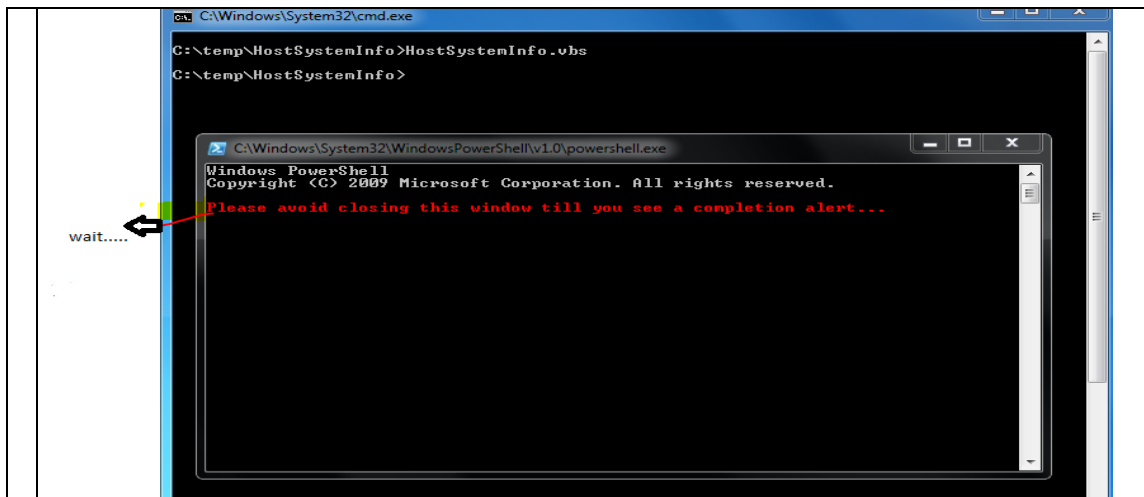
iv. Go to Action tab. Select New.



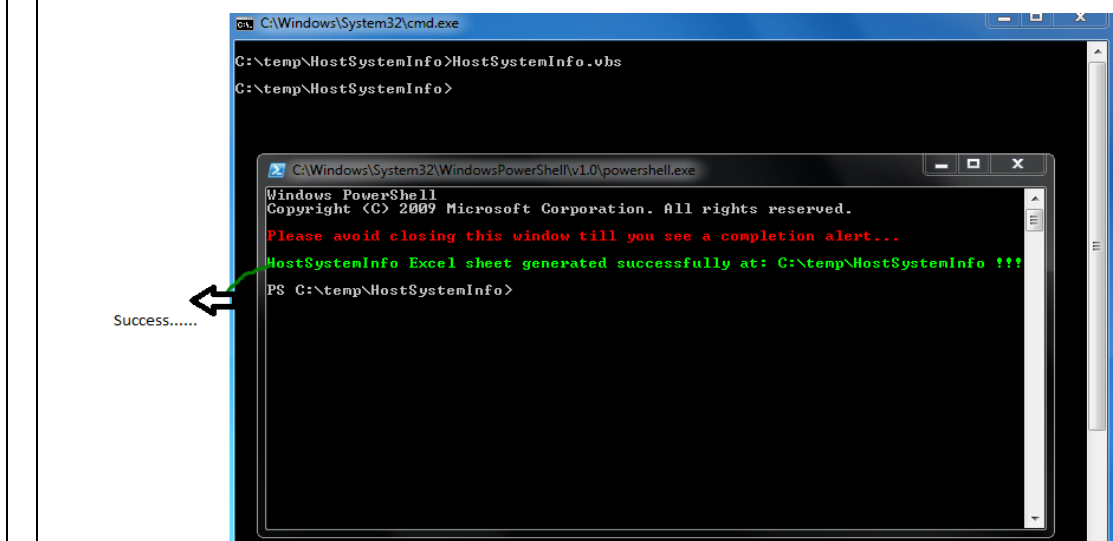
v. Provide script details.



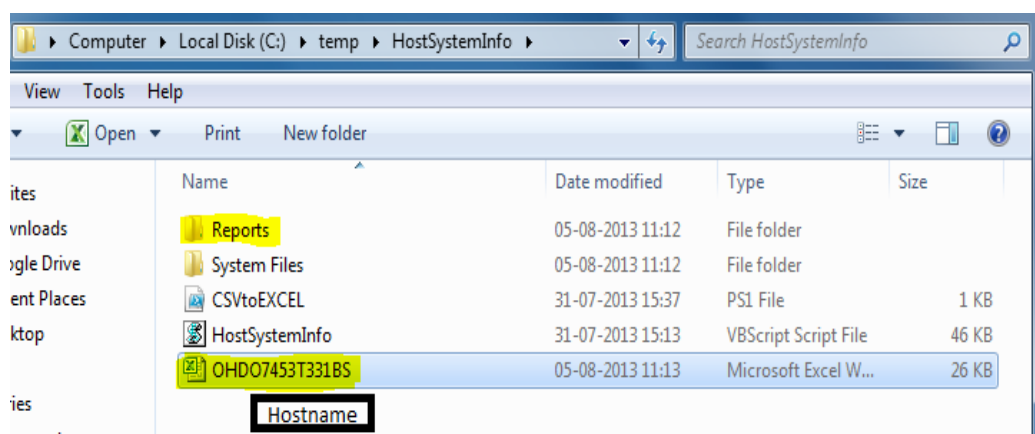
4.PowerShell Script is automatically running according to schedule



5.HostSystemInfo Excel Sheet is generated successfully using PowerShell



6. Successfully generating Output files as shown below.



7. All CSV files are located at C:\temp\HostSystemInfo\Reports\Computers

« temp ▶ HostSystemInfo ▶ Reports ▶ Computers Search Computers

ew Tools Help

Include in library Share with New folder

	Name	Date modified	Type	Size
ads	Applications	05-08-2013 11:12	Microsoft Excel Comma Separated Values File	5 KB
Drive	GroupPolicy	05-08-2013 11:12	Microsoft Excel Comma Separated Values File	1 KB
Places	Hardware	05-08-2013 11:12	Microsoft Excel Comma Separated Values File	1 KB
	Info	05-08-2013 11:12	Microsoft Excel Comma Separated Values File	1 KB
	Network	05-08-2013 11:12	Microsoft Excel Comma Separated Values File	1 KB
	Services	05-08-2013 11:12	Microsoft Excel Comma Separated Values File	25 KB
ents	Shares	05-08-2013 11:12	Microsoft Excel Comma Separated Values File	1 KB

8. HostSystemInfo Excel sheet looks likes as follows:

OHDO7453T331BS - Microsoft Excel

File Home Insert Page Layout Formulas Data Review View

Clipboard Font Alignment Number Styles Cells Editing

	A	B	C	D	E	F	G	H	I	J	K	L	M	N	O
1	Computer	Software	Version	Install Dat	Install Location										
2	OHDO745: JIRA	6.0.3			C:\Program Files\Atlassian\JIRA										
3	OHDO745: CCleaner	3.23		20120924	C:\Program Files\CCleaner										
4	OHDO745: CutePDF Writer	2.5													
5	OHDO745: Service Pa	10.1.2531.		20130212											
6	OHDO745: Microsoft	4.0.30319			C:\Windows\Microsoft.NET\Framework64\v4.0.30319\SetupCache\Client										
7	OHDO745: Microsoft	4.0.30319			C:\Windows\Microsoft.NET\Framework64\v4.0.30319\SetupCache\Extended										
8	OHDO745: Microsoft	1.0.30319			C:\Program Files\Microsoft Help Viewer\v1.0\										
9	OHDO745: Microsoft SQL Server 2008 (64-bit)														
10	OHDO745: Microsoft	10.0.30319													
11	OHDO745: Microsoft	10.0.40303			c:\Program Files\Common Files\Microsoft Shared\VSTO\10.0\										
12	OHDO745: Symantec.cloud				C:\Program Files\Symantec.cloud\										
13	OHDO745: TeraCopy	2.2 beta 3		20120810	C:\Program Files\TeraCopy\										
14	OHDO745: Microsoft	1.0.3010.0		20130412											
15	OHDO745: Web Depl	1.1.0618		20130412											
16	OHDO745: Microsoft	10.0.30319		20130412											
17	OHDO745: Microsoft	10.0.30319		20130517											
18	OHDO745: Microsoft	2.0.3010.0		20130412											
19	OHDO745: Microsoft	10.0.40215		20130528											
20	OHDO745: 7-Zip	9.22.9.22.00.0		20120201											
21	OHDO745: Internet Ii	7.0.0.0		20130802											
22	OHDO745: Java(TM)	6.0.350		20121129	C:\Program Files\Java\jre6\										
23	OHDO745: Java 7 Upc	7.0.90		20121203	C:\Program Files\Java\jre7\										
24	OHDO745: Nitro Pro	8.5.5.2		20130723	C:\Program Files (x86)\Nitro\Pro 8\										

Applications.csv GroupPolicy.csv Hardware.Csv Info.csv Network.csv Services.csv

Ready 100%