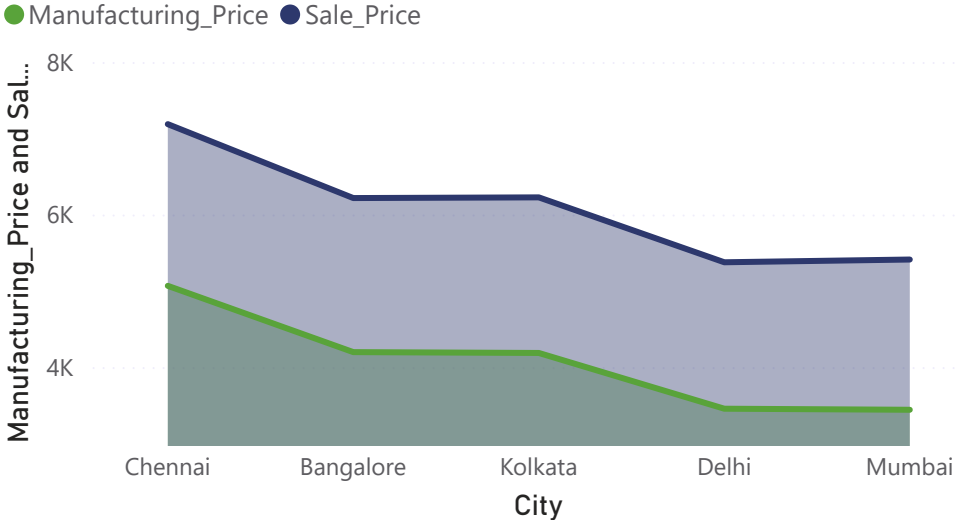


# Sales Performance Analytics and Visualization

Manufacturing\_Price and Sale\_Price by City



15.14M

Total Profit

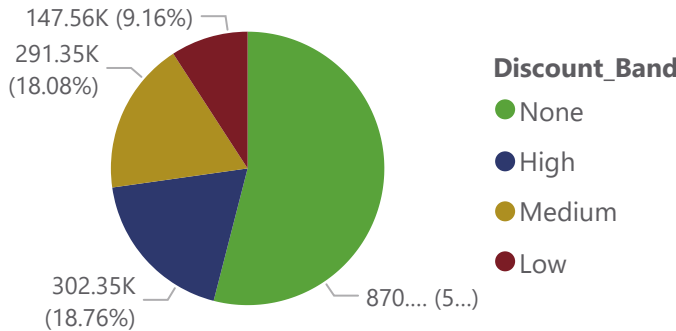
47.69M

Total Sales Amt

1.61M

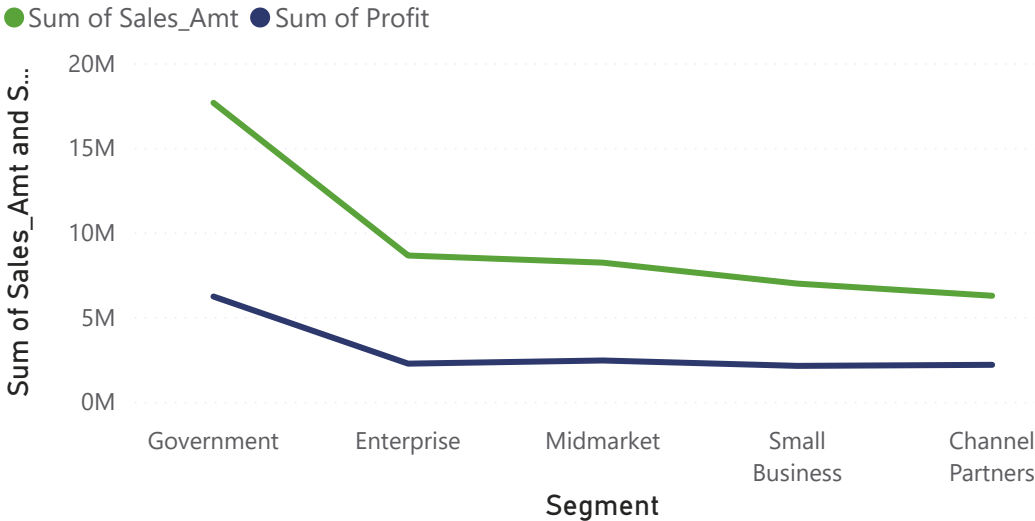
Sum of Units Sold

Sum of Units\_Sold by Discount\_Band

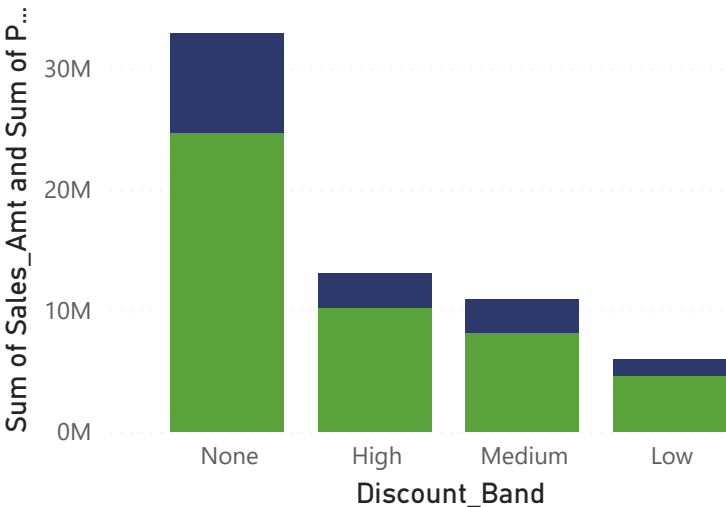


Product	Manufacturing price	Sale_Price
A4 Sheet	7320	7930
Cello Tape	774	2064
Cover File	1220	1830
Eraser	255	1105
Folder	530	1060
Long Note Book	4640	5800
Note Book	2220	2960
Pen	645	1935
Total	20340	30410

Sales\_Amt & Profit vs Segment



Sum of Sales\_Amt and Sum of Profit by Discount\_Band



Sum of Sales\_Amt and Sum of Profit by Discount\_Band

24.67M ✓  
Goal: 8.20M (+200.86%)