

D

C

B

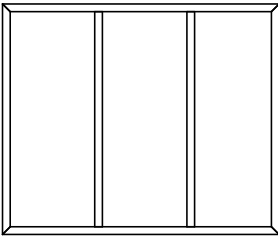
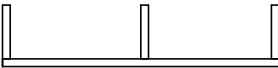
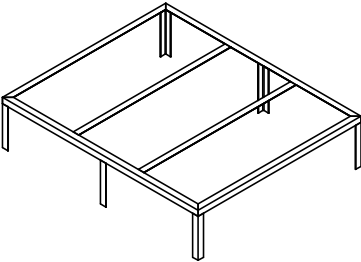
A

D

C

B

A



| ITEM NO. | QTY. | DESCRIPTION | LENGTH |
|----------|------|-----------------------|--------|
| 1 | 2 | L 2.00 X 2.00 X 0.125 | 60 |
| 2 | 2 | L 2.00 X 2.00 X 0.125 | 72 |
| 3 | 2 | L 2.00 X 2.00 X 0.125 | 59.75 |
| 4 | 4 | L 2.00 X 2.00 X 0.125 | 15.74 |
| 5 | 1 | L 2.00 X 2.00 X 0.125 | 15.88 |
| 6 | 1 | L 2.00 X 2.00 X 0.125 | 15.88 |

UNLESS OTHERWISE SPECIFIED:
DIMENSIONS ARE IN MILLIMETERS
SURFACE FINISH:
TOLERANCES:
LINEAR:
ANGULAR:

FINISH:

DEBURR AND
BREAK SHARP
EDGES

DO NOT SCALE DRAWING

REVISION

| | NAME | SIGNATURE | DATE | | | |
|--------|------|-----------|------|--|--|--|
| DRAWN | | | | | | |
| CHK'D | | | | | | |
| APPV'D | | | | | | |
| MFG | | | | | | |
| Q.A | | | | | | |
| | | | | | | |
| | | | | | | |
| | | | | | | |

TITLE:

MATERIAL:

DWG NO.

cot

A4

WEIGHT:

SCALE:1:50

SHEET 1 OF 1