

MENTAL HEALTH ANALYSIS IN MORTALITY

GENDER

FEMALE



YEAR

All



Population Group

All



AGE



ZONE



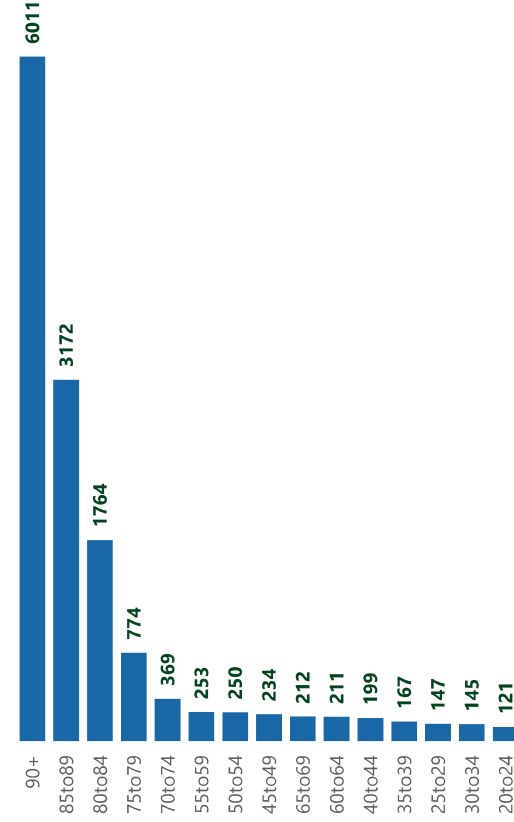
YOY



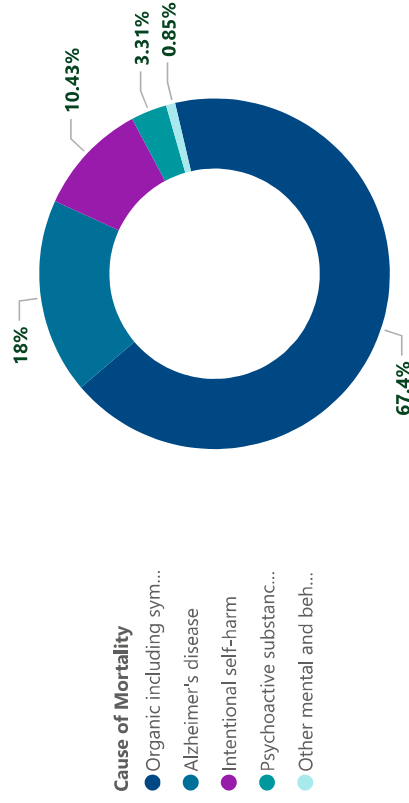
MAP



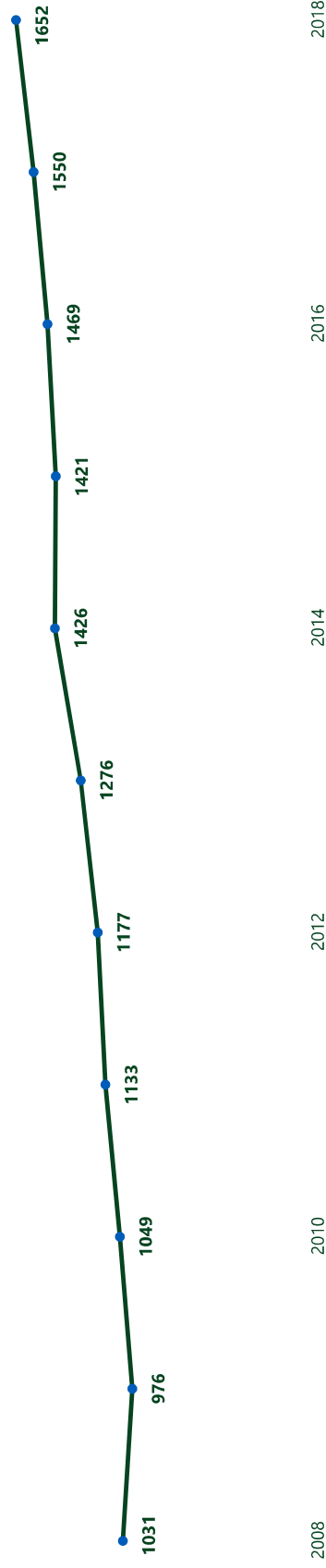
Total Mortality Count by Age Group



Proportions of Mortality by Cause



Total Mortality Count by Year





GENDER

FEMALE



YEAR

All



ZONE

All



AGE



ZONE



YOY

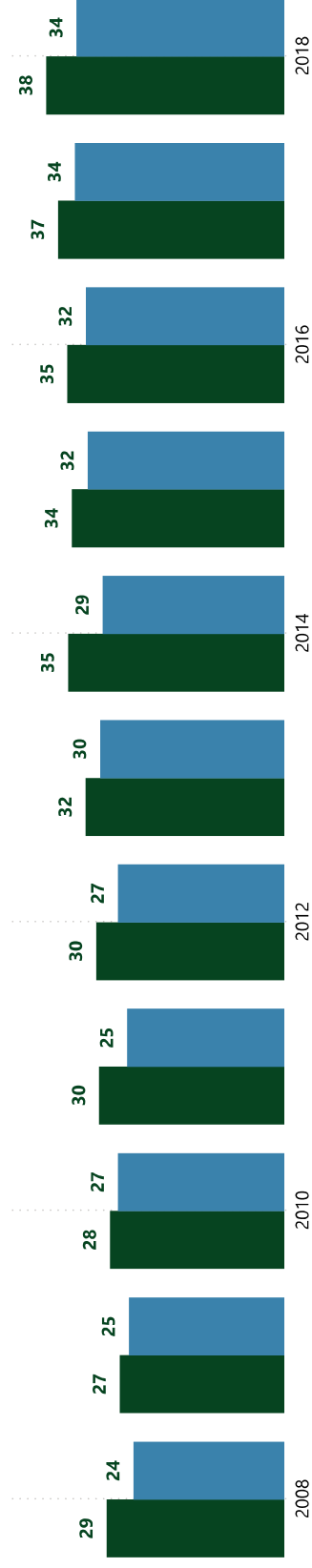


MAP

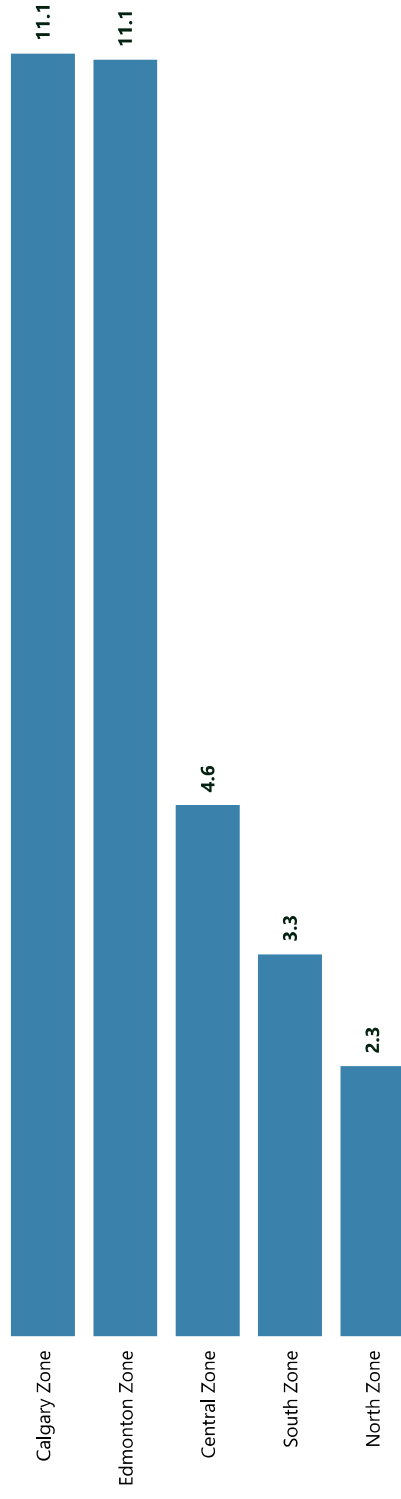


Yearly Mortality Rate per 100k by Gender

Gender ● FEMALE ● MALE



Mortality rate per 100k by Geography





MENTAL HEALTH ANALYSIS IN MORTALITY

GENDER

FEMALE



CAUSE OF MORTALITY

All



ZONE

All



AGE



ZONE



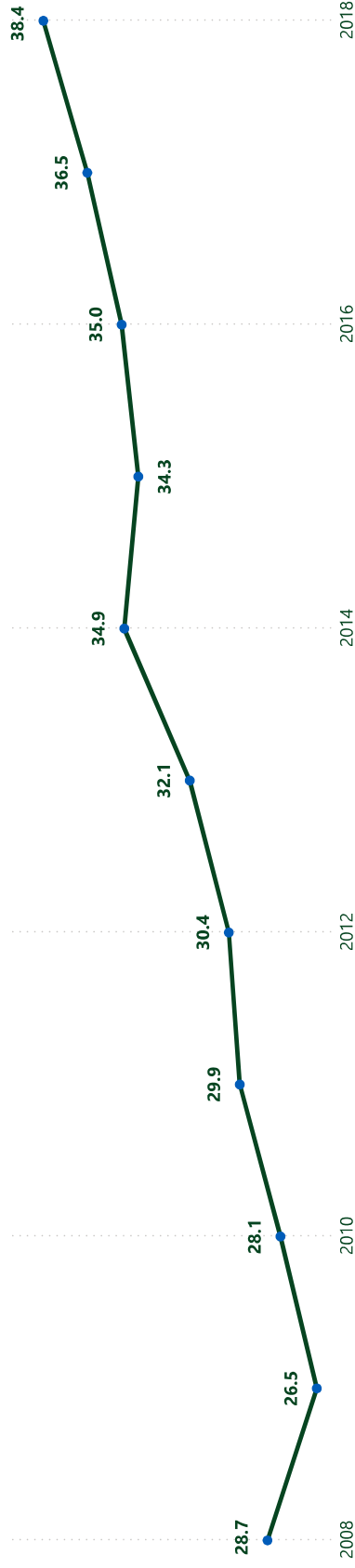
YOY



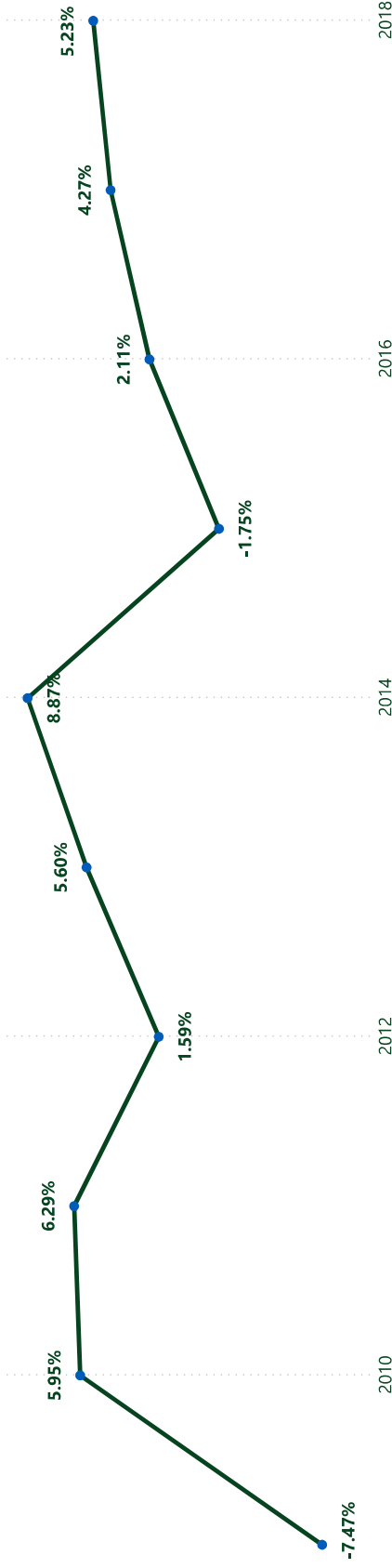
MAP



Yearly Mortality Rate per 100K



Year-over-Year Mortality Trend





MENTAL HEALTH ANALYSIS IN MORTALITY

GENDER

FEMALE



CAUSE OF MORTALITY

All



YEAR

All



AGE



ZONE



YOY



MAP



Mortality Causes	Gender	Total Mortality
Alzheimer's disease	FEMALE	2549
Intentional self-harm	FEMALE	1475
Organic including symptomatic mental disorders	FEMALE	9544
Other mental and behavioral disorders	FEMALE	121
Psychoactive substance use	FEMALE	467
Alzheimer's disease	MALE	1237
Intentional self-harm	MALE	4452
Organic including symptomatic mental disorders	MALE	5608
Other mental and behavioral disorders	MALE	73
Psychoactive substance use	MALE	1343
Total		26869

Year ▲	Mortality Rate YoY%	Mortality Rate	Total Population	Total Deaths
2008		0.00053008	3,595,674.99	1906
2009	-2.67%	0.00051592	3,678,844.04	1898
2010	6.52%	0.00054958	3,731,949.79	2051
2011	0.51%	0.00055240	3,788,905.38	2093
2012	3.49%	0.00057170	3,874,382.79	2215
2013	8.05%	0.00061770	3,980,864.86	2459
2014	3.95%	0.00064210	4,083,504.67	2622
2015	2.78%	0.00065993	4,144,366.50	2735
2016	1.59%	0.00067041	4,195,916.63	2813
2017	4.86%	0.00070297	4,243,422.18	2983
2018	2.34%	0.00071944	4,300,582.28	3094
Total	1.87%	0.00061600	43,618,414.10	26869