


Data Center Secure Control Module (DC-SCM) Breakout Board



Sheet: Pinheads
File: pinheads.sch

Sheet: Edge Connectors
File: edge.sch

Sheet: USB & POWER
File: usb.sch



Logotypes

Logo N2 oshw_logo
Logo N1 antmicro_logo

Mechanical



Antmicro Ltd
www.antmicro.com

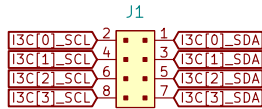
Sheet: /
File: bmc-breakout-board.sch

Title: Datacenter Secure Control Module Breakout Board

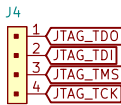
Size: A3	Date: 2021-12-16	Rev: 1.0.3
KiCad E.D.A. eeschema 5.1.9+dfsg1-1		Id: 1/4

Pinheaders

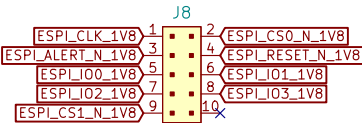
I3C



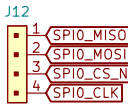
JTAG



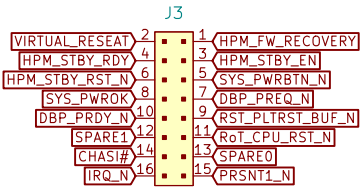
ESPI



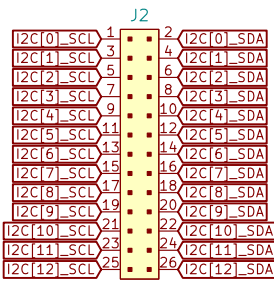
SPI



AUX



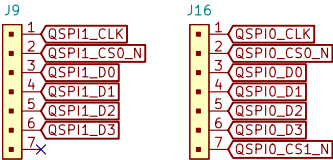
I2C



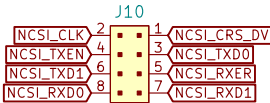
UART



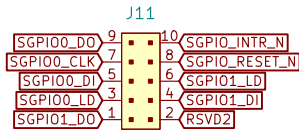
QSPI



NCSI



SGPIO



Antmicro Ltd
www.antmicro.com

Sheet: /Pinheads/
File: pinheads.sch

Title: **Datcenter Secure Control Module Breakout Board**

Size: A3 Date: 2021-12-16

Rev: **1.0.3**

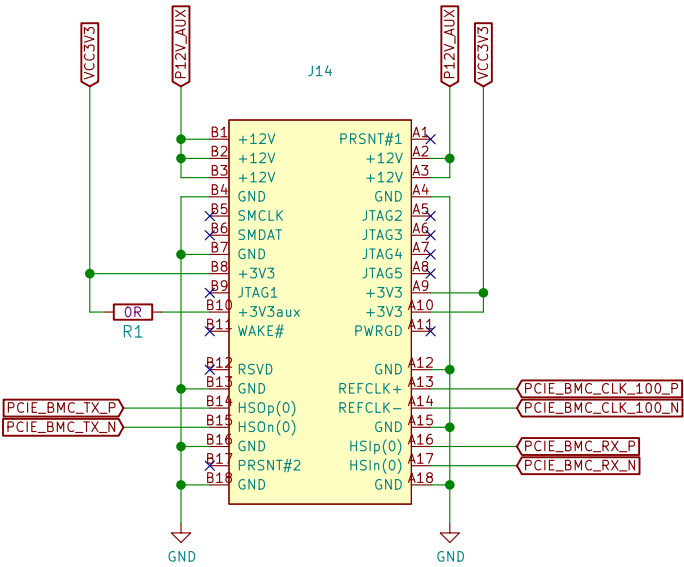
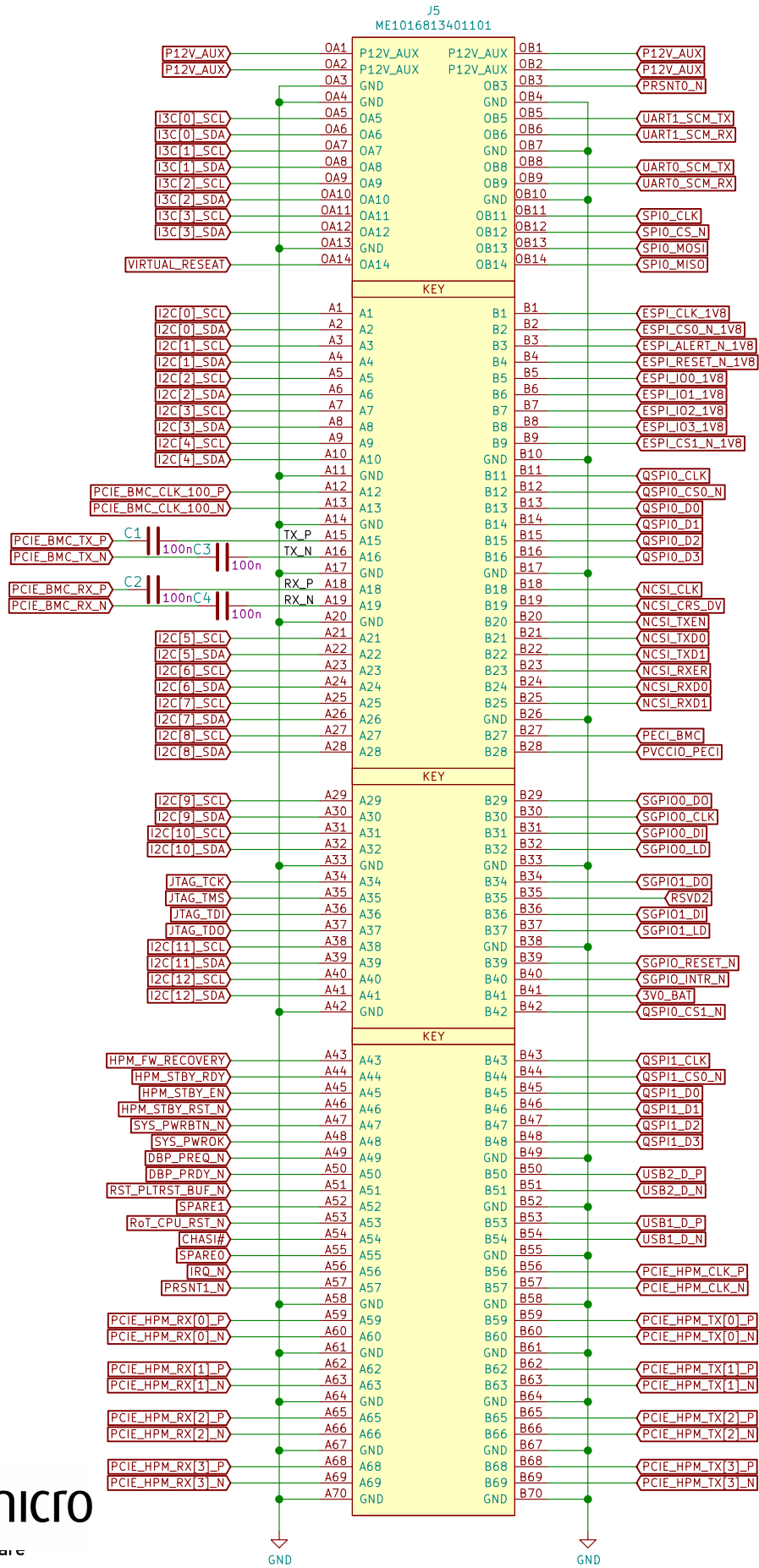
KiCad E.D.A. eeschema 5.1.9+dfsg1-1

Id: 2/4

Pinheaders

DC-SCM

PCIe x1



Antmicro Ltd
www.antmicro.com

Sheet: /Edge Connectors/
File: edge.sch

Title: Datacenter Secure Control Module Breakout Board

Size: A3 Date: 2021-12-16

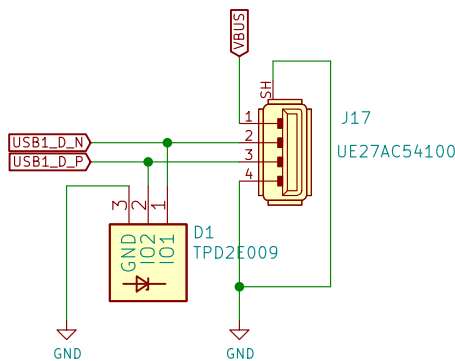
Rev: 1.0.3

KiCad E.D.A. eeschema 5.1.9+dfsg1-1

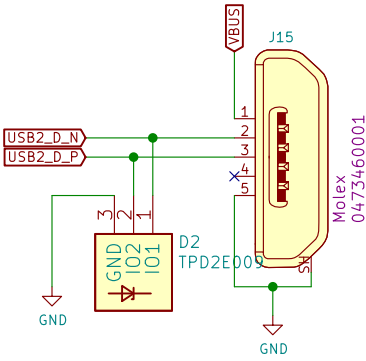
Id: 3/4

USB & POWER

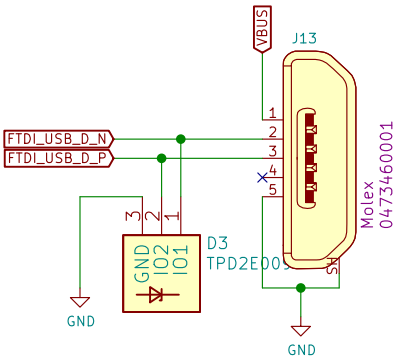
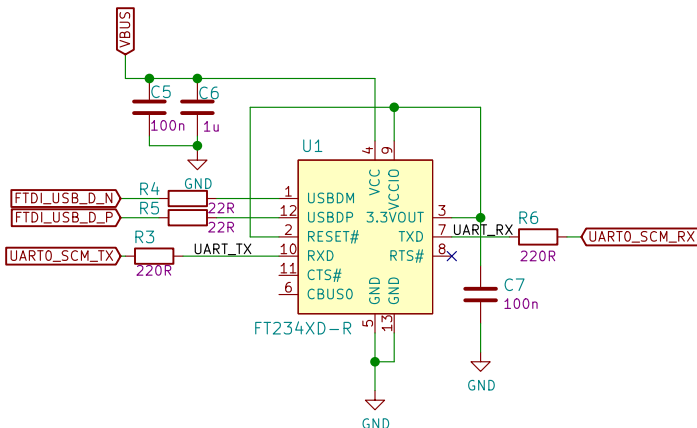
Host USB



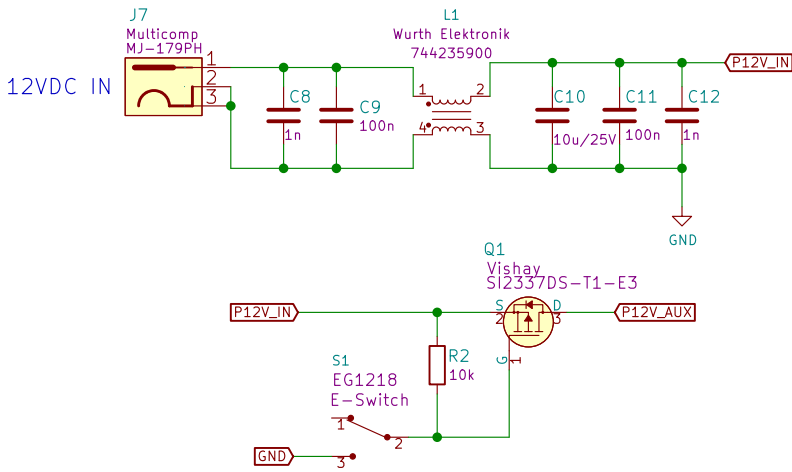
Client USB



Debug Console USB



POWER



Antmicro Ltd www.antmicro.com		
Sheet: /USB & POWER/ File: usb.sch		
Title: Datacenter Secure Control Module Breakout Board		
Size: A3	Date: 2021-12-16	Rev: 1.0.3
KiCad E.D.A. eeschema 5.1.9+dfsg1-1		Id: 4/4