



Sales Report

Selecione a data

01/09/2013



118,73 Mi

Total de Vendas

1 Mi

Unidades Vendidas

9,21 Mi

Soma de Discounts

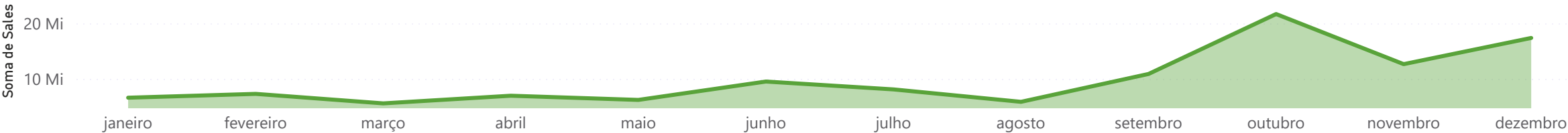
9,21 Mi

Soma de Discounts

101,83 Mi

Soma de COGS

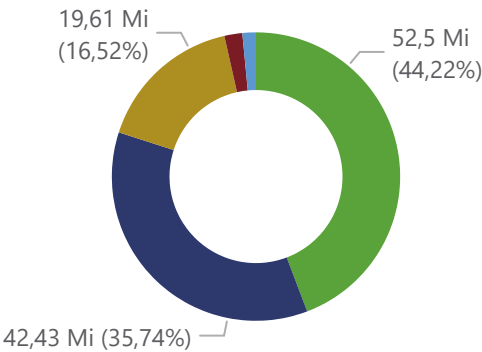
Soma de Sales por Mês



Sales x Segmento - pie

Bar Chart

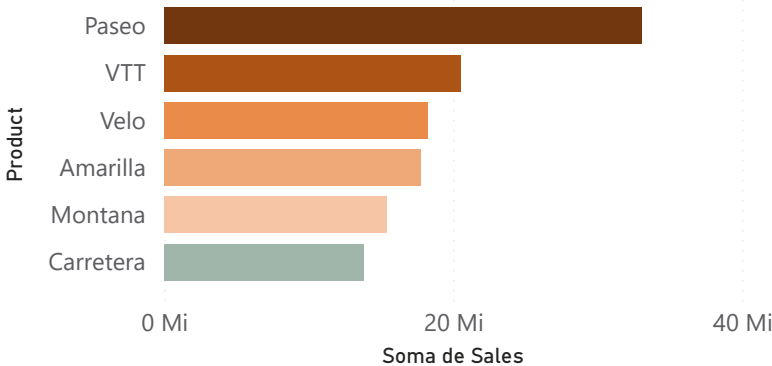
Pie Chart



Segment

- GOVERNMENT
- SMALL BUSIN...
- ENTERPRISE
- MIDMARKET
- CHANNEL PA...


Sales x Produto



Sales x Country

Tremap

Map Chart





Sales Report de Lucro Detalhes

2013

2014

