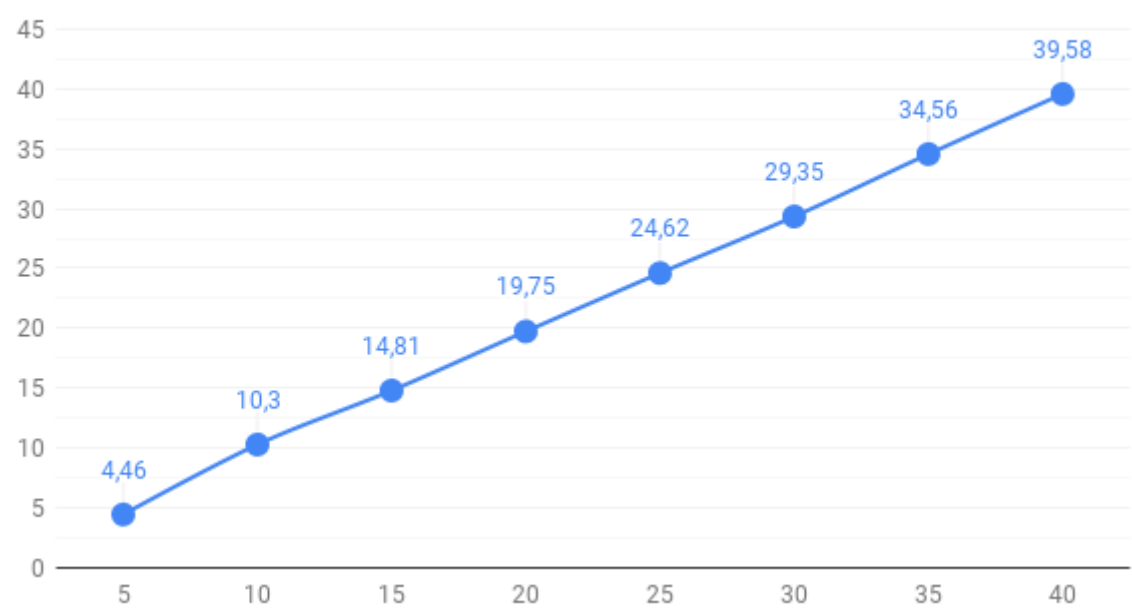


Legno

cm	Min	Max	Avg	Err
5	4.42	4.48	4.46	0.67
10	10.28	10.32	10.3	0.19
15	14.78	14.85	14.81	0.24
20	19.72	19.77	19.75	0.13
25	24.59	24.64	24.62	0.1
30	29.17	29.57	29.35	0.68
35	34.52	34.58	34.56	0.09
40	39.53	39.93	39.58	0.51

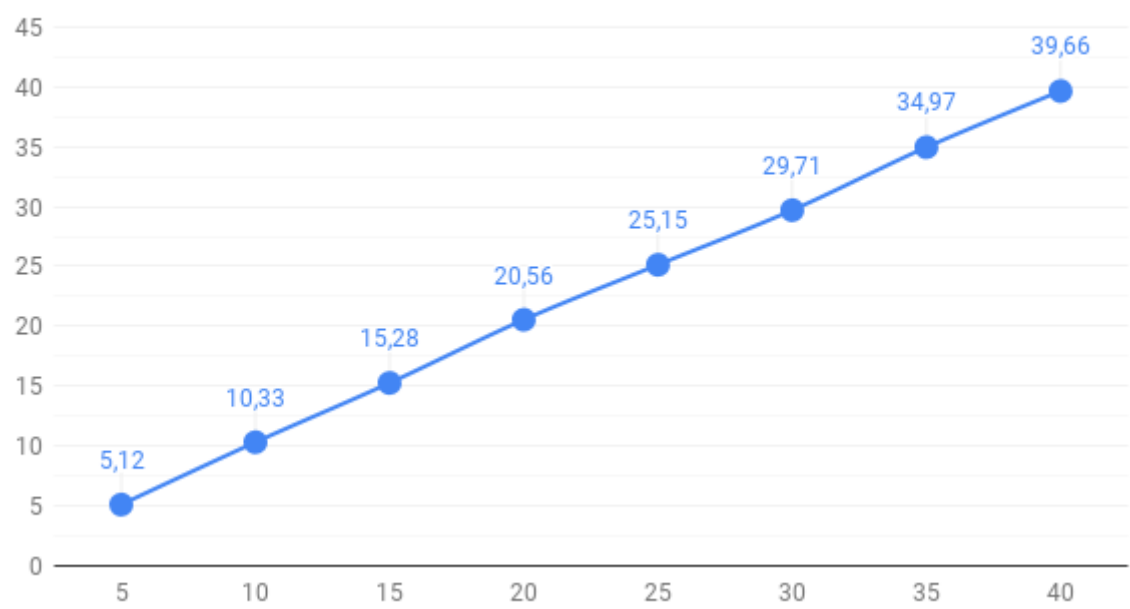
Valore Medio - Legno



Vetro

cm	Min	Max	Avg	Err
5	5.11	5.14	5.12	0.29
10	10.29	10.37	10.33	0.39
15	15.25	15.3	15.28	0.16
20	20.53	20.58	20.56	0.12
25	25.11	25.5	25.15	0.78
30	29.67	30.03	29.71	0.61
35	34.78	35.23	34.97	0.64
40	39.58	39.98	39.66	0.5

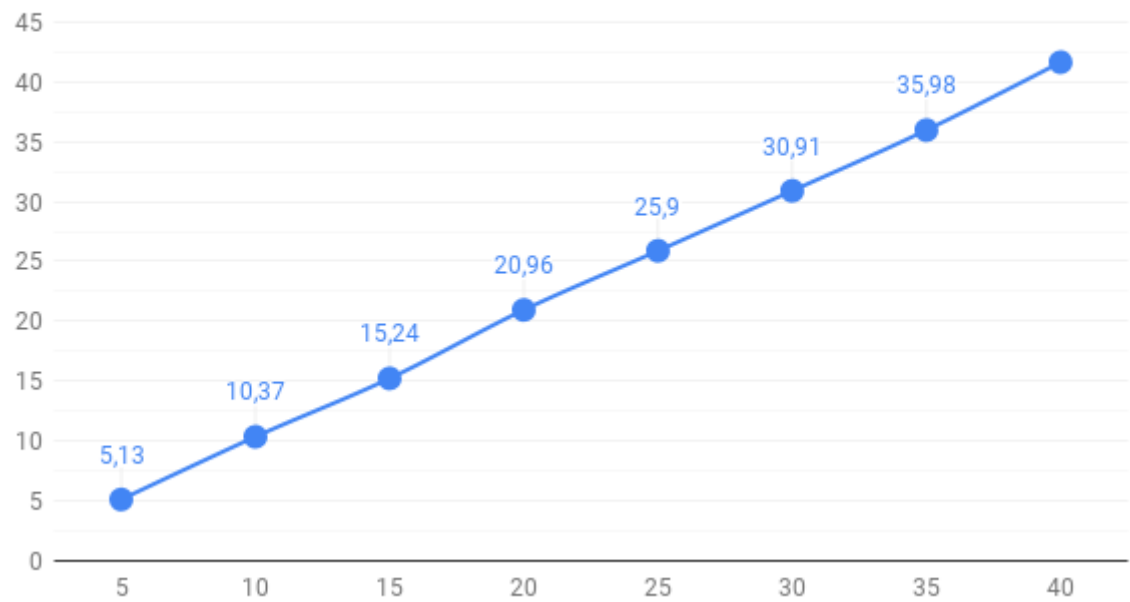
Valore Medio - Vetro



Plastica

cm	Min	Max	Avg	Err
5	5.11	5.15	5.13	0.39
10	10.36	10.39	10.37	0.14
15	15.21	15.28	15.24	0.23
20	20.92	20.99	20.96	0.17
25	25.74	25.95	25.9	0.41
30	30.79	31.28	30.91	0.79
35	35.89	36.32	35.98	0.6
40	41.23	42.05	41.65	0.98

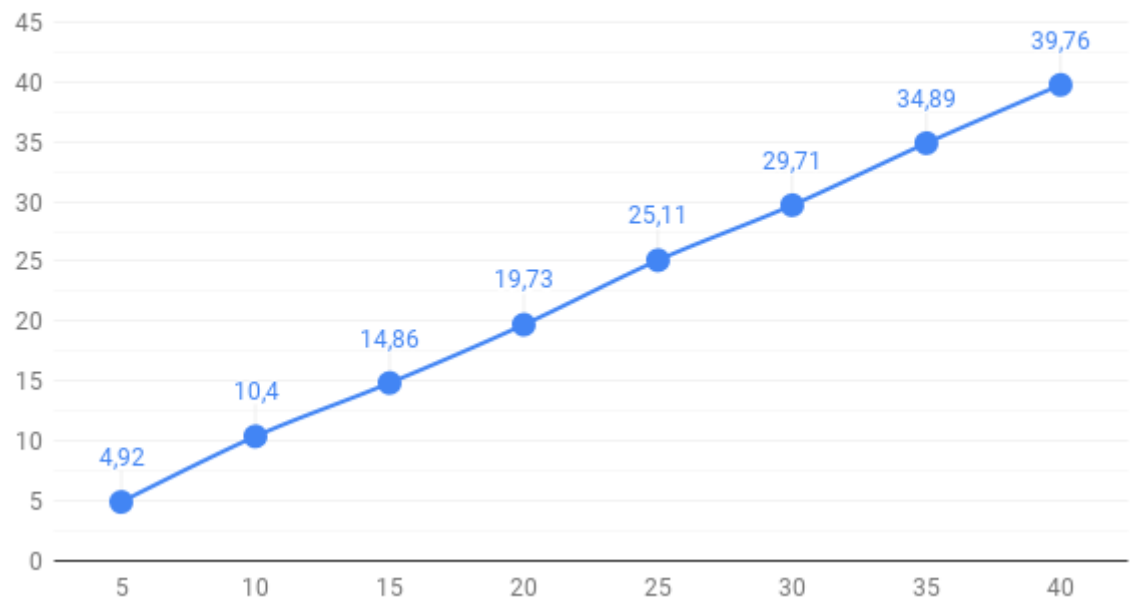
Valore Medio - Plastica



Ferro

cm	Min	Max	Avg	Err
5	4.9	4.94	4.92	0.41
10	10.37	10.43	10.4	0.29
15	14.83	14.89	14.86	0.2
20	19.7	19.76	19.73	0.15
25	25.09	25.14	25.11	0.1
30	29.63	30.06	29.71	0.72
35	34.59	35.0	34.89	0.59
40	39.57	39.99	39.76	0.53

Valore Medio - Ferro



Carta

cm	Min	Max	Avg	Err
5	4.44	4.48	4.46	0.45
10	10.57	10.63	10.59	0.28
15	15.11	15.16	15.14	0.17
20	19.98	20.08	20.05	0.25
25	24.53	24.59	24.56	0.12
30	29.39	29.8	29.5	0.69
35	34.42	34.51	34.46	0.13
40	39.05	39.12	39.08	0.09

Valore Medio - Carta

