

Credit Card Transactions Report

revenue

55M

TRNSAMT

45M

INTEREST

7.84M

TRNSCOUN

T
656K

card_category	Sum of Revenue	Sum of total_trans_amt	Sum of interest_earned
Blue	46139398	36957875	64,95,887.74
Silver	5586332	4586746	8,12,081.28
Gold	2454072	2024078	3,73,784.16
Platinum	1135608	953314	1,61,629.05
Total	55315410	44522013	78,43,382.23

Silver

Blue

Gold

Platinum

week_start_date

All

Q4

Q3

Q2

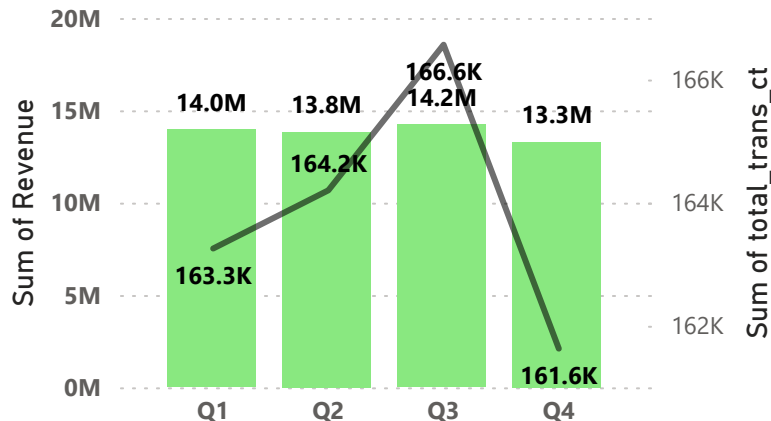
Q1

F

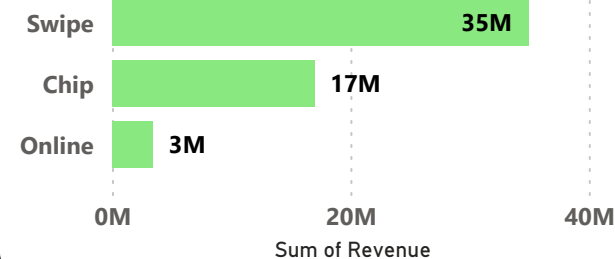
M

QUARTERLY REVENUE AND TRANSACTION

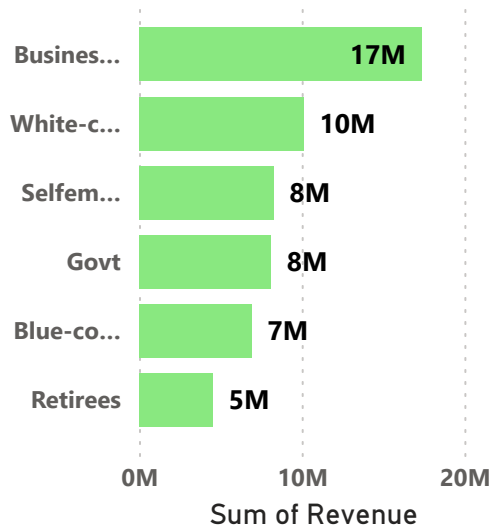
Sum of Revenue Sum of total_trans_ct



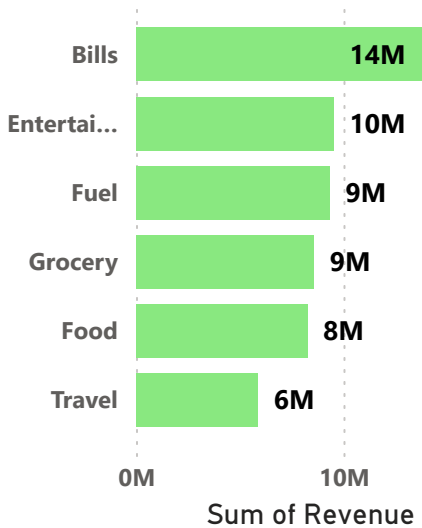
CRARD Revenue by exp_type



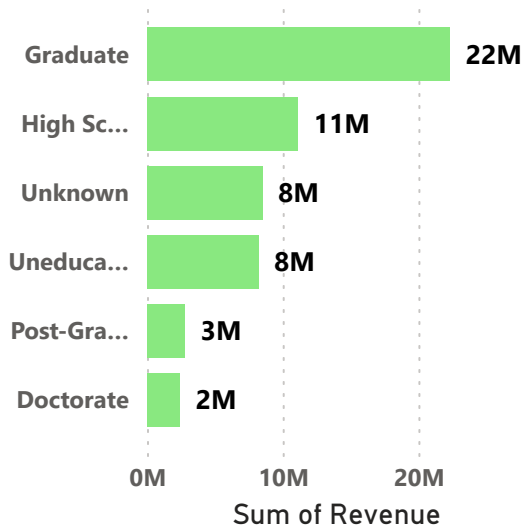
JOB Revenue by exp_type



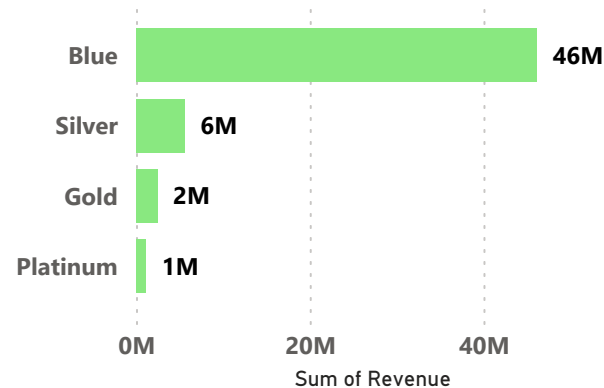
Revenue by exp_type



ED Revenue by exp_type



CRARD Revenue by exp_type



Credit Card customer Report

Silver

Blue

Gold

Platinum

week_start_date

All

REVENUE

55M

INCOME

576M

INTEREST

7.84M

CSS

32.24K

M

30M

F

25M

Q4

Q3

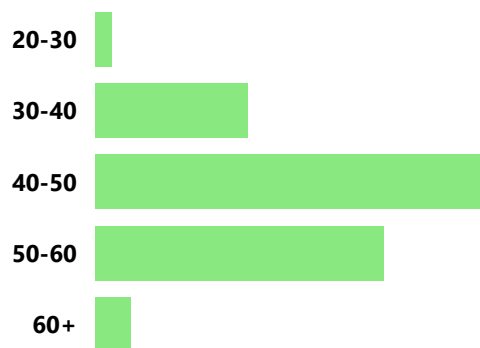
Q2

Q1

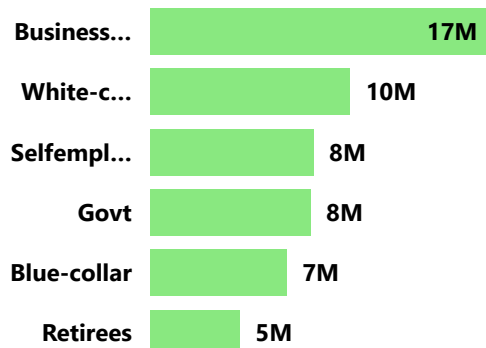
F

M

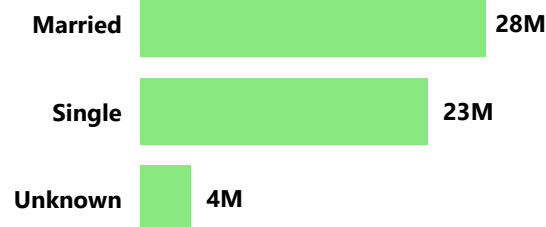
REVENUE BY AGE



REVENUE BY JOB

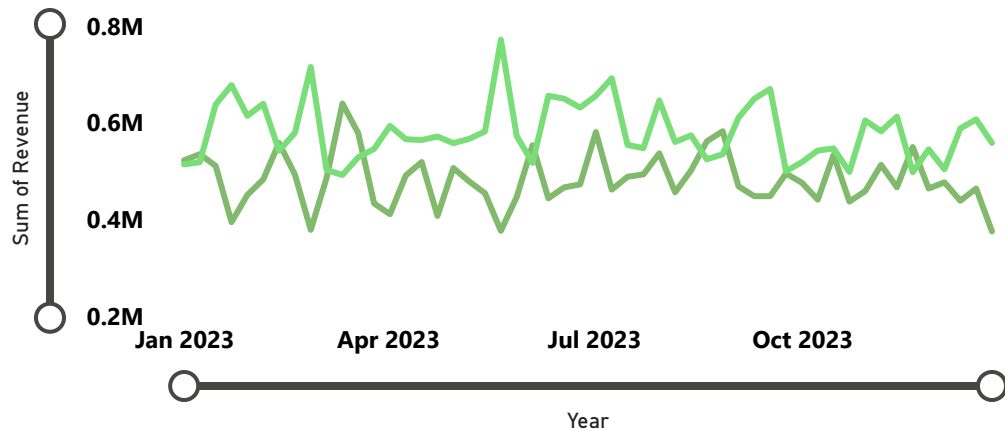


REVENUE BY MARITAL STATUS

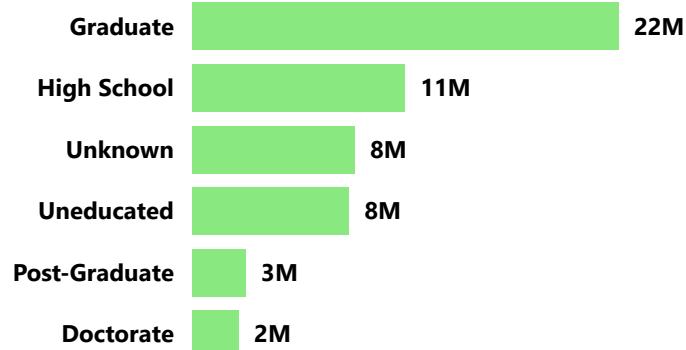


customer_job	Sum of income	Sum of Revenue
Blue-collar	72262158	6904279
Businessman	186959919	17387832
Govt	88773989	8111701
Retirees	48675030	4535184
Selfemployed	75313288	8261758
White-collar	103930055	10114656
Total	575914439	55315410

REVENUE BY MONTH



REVENUE BY EDUCATION



REVENUE BY STATE

