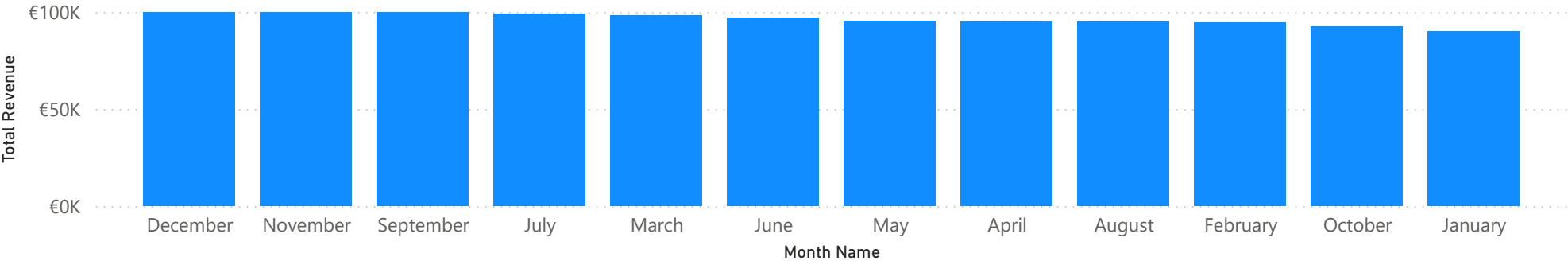




Total Revenue by Month Name



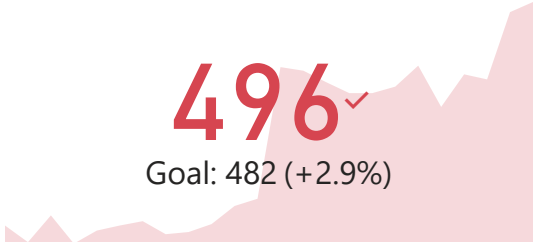
Current Month Transactions



Current Month Profit




Current Month Returns

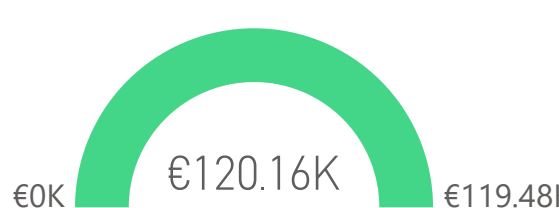


- ☐ Canada
- ☐ Mexico
- ☐ USA

Total Transactions by store_country



Total Revenue and Revenue Target



Top 30 Products Total Transactions Total Profit Profit Margin Return Rate

BBB Best	5254	€19,374.93	62.10%	0.90%
Best Choice	6000	€25,901.32	60.60%	0.84%
Better	4073	€13,192.66	61.14%	1.04%
Big Time	5797	€23,710.27	60.26%	0.97%
Bravo	3689	€16,321.52	59.01%	0.85%
Carlson	3724	€15,266.33	61.09%	1.08%
Carrington	5622	€21,467.59	59.52%	0.89%
CDR	4574	€18,007.91	59.03%	1.00%
Cormorant	5382	€22,502.22	61.52%	0.90%
Denny	5223	€23,049.58	58.07%	0.91%
Ebony	7685	€29,749.45	59.82%	0.95%
Fast	6188	€24,746.78	61.05%	1.09%
Fort West	6175	€23,951.11	59.79%	0.92%
Golden	5218	€19,403.25	58.71%	0.91%
Hermanos	8071	€33,167.27	58.54%	1.11%
High Quality	5323	€24,007.67	60.00%	1.03%
High Top	7153	€28,502.83	60.39%	1.01%
Horatio	6121	€25,589.28	58.44%	1.25%
Imagine	5225	€21,741.7	61.51%	0.98%
Just Right	3906	€14,248.77	59.54%	0.87%
Landslide	4951	€15,986.58	58.63%	0.97%
Nationeel	6499	€27,446.16	60.47%	1.11%
PigTail	5180	€17,338.44	60.68%	0.96%
Plato	4912	€18,502.64	63.55%	1.04%