

Credit Card Customer Report

Q4

Q3

Q2

Q1

week_start_date

All

Revenue

57M

Income

588M

Total Interest

8M

CSS

3.2

M

31M

F

26M

Gold

Silver

Blue

Platinum

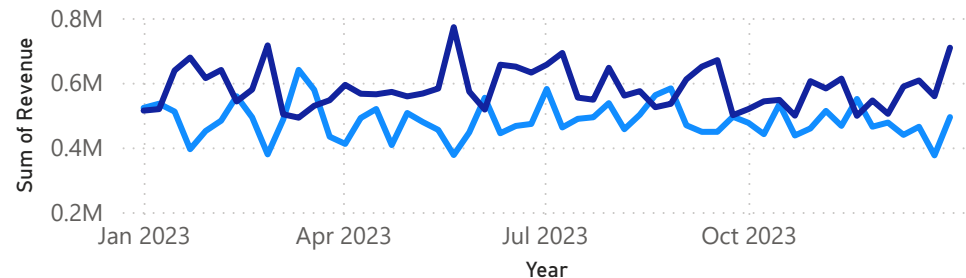
Swipe

Online

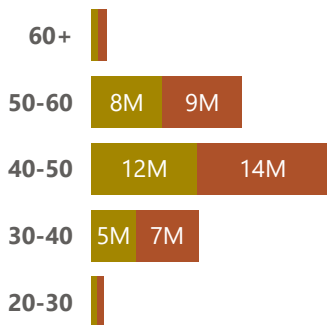
Chip

Revenue by Week

gender ● F ● M

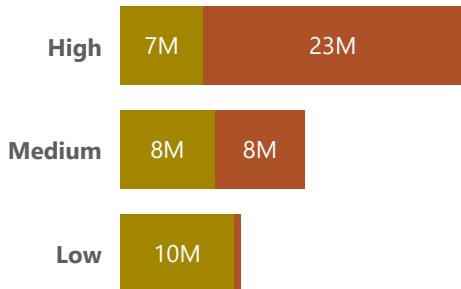


Revenue by Age Group

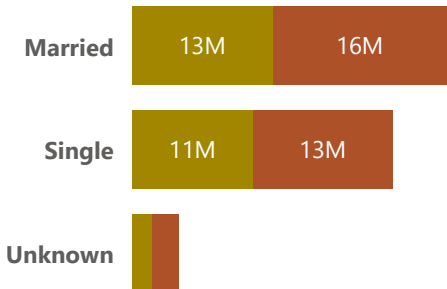


customer_job	Sum of Revenue	Sum of interest_earned	Sum of income
Blue-collar	7040606	9,67,751.42	73516911
Businessman	17697472	25,84,604.01	190350431
Govt	8335534	11,82,230.84	90834727
Retirees	4617448	6,41,692.22	49619308
Selfemployed	8542826	11,41,510.40	77659931
Total	56517011	79,82,479.81	587599783

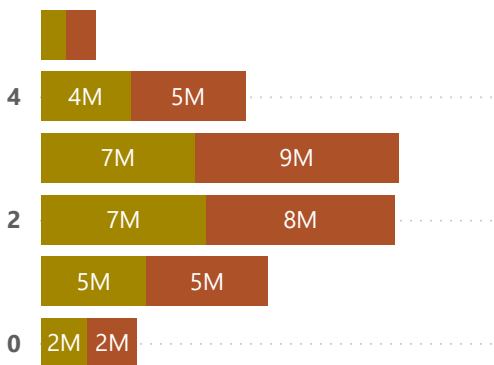
Revenue by Income Group



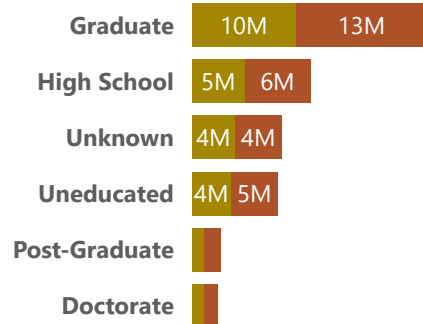
Revenue by Marital Status



Revenue by Dependent



Revenue by Education



Top 5 States

