

Credit Card Transaction Report

Transactions

656K

Total Revenue

54.34M

Interest

7.84M

Amount

45M

Age Group

☐ 20-30

☐ 30-40

☐ 40-50

☐ 50-60

☐ 60+

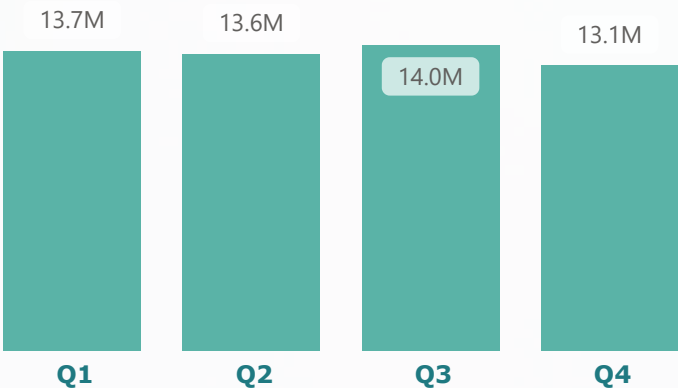
Week

All

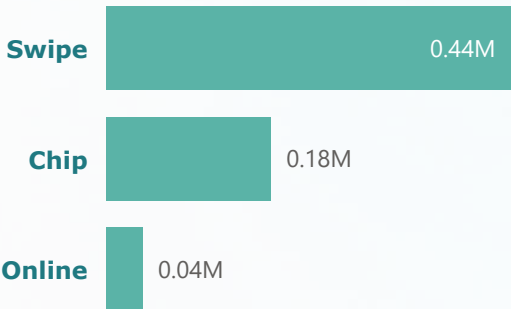
F

M

Revenue by Quarter



Transaction by Use



Q2

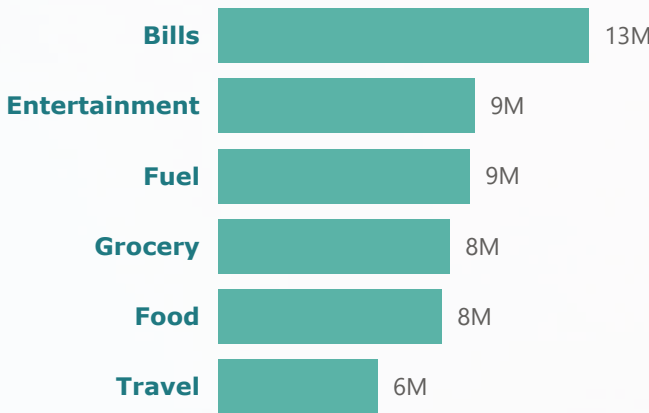
Q3

Q1

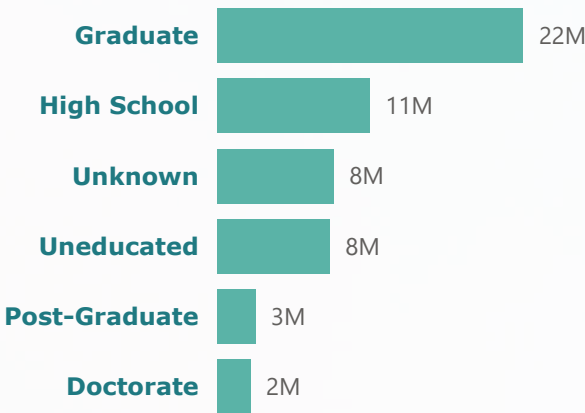
Q4

card_category	Sum of Revenue	Total Acquisition Cost	Total_Transaction Amount
Blue	4,52,51,424.74	887973	36957875
Silver	55,25,481.28	60851	4586746
Gold	24,36,530.16	17542	2024078
Platinum	11,29,038.05	6570	953314
Total	5,43,42,474.23	972936	44522013

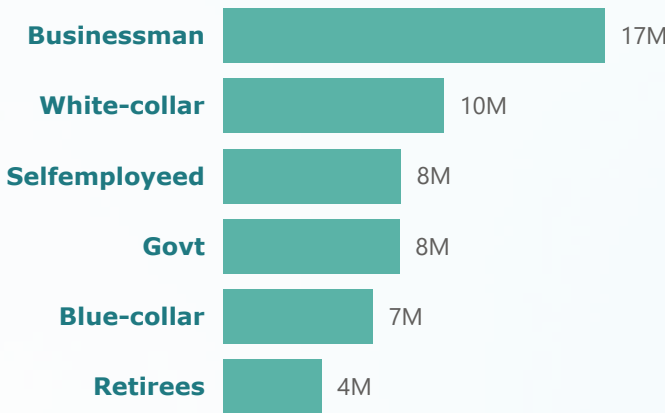
Revenue by Expenditure



Revenue by Customer Education



Revenue by Customer Job



Revenue by Card

