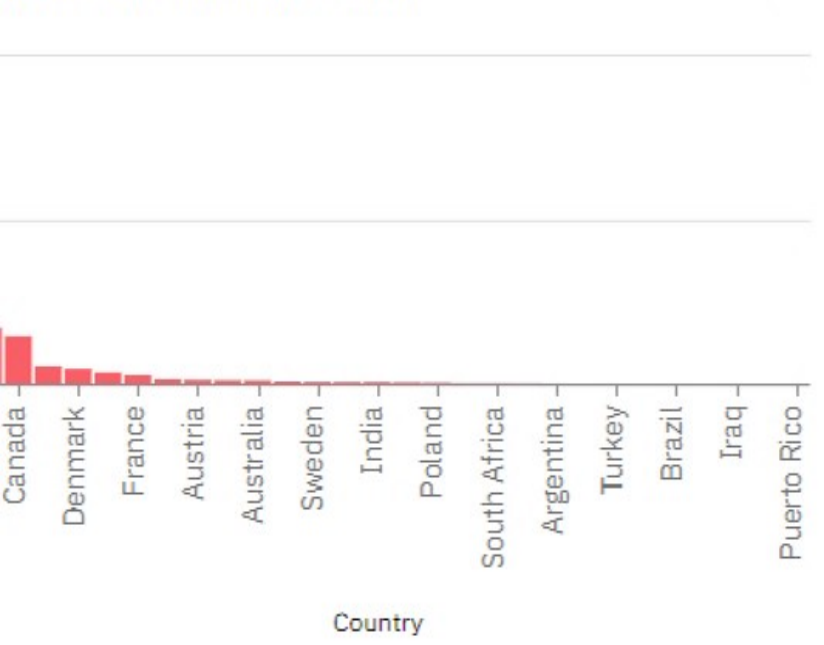


Drag and drop data here to filter all tabs.

This tab

Drag and drop data here to filter this t

Number of Records by Country



Total impressions

1.73B

Total impressions

Countries

29
Country

Spend

\$46.5

Spend

Records by Age Group

Drag and drop data here to filter all tabs.

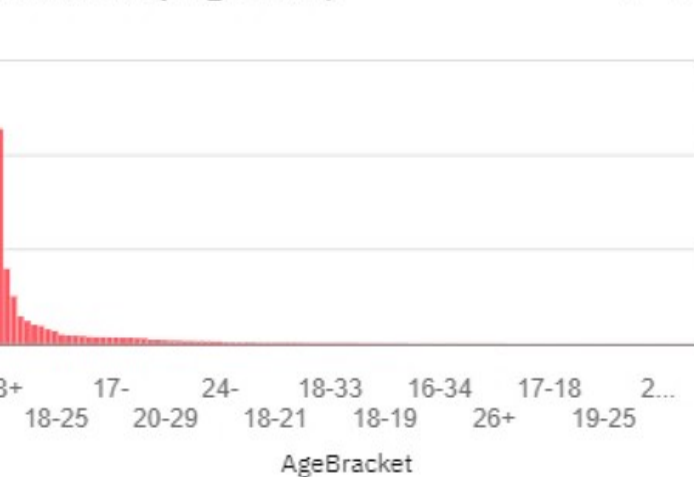
This tab

Drag and drop data here to filter this t

Country


\$46.7
Spend

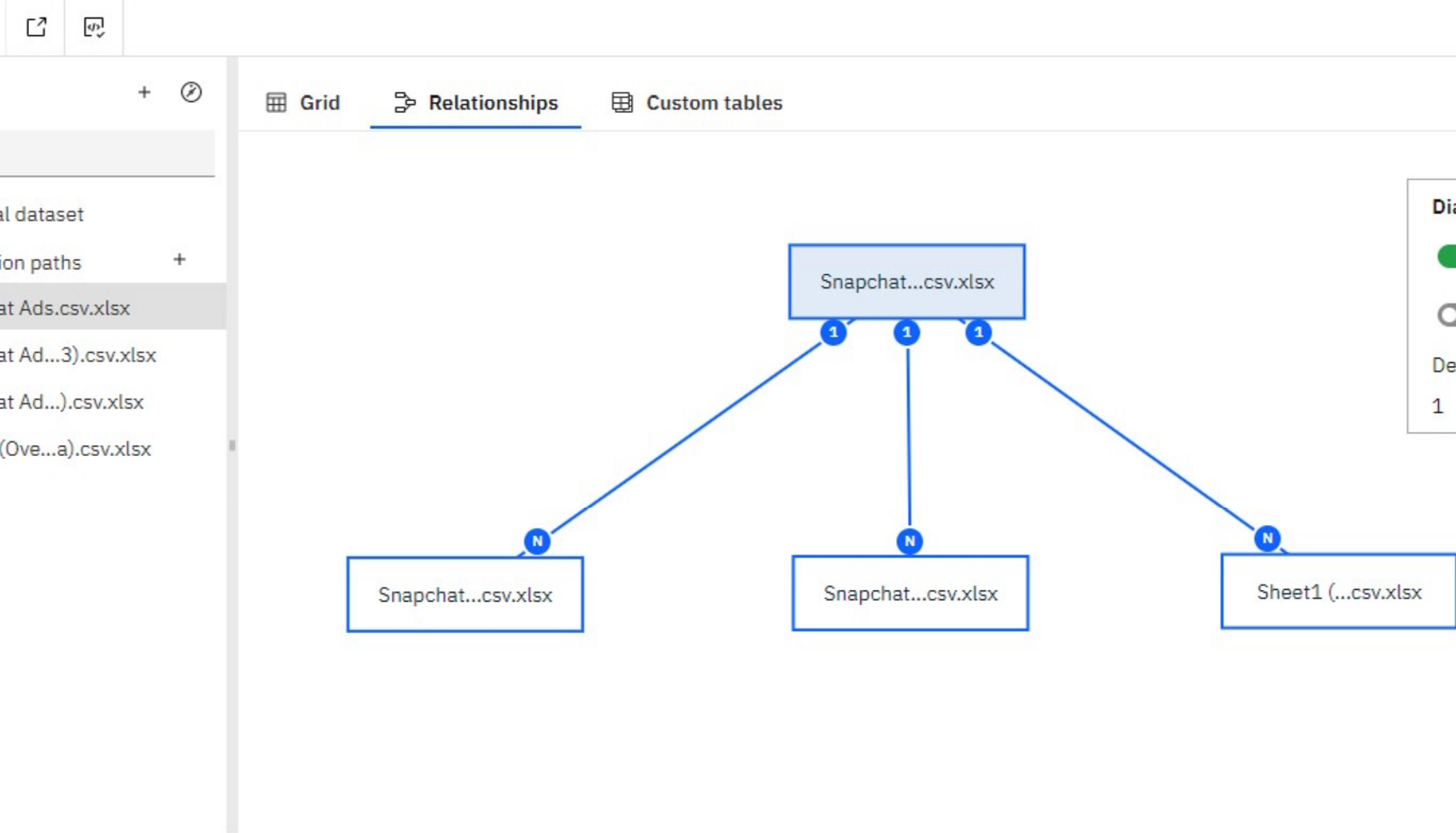
Records by Age Group



Impressions by Country colored by PayingAdvertiserName

PayingAdvertiserName





analytics.ibm.com/bi/?perspective=ca-modeller&id=iC2E2449198A54FB4BEE4A4AC849742CC&objRef=iC2E2449198A54FB4BEE4A4AC849742CC&tid=423925342

Initi... SmartBridge Visualizing Data Str... Stack implementati... Stack Data Structur... Gmail YouTube Results SmartInternz - Ext...

ics with Watson snapchat final dataset 304 Search Cognos Analytics

+ 🔍

Grid Relationships Custom tables

al dataset
ion paths +
at Ads.csv.xlsx
at A...).csv.xlsx ⋮
[d
(Sn...ds (2)1)
nced...raphics
racket
gAddress
idat...rmation
try
ive Properties
iveUrl

Snapshot...csv.xlsx

Snapshot...csv.xlsx

Sheet1 (...csv.xlsx

1 1 1

N N N

Snapshot...csv.xlsx

Snapshot...csv.xlsx

Sheet1 (...csv.xlsx

1 1 1

N N N

1 1 1

N N N

1 1 1

N N N