

# R.K. E-Commerce Sales Dashboard

Quarter

Qtr 1

Qtr 2

Qtr 3

Qtr 4

State

All

438K

Sum of Amount

5615

Sum of Quantity

37K

Sum of Profit

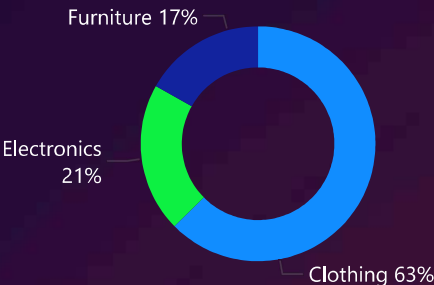
80.68

Average of AOV

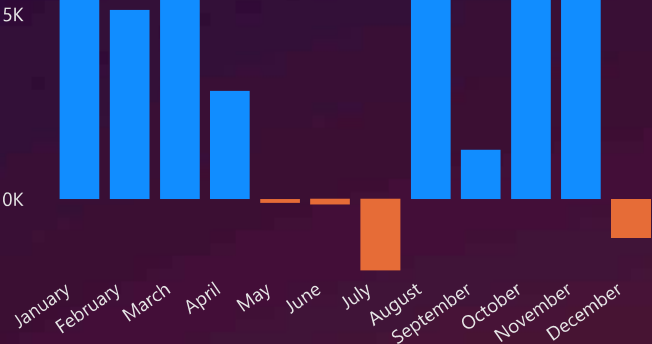
## Sum of Amount by State



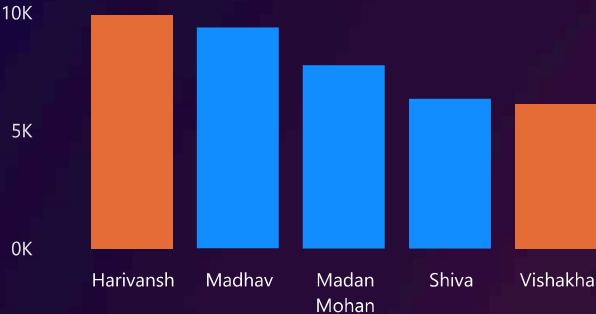
## Sum of Quantity by Category



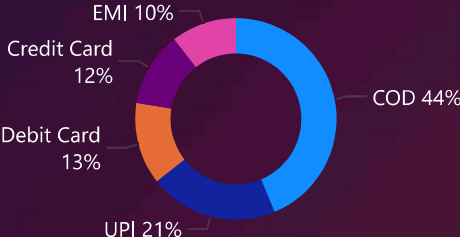
## Profit by Month



## Sum of Amount by CustomerName



## Sum of Quantity by PaymentMode



## Sum of Profit by Sub-Category



