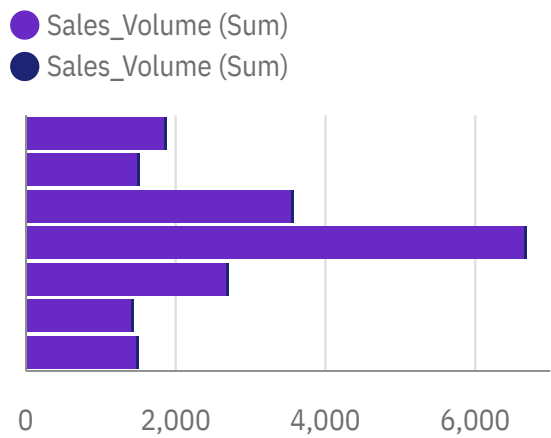
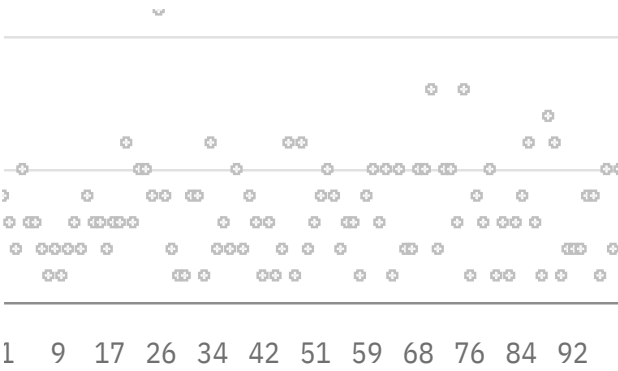


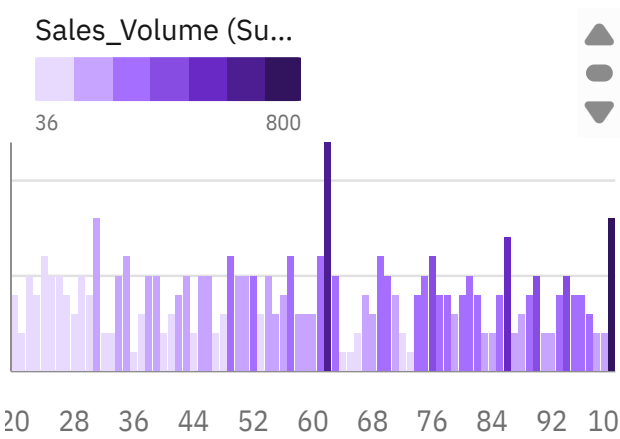
Sales_Volume compared to Sales_Volume by Catagory



Inventory_Turnover_Rate, Product_Name, Inventory_Turnover_Rate



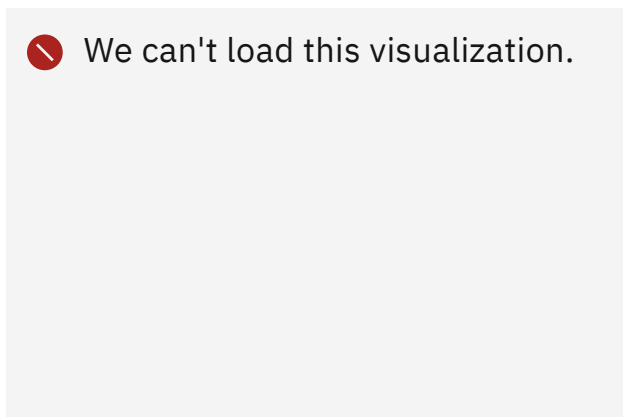
Supplier_Name by Sales_Volume colored by Sales_Volume



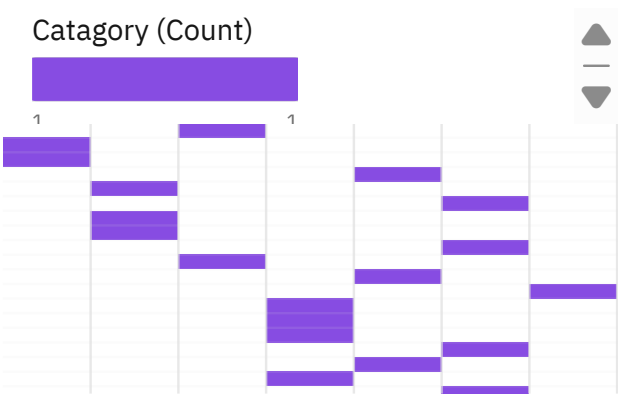
Expiration_Date by Product_Name



Product_Name, Stock_Quantity, Reorder_Level, Reorder_Quantity a Warehouse_Location



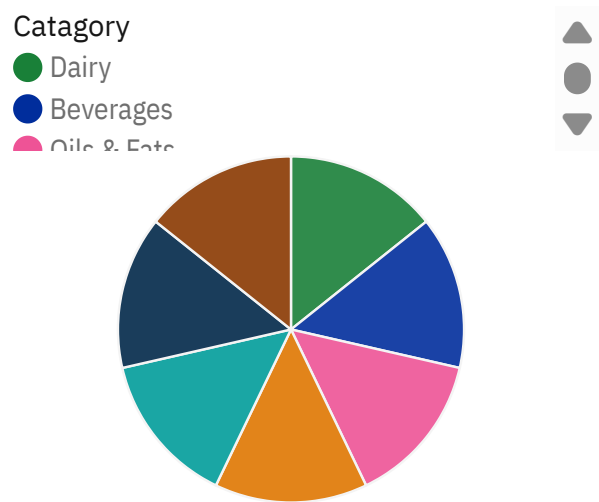
Catagory by Warehouse_Location and Catagory



Product_ID, Supplier_ID, Stock_Quantity, Sales_Volume and Inventory_Turnover_Rate

Product_ID	Supplier_ID	Stock_Q
325	325	

Status by Catagory



Filter(s) applied to the visualization(s):

Widget 1

Status Includes: Backordered

Widget 2

Status Includes: Backordered

Widget 3

Status Includes: Backordered

Widget 4

Status Includes: Backordered

Widget 5

Status Includes: Backordered

Widget 6

Status Includes: Backordered

Widget 7

Status Includes: Backordered

Widget 8

Status Includes: Backordered