

# Cucumber Report

Nov 9, 2021 11:52:47 PM

**Start : Nov 09, 11:51:49.869 PM**

**End : Nov 09, 11:52:43.972 PM**

**Duration : 54.103 s**

*Features*

*Scenarios*

*Steps*

**PASSED - 2**

**FAILED - 0**

**SKIPPED - 0**

**PASSED - 10**

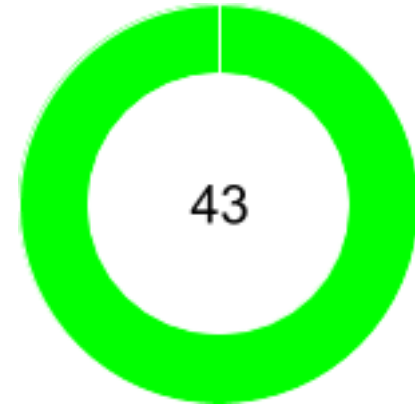
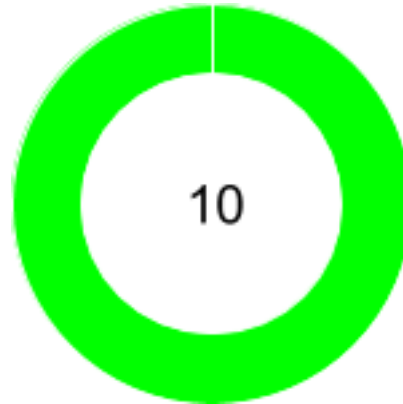
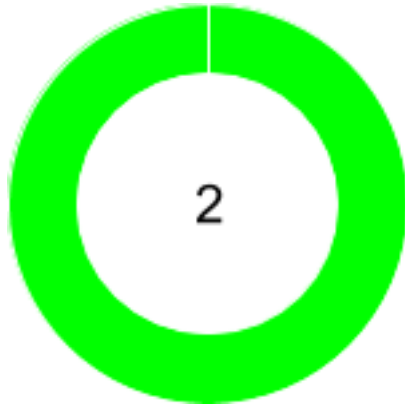
**FAILED - 0**


**SKIPPED - 0**

**PASSED - 43**

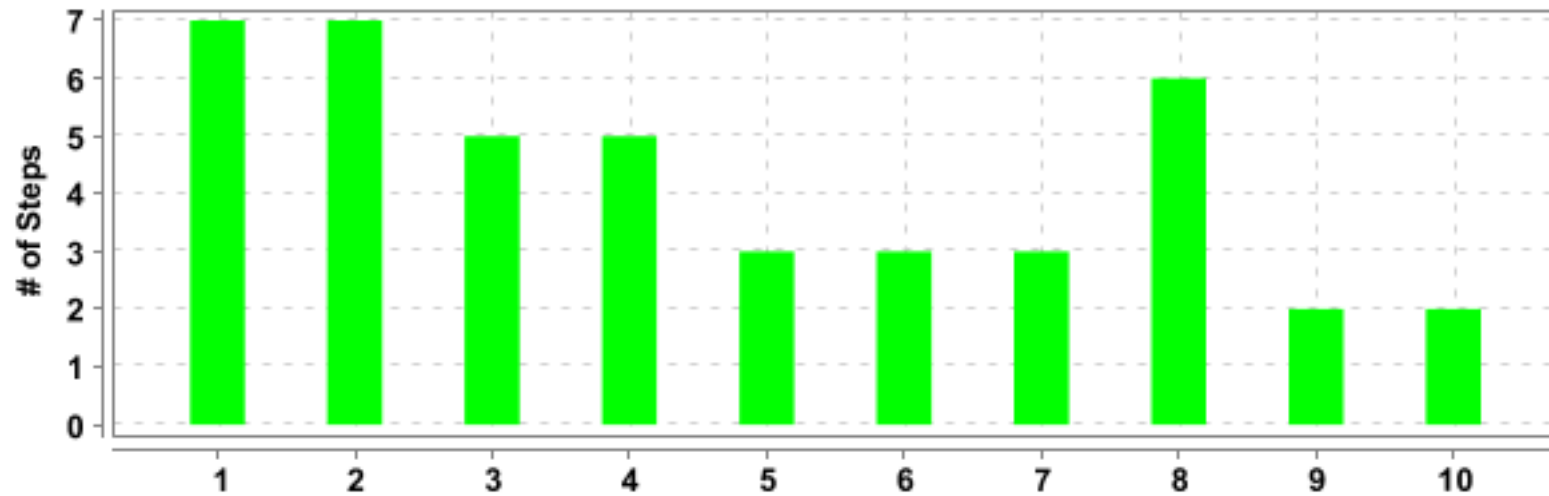
**FAILED - 0**

**SKIPPED - 0**







#	Feature Name	T	P	F	S	Duration
1	<u>Validating GET/POST Requests</u>	7	7	0	0	11.721 s
2	<u>Test ToolsSQA Page with POM</u>	3	3	0	0	42.367 s

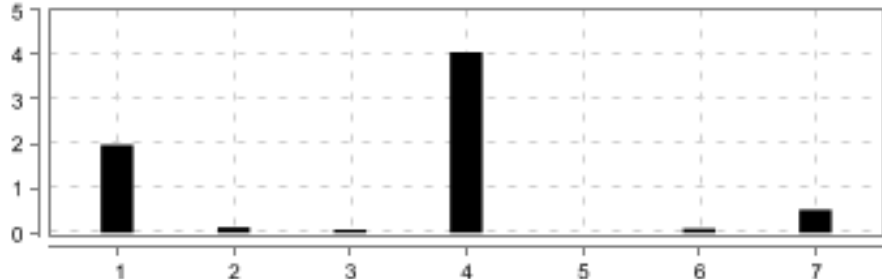



#	Feature Name	Scenario Name	T	P	F	S	Duration
1	<u>Validating GET/POST Requests</u>	<u>API Scenario POST</u>	7	7	0	0	7.007 s
2	<u>Validating GET/POST Requests</u>	<u>API Scenario POST</u>	7	7	0	0	0.654 s
3	<u>Validating GET/POST Requests</u>	<u>API Scenario GET</u>	5	5	0	0	1.030 s
4	<u>Validating GET/POST Requests</u>	<u>API Scenario GET</u>	5	5	0	0	0.995 s
5	<u>Validating GET/POST Requests</u>	<u>Google Maps Get Request</u>	3	3	0	0	0.776 s
6	<u>Validating GET/POST Requests</u>	<u>Google Maps Get Request</u>	3	3	0	0	0.625 s
7	<u>Validating GET/POST Requests</u>	<u>Google Maps Get Request</u>	3	3	0	0	0.478 s
8	<u>Test ToolsSQA Page with POM</u>	<u>Login in and navigate</u>	6	6	0	0	22.908 s
9	<u>Test ToolsSQA Page with POM</u>	<u>Login in and navigate 2</u>	2	2	0	0	9.576 s
10	<u>Test ToolsSQA Page with POM</u>	<u>Login in and navigate 3</u>	2	2	0	0	9.845 s

**(F)- Validating GET/POST Requests**

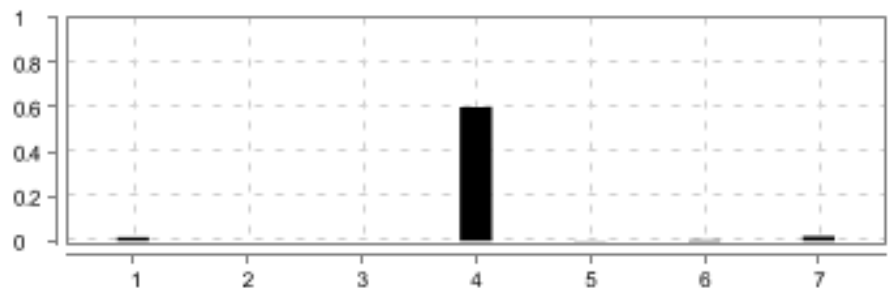

<b>PASSED</b>	<b>DURATION - 11.721 s</b>	Scenarios		Steps	
/ 11:51:49.869 PM // 11:52:01.590 PM /		Total - 7		Total - 33	
		Pass - 7		Pass - 33	
		Fail - 0		Fail - 0	
		Skip - 0		Skip - 0	

**(S)- API Scenario POST**

<div>PASSED</div> <div>DURATION - 7.007 s</div>		<div></div>	<div>Steps</div> <div>Total - 7</div> <div>Pass - 7</div> <div>Fail - 0</div> <div>Skip - 0</div>	<div></div>
<div>/ 11:51:49.886 PM // 11:51:56.893 PM /</div>				
<div>Validating GET/POST Requests</div>				
<div>@POST @QA</div>				

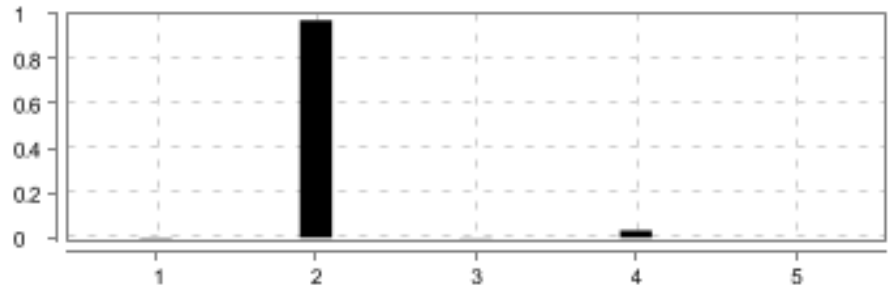

#	Step / Hook Details	Status	Duration	
1	Given User sets the base URL "https://reqres.in" for API request	PASSED	1.977 s	
2	When User sets the header for following values	PASSED	0.119 s	
	<table><tr><td>HeaderParam</td><td>Value</td></tr><tr><td>Content-Type</td><td>application/json</td></tr></table>			HeaderParam
HeaderParam	Value			
Content-Type	application/json			
3	Then User creates the body of request using parameters "name:Anuj3;job:AQA3"	PASSED	0.072 s	
4	Then User submits the 'POST' request with end point as - "/api/users"	PASSED	4.055 s	
5	Then User validates the status code as 201	PASSED	0.000 s	
6	And User Prints the response	PASSED	0.094 s	
7	And User validatd the body of response for following "name:Anuj3" pair	PASSED	0.515 s	

**(S)- API Scenario POST**

<div><div>PASSED</div><div>DURATION - 0.654 s</div></div>		<div></div>	<div><div>Steps</div><div>Total - 7</div><div>Pass - 7</div><div>Fail - 0</div><div>Skip - 0</div></div>	<div></div>
/ 11:51:56.925 PM // 11:51:57.579 PM /				
Validating GET/POST Requests				
@POST @PreProd				

#	Step / Hook Details		Status	Duration
1	Given User sets the base URL "https://reqres.in" for API request		PASSED	0.015 s
2	When User sets the header for following values		PASSED	0.000 s
	HeaderParam	Value		
	Content-Type	application/json		
3	Then User creates the body of request using parameters "name:Anuj4;job:AQA4"		PASSED	0.000 s
4	Then User submits the 'POST' request with end point as - "/api/users"		PASSED	0.601 s
5	Then User validates the status code as 201		PASSED	0.001 s
6	And User Prints the response		PASSED	0.004 s
7	And User validatd the body of response for following "name:Anuj4" pair		PASSED	0.020 s

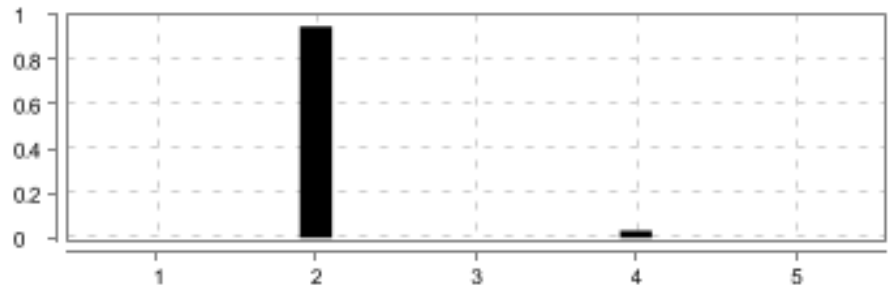

**(S)- API Scenario GET**

<div>PASSED</div> <div>DURATION - 1.030 s</div>			<div>Steps</div> <div>Total - 5</div> <div>Pass - 5</div> <div>Fail - 0</div> <div>Skip - 0</div>	
/ 11:51:57.609 PM // 11:51:58.639 PM /				
Validating GET/POST Requests				
@SMOKE @GET				

#	Step / Hook Details	Status	Duration
1	Given User sets the base URL "https://demoqa.com/utilities/weather/city" for API request	PASSED	0.002 s
2	When User submits the 'GET' request with end point as - "/Hyderabad"	PASSED	0.973 s
3	Then User validates the status code as 200	PASSED	0.001 s

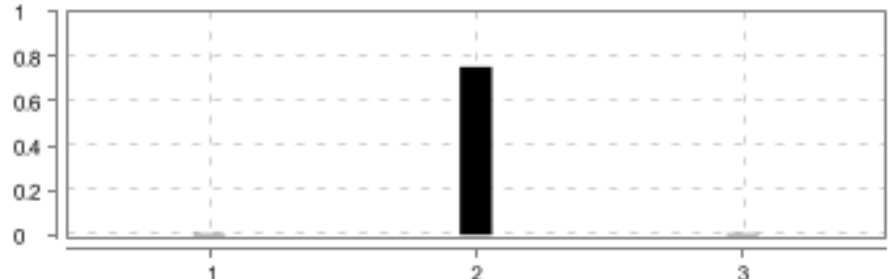

#	Step / Hook Details	Status	Duration
4	And User validatd the body of response for following "City:Hyderabad,Humidity:.*Percent.*" pair	PASSED	0.032 s
5	And User Prints the response	PASSED	0.000 s

**(S)- API Scenario GET**

<div><div>PASSED</div><div>DURATION - 0.995 s</div></div>		<div></div>	<div><div>Steps</div><div>Total - 5</div><div>Pass - 5</div><div>Fail - 0</div><div>Skip - 0</div></div>	<div></div>
/ 11:51:58.655 PM // 11:51:59.650 PM /				
Validating GET/POST Requests				
@SMOKE @GET				

#	Step / Hook Details	Status	Duration
1	Given User sets the base URL "https://demoqa.com/utilities/weather/city" for API request	PASSED	0.000 s
2	When User submits the 'GET' request with end point as - "/Pune"	PASSED	0.949 s
3	Then User validates the status code as 200	PASSED	0.000 s
4	And User validatd the body of response for following "City:Pune" pair	PASSED	0.031 s
5	And User Prints the response	PASSED	0.000 s

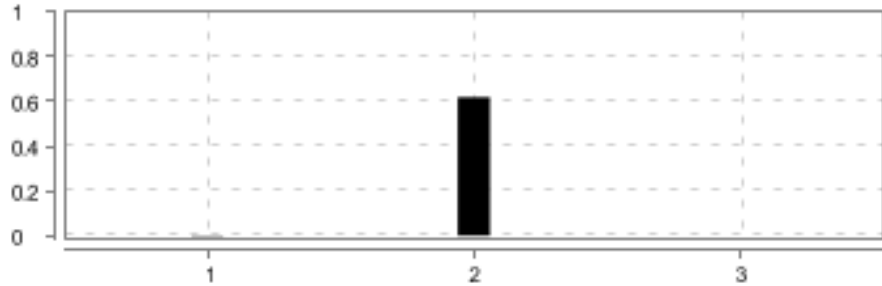

**(S)- Google Maps Get Request**

<div>PASSED</div> <div>DURATION - 0.776 s</div>	<div></div>	<div>Steps</div> <div>Total - 3</div> <div>Pass - 3</div> <div>Fail - 0</div> <div>Skip - 0</div>	<div></div>
<div>/ 11:51:59.677 PM // 11:52:00.453 PM /</div>			
<div>Validating GET/POST Requests</div>			
<div>@Gmaps @GET</div>			

#	Step / Hook Details	Status	Duration
1	Given User sets the base URL "https://maps.googleapis.com" for API request	PASSED	0.003 s
2	When User submits the 'GET' request with end point as - "/maps/api/place/nearbysearch/xml?location=-33.8670522,151.1957362&radius=1500&type=supermarket&key=AlzaSyBjGCE3VpLU4lgTqSTDmHmJ2HoELb4Jy1s"	PASSED	0.754 s
3	Then User Validates the following header in response	PASSED	0.003 s

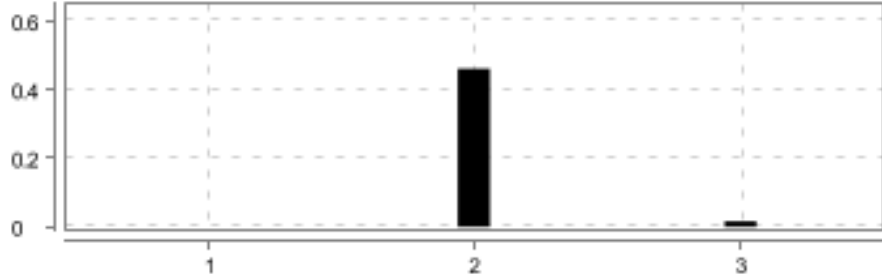

#	Step / Hook Details		Status	Duration
	HeaderTag	Value		
	Content-Type	application/xml; charset=UTF-8		
	Content-Encoding	gzip		

**(S)- Google Maps Get Request**

<div>PASSED</div> <div>DURATION - 0.625 s</div>		<div>Steps</div> <div>Total - 3</div> <div>Pass - 3</div> <div>Fail - 0</div> <div>Skip - 0</div>	
/ 11:52:00.471 PM // 11:52:01.096 PM /			
Validating GET/POST Requests			
@Gmaps @QA @GET			


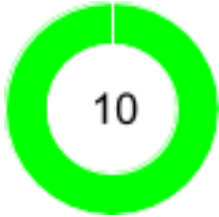
#	Step / Hook Details	Status	Duration
1	Given User sets the base URL "https://maps.googleapis.com" for API request	PASSED	0.002 s
2	When User submits the 'GET' request with end point as - "/maps/api/place/nearbysearch/xml?location=-33.8670522,151.1957362&radius=1500&type=supermarket&key=AlzaSyBjGCE3VpLU4lgTqSTDmHmJ2HoELb4Jy1s"	PASSED	0.620 s
3	Then User Validates header of response for "Content-Type:application/xml; charset=UTF-8,Content-Encoding:gzip"	PASSED	0.000 s

**(S)- Google Maps Get Request**

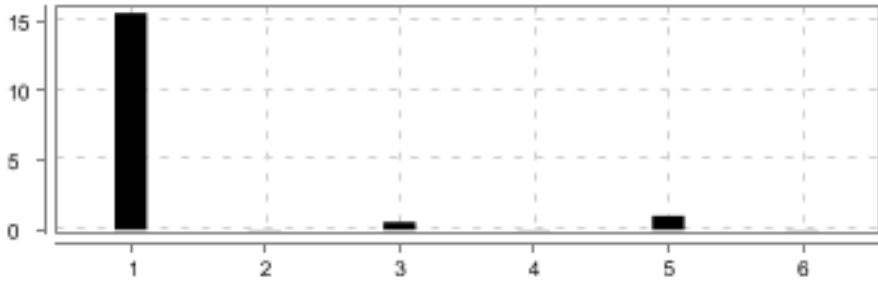

<b>PASSED</b> <i>DURATION - 0.478 s</i>			<b>Steps</b> Total - 3 <b>Pass - 3</b> Fail - 0 Skip - 0	
<i>/ 11:52:01.112 PM // 11:52:01.590 PM /</i>				
Validating GET/POST Requests				
@Gmaps @PreProd @GET				



#	Step / Hook Details	Status	Duration
1	Given User sets the base URL "https://maps.googleapis.com" for API request	PASSED	0.000 s
2	When User submits the 'GET' request with end point as - "/maps/api/place/nearbysearch/xml?location=-33.8670522,151.1957362&radius=1500&type=supermarket&key=AlzaSyBjGCE3VpLU4lgTqSTDmHmJ2HoELb4Jy1s"	PASSED	0.462 s
3	Then User Validates header of response for "Content-Type:application/xml; charset=UTF-8,Content-Encoding:gzip"	PASSED	0.016 s

**(F)- Test ToolsSQA Page with POM**

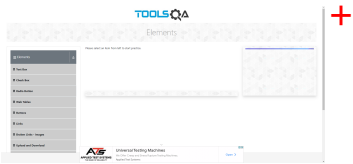
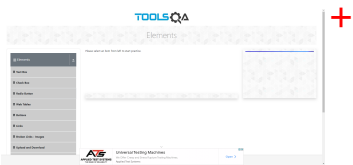


<b>PASSED</b>	<b>DURATION - 42.367 s</b>	Scenarios		Steps	
/ 11:52:01.605 PM // 11:52:43.972 PM /		Total - 3		Total - 10	
		Pass - 3		Pass - 10	
		Fail - 0		Fail - 0	
		Skip - 0		Skip - 0	

**(S)- Login in and navigate**



<div>PASSED</div> <div>DURATION - 22.908 s</div>		<div></div>	Steps	<div></div>
/ 11:52:01.605 PM // 11:52:24.513 PM /			Total - 6	
Test ToolsSQA Page with POM			Pass - 6	
			Fail - 0	
			Skip - 0	



#	Step / Hook Details	Status	Duration
1	Given User Opens Browser and Navigates to DemoQA	PASSED	15.577 s
	AFTER_STEP - stepDefinitions.stepDefinitionsUI.TakeScreenShot(io.cucumber.java.Scenario)	PASSED	0.574 s
	20211109235217		
			
2	Then User validates the Page Title of DemoQA Page	PASSED	0.020 s
	AFTER_STEP - stepDefinitions.stepDefinitionsUI.TakeScreenShot(io.cucumber.java.Scenario)	PASSED	0.779 s
	20211109235218		
			





#	Step / Hook Details	Status	Duration
3	Then User clicks on Elements link on DemoQA Page	PASSED	0.551 s
	AFTER_STEP - stepDefinations.stepDefinationsUI.TakeScreenShot(io.cucumber.java.Scenario)	PASSED	1.094 s
	20211109235220		
			
4	Then User validates the Page Title of Elements Page	PASSED	0.011 s
	AFTER_STEP - stepDefinations.stepDefinationsUI.TakeScreenShot(io.cucumber.java.Scenario)	PASSED	0.427 s
	20211109235220		
			
5	Then Use clicks on ToolSQA Banner	PASSED	1.002 s
	AFTER_STEP - stepDefinations.stepDefinationsUI.TakeScreenShot(io.cucumber.java.Scenario)	PASSED	0.661 s
	20211109235222		
			
6	Then User validates the Page Title of ToolSQAPage	PASSED	0.010 s
	AFTER_STEP - stepDefinations.stepDefinationsUI.TakeScreenShot(io.cucumber.java.Scenario)	PASSED	0.490 s
	20211109235222		
			



**(S)- Login in and navigate 2**

<div>PASSED</div> <div>DURATION - 9.576 s</div>	<div></div>	<div>Steps</div> <div>Total - 2</div> <div>Pass - 2</div> <div>Fail - 0</div> <div>Skip - 0</div>	<div></div>
<div>/ 11:52:24.527 PM // 11:52:34.103 PM /</div>			
<div>Test ToolsSQA Page with POM</div>			

#	Step / Hook Details	Status	Duration
1	Given User Opens Browser and Navigates to DemoQA	PASSED	6.733 s
	AFTER_STEP - stepDefinations.stepDefinationsUI.TakeScreenShot(io.cucumber.java.Scenario)	PASSED	0.907 s
	20211109235232		
			
2	Then User validates the Page Title of DemoQA Page	PASSED	0.008 s
	AFTER_STEP - stepDefinations.stepDefinationsUI.TakeScreenShot(io.cucumber.java.Scenario)	PASSED	0.427 s
	20211109235232		
			

**(S)- Login in and navigate 3**


<div>PASSED</div> <div>DURATION - 9.845 s</div>	<div></div>	<div><div>Steps</div><div>Total - 2</div><div>Pass - 2</div><div>Fail - 0</div><div>Skip - 0</div></div> <div></div>
<div>/ 11:52:34.127 PM // 11:52:43.972 PM /</div>		
<div>Test ToolsSQA Page with POM</div>		

#	Step / Hook Details	Status	Duration
1	Given User Opens Browser and Navigates to DemoQA	PASSED	7.494 s
	AFTER_STEP - stepDefinations.stepDefinationsUI.TakeScreenShot(io.cucumber.java.Scenario)	PASSED	0.485 s
	20211109235242		
			
2	Then User validates the Page Title of DemoQA Page	PASSED	0.016 s
	AFTER_STEP - stepDefinations.stepDefinationsUI.TakeScreenShot(io.cucumber.java.Scenario)	PASSED	0.496 s
	20211109235242		
			

(Step) AFTER\_STEP - stepDefinations.  
stepDefinationsUI.TakeScreenShot(io.  
cucumber.java.Scenario)

(S) Login in and navigate


(F) Test ToolsSQA Page with POM



(Step) AFTER\_STEP - stepDefinations.  
stepDefinationsUI.TakeScreenShot(io.  
cucumber.java.Scenario)

(S) Login in and navigate

(F) Test ToolsSQA Page with POM



(Step) AFTER\_STEP - stepDefinations.  
stepDefinationsUI.TakeScreenShot(io.  
cucumber.java.Scenario)

(S) Login in and navigate

(F) Test ToolsSQA Page with POM

TOOLSQA

Elements

Please select an item from left to start practice.

Elements

- Text Box
- Check Box
- Radio Button
- Web Tables
- Buttons
- Links
- Broken Links - Images
- Upload and Download

ATS  
APPLIED TEST SYSTEMS  
THE MARK OF RELIABILITY

Universal Testing Machines  
We Offer Creep and Stress Rupture Testing Machines.  
Applied Test Systems

Open >

(Step) AFTER\_STEP - stepDefinations.  
stepDefinationsUI.TakeScreenShot(io.  
cucumber.java.Scenario)

(S) Login in and navigate

(F) Test ToolsSQA Page with POM

TOOLSQA

Elements

Please select an item from left to start practice.

Elements

- Text Box
- Check Box
- Radio Button
- Web Tables
- Buttons
- Links
- Broken Links - Images
- Upload and Download

ATS  
APPLIED TEST SYSTEMS  
THE MARK OF RELIABILITY

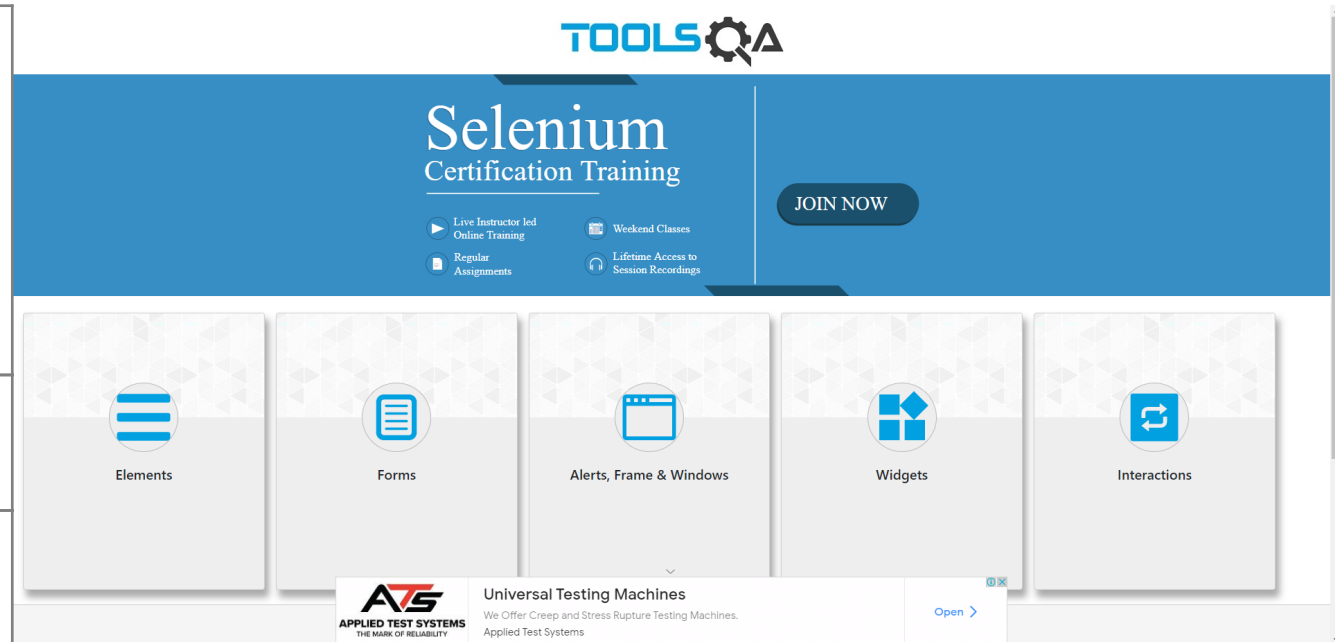
Universal Testing Machines  
We Offer Creep and Stress Rupture Testing Machines.  
Applied Test Systems

Open >

(Step) AFTER\_STEP - stepDefinations.  
stepDefinationsUI.TakeScreenShot(io.  
cucumber.java.Scenario)

(S) Login in and navigate

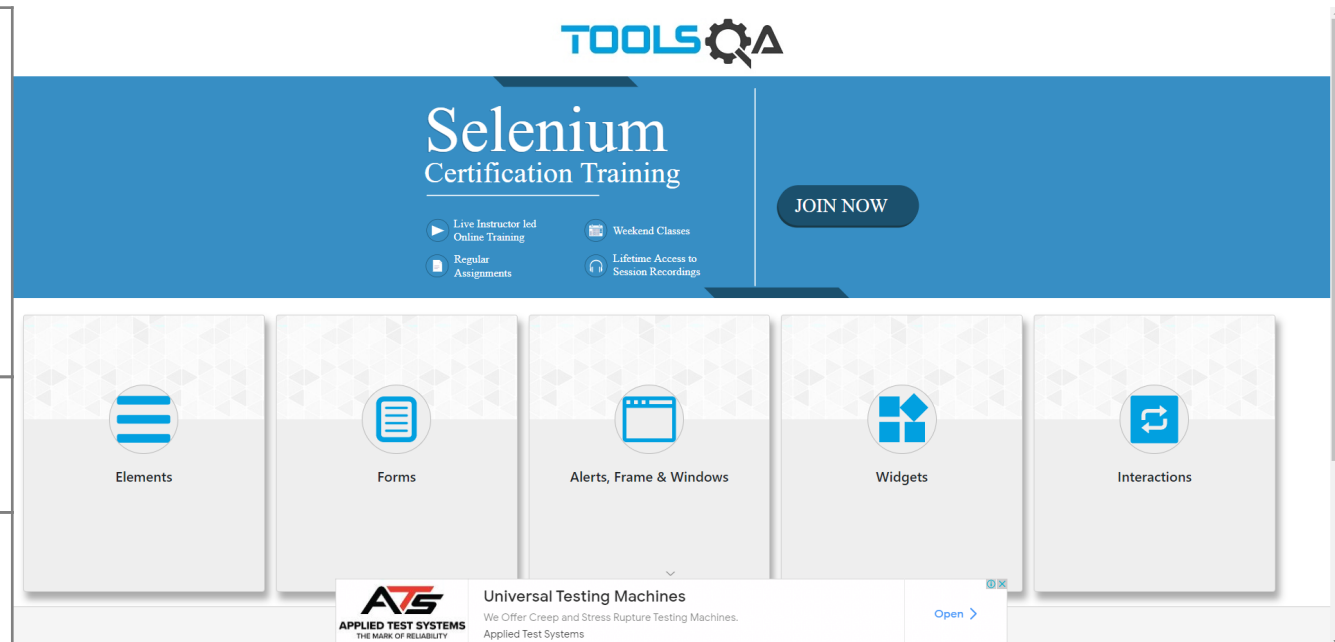
(F) Test ToolsSQA Page with POM



(Step) AFTER\_STEP - stepDefinations.  
stepDefinationsUI.TakeScreenShot(io.  
cucumber.java.Scenario)

(S) Login in and navigate

(F) Test ToolsSQA Page with POM



(Step) AFTER\_STEP - stepDefinations.  
stepDefinationsUI.TakeScreenShot(io.  
cucumber.java.Scenario)

(S) Login in and navigate 2

(F) Test ToolsSQA Page with POM

The screenshot shows the Selenium Certification Training page by ToolsQA. The header features the ToolsQA logo and the title 'Selenium Certification Training'. Below the title, there are four icons representing different training options: Live Instructor led Online Training, Weekend Classes, Regular Assignments, and Lifetime Access to Session Recordings. A 'JOIN NOW' button is located on the right side of the header. The main content area contains five cards with icons and labels: Elements, Forms, Alerts, Frame & Windows, Widgets, and Interactions. At the bottom, there is a newsletter subscription banner with the ATS logo, the text 'Subscribe to Our Newsletter', and an 'Open' button.

(Step) AFTER\_STEP - stepDefinations.  
stepDefinationsUI.TakeScreenShot(io.  
cucumber.java.Scenario)

(S) Login in and navigate 2

(F) Test ToolsSQA Page with POM

This is a duplicate of the screenshot above, showing the Selenium Certification Training page by ToolsQA. It includes the same header with the ToolsQA logo, title, training options, and 'JOIN NOW' button. The main content area features five cards for Elements, Forms, Alerts, Frame & Windows, Widgets, and Interactions. The bottom section contains a newsletter subscription banner with the ATS logo, 'Subscribe to Our Newsletter' text, and an 'Open' button.

(Step) AFTER\_STEP - stepDefinations.  
stepDefinationsUI.TakeScreenShot(io.  
cucumber.java.Scenario)

(S) Login in and navigate 3

(F) Test ToolsSQA Page with POM

The screenshot shows the Selenium Certification Training page by ToolsQA. The header features the ToolsQA logo and the title 'Selenium Certification Training'. Below the title, there are four icons representing different training options: 'Live Instructor led Online Training', 'Weekend Classes', 'Regular Assignments', and 'Lifetime Access to Session Recordings'. A 'JOIN NOW' button is located on the right side of the header. The main content area consists of five cards: 'Elements', 'Forms', 'Alerts, Frame & Windows', 'Widgets', and 'Interactions'. At the bottom, there is a newsletter subscription banner for 'APPLIED TEST SYSTEMS' with the text 'Subscribe to Our Newsletter' and an 'Open' button.

(Step) AFTER\_STEP - stepDefinations.  
stepDefinationsUI.TakeScreenShot(io.  
cucumber.java.Scenario)

(S) Login in and navigate 3

(F) Test ToolsSQA Page with POM

This is a duplicate of the screenshot above, showing the Selenium Certification Training page by ToolsQA. It includes the same header with the ToolsQA logo, training options, and 'JOIN NOW' button. The main content area features five cards for 'Elements', 'Forms', 'Alerts, Frame & Windows', 'Widgets', and 'Interactions'. The bottom banner promotes a newsletter subscription for 'APPLIED TEST SYSTEMS' with the text 'Subscribe to Our Newsletter' and an 'Open' button.