

COM COMPLAINT

File created on: 6/30/2022 10:22:03 PM

KPI

1,119 | **50.3147%**
CUSTOMER CARE

1,105 | **49.6853%**
INTERNET

Sum of Number of Records, RECIEVED GROUP and % of Total Number of Records broken down by RECIEVED GROUP.

TOTAL KPI

2,224

TOTAL COMPLAINTS

Sum of Number of Records.

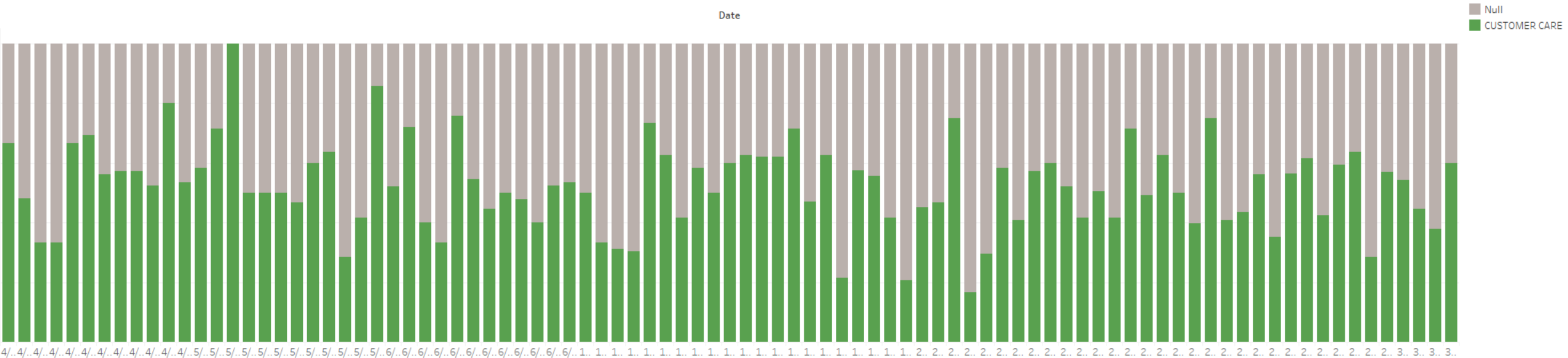
% OF COMPLAINTS



% of Total Number of Records broken down by RECIEVED GROUP. Color shows details about RECIEVED GROUP.

RECIEVED GROUP
■ CUSTOMER CARE
■ INTERNET

COMPLAINTS/DAY



% of Total Number of Records for each Date. Color shows details about PARAMETER SELECTION. The marks are labeled by % of Total Number of Records. The data is filtered on RECEIVED GROUP and Received Via. The RECEIVED GROUP filter keeps CUSTOMER CARE and INTERNET. The Received Via filter keeps Customer Care Call and Internet.

REQUEST TYPE

Filing on Be..

No



91.78%

Yes



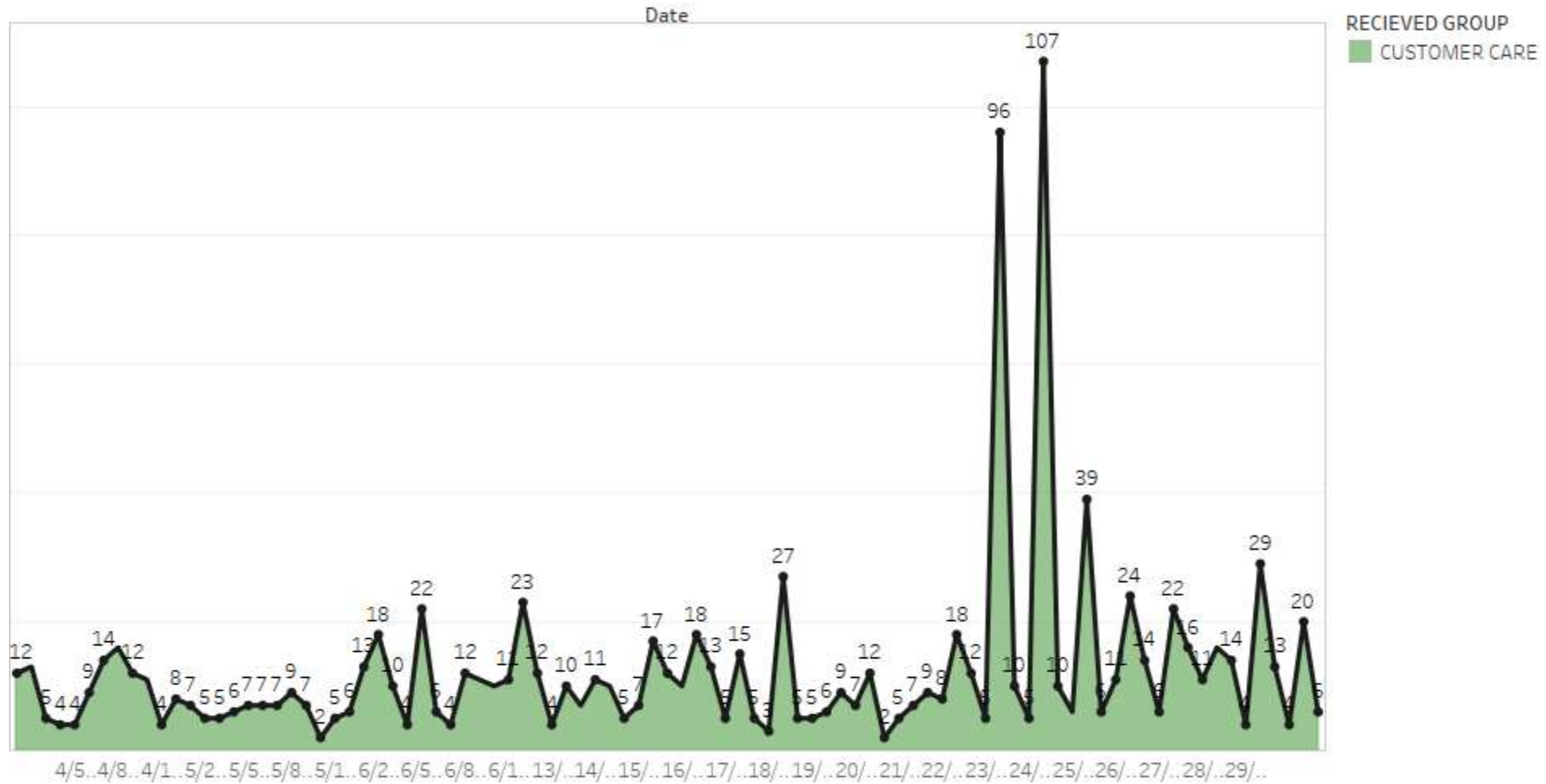
8.22%

RECIEVED GROUP

CUSTOMER CARE

% of Total Number of Records for each Filing on Behalf of Someone. Color shows details about RECIEVED GROUP. The marks are labeled by % of Total Number of Records. The data is filtered on PARAMETER MAPPING, which keeps True. The view is filtered on RECIEVED GROUP, which keeps CUSTOMER CARE and INTERNET.

TREND



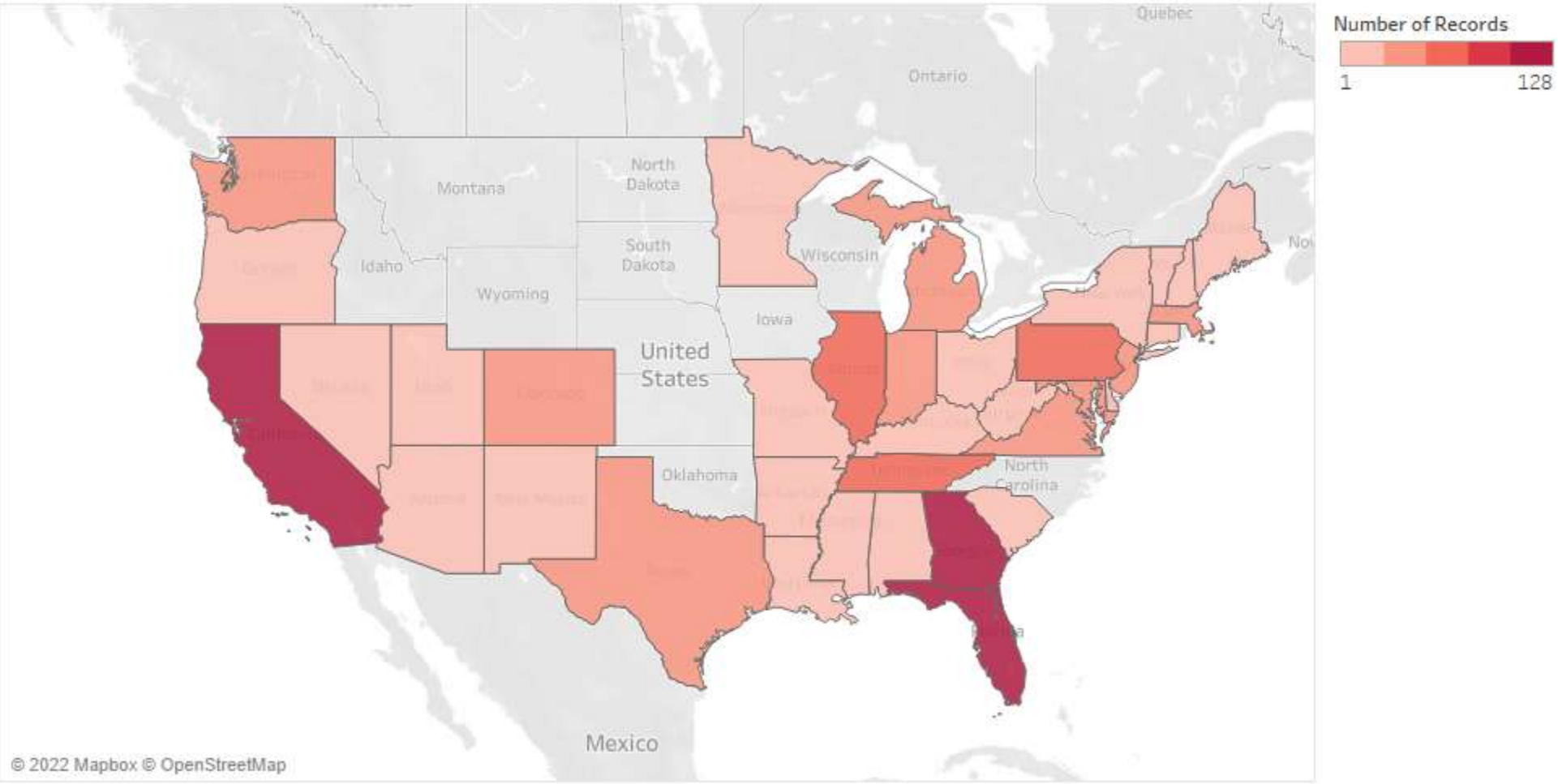
The trends of sum of Number of Records and sum of Number of Records for Date. For pane Sum of Number of Records: Color shows details about RECIEVED GROUP. For pane Sum of Number of Records (2): The marks are labeled by sum of Number of Records. The data is filtered on PARAMETER MAPPING, which keeps True. The view is filtered on RECIEVED GROUP, which keeps CUSTOMER CARE and INTERNET.

STATUS



% of Total Number of Records for each Status. Color shows details about RECIEVED GROUP. The marks are labeled by % of Total Number of Records. The data is filtered on PARAMETER MAPPING, which keeps True. The view is filtered on RECIEVED GROUP and Status. The RECIEVED GROUP filter keeps CUSTOMER CARE and INTERNET. The Status filter keeps no members.

STATEWISE COMPLAINT



Map based on Longitude (generated) and Latitude (generated). Color shows sum of Number of Records. Details are shown for State. The data is filtered on PARAMETER MAPPING, which keeps True. The view is filtered on State, which keeps no members.

CUSTOMER COMPLAINT DASHBOARD

SELECT RECEIVED

CUSTOMER CARE

2,224

TOTAL COMPLAINTS

1,119 | 50.3147%

CUSTOMER CARE

1,105 | 49.6853%

INTERNET

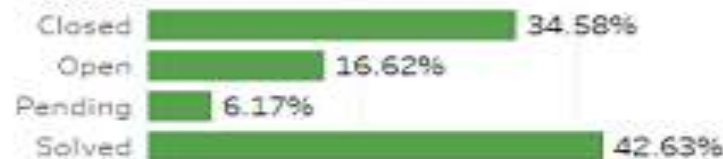
REQUEST TYPE

Filing ...



STATUS

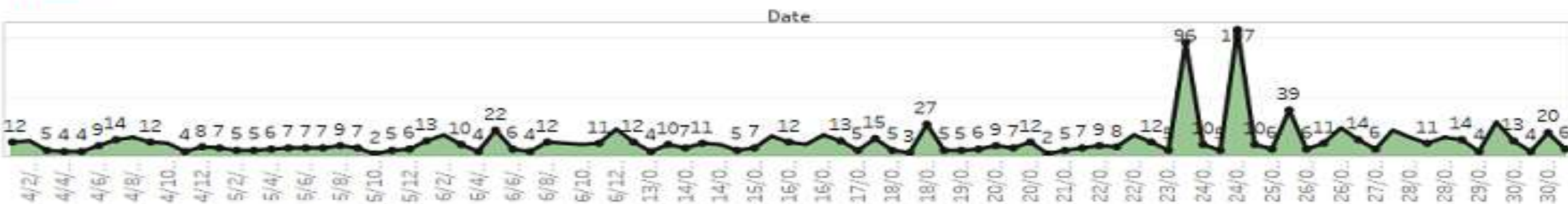
Status



STATEWISE COMPLAINT



TREND



COMPLAINTS/DAY



CUSTOMER COMPLAINT DASHBOARD

SELECT RECEIVED

INTERNET

2,224

TOTAL COMPLAINTS

1,119 | 50.3147%

CUSTOMER CARE

1,105 | 49.6853%

INTERNET



REQUEST TYPE

STATUS

STATEWISE COMPLAINT

Filing...

No 89.95%

Yes 10.05%

Status

Closed 31.40%

Open 16.02%

Pending 7.69%

Solved 44.89%



TREND



COMPLAINTS/DAY

