

## Credit Card Transaction Report

Total Revenue

57M

Total Interest

8M

Tran Amount

46M

Tran Count

667K

card_category	Sum of Revenue	Sum of total_trans_amt	Sum of interest_earned
Silver	5659109	4647596	821923
Platinum	1135608	953314	161629
Gold	2533682	2091362	384755
Blue	47188612	37840749	6614173
Total	56517011	45533021	7982480

Q4

Q3

Q2

Q1

week\_start\_date

All

F

M

Low

Med

High

Gold

Silver

Blue

Platinum

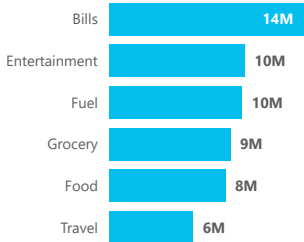
Revenue by Use Chip

Swipe 36M

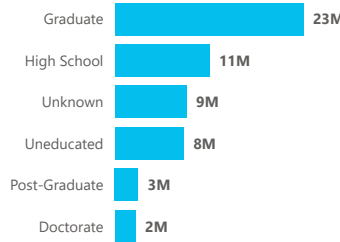
Chip 17M

Online 4M

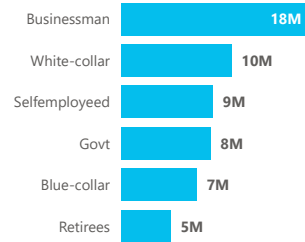
Revenue by Expenditure type



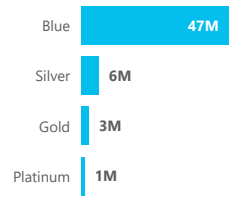
Revenue by Education



Revenue by Customer Job



Revenue by Card Category



## Credit Card Customer Report

Total Revenue

57M

Total Interest

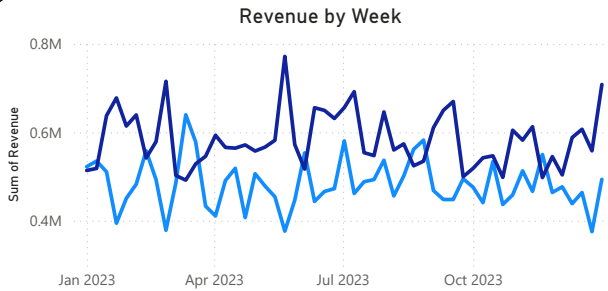
8M

Income

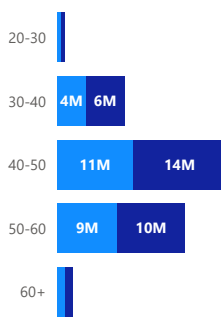
588M

CSS

3.19



Revenue by Age Group



week\_start\_date

All

Gold

Silver

Blue

Platinum

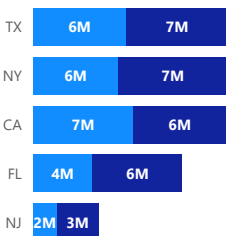
Swipe

Online

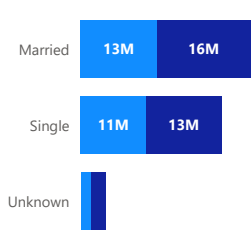
Chip

customer_job	Sum of Revenue	Sum of interest_earned	Sum of income
Blue-collar	7040606	967751	73516911
Businessman	17697472	2584604	190350431
Govt	8335534	1182231	90834727
Retirees	4617448	641692	49619308
Selfemployed	8542826	1141510	77659931
White-collar	10283124	1464691	105618475
Total	56517011	7982480	587599783

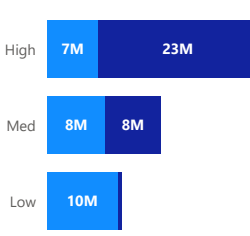
Top 5 States



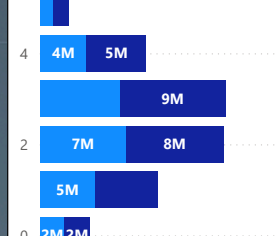
Revenue by Marital Status



Revenue by Income Group



Revenue by Dependent



Revenue by Education

