









































FILTERS

region	All
division	All

Customer

Net Sales Performance

All values are in USD

Customer	2019	2020	2021	21 vs 20	
Acclaimed Stores	1.4M	2.9M	10.9M		278.1%
All-Out		0.2M	0.8M		395.7%
Amazon	12.2M	37.5M	82.1M		118.9%
Argos (Sainsbury's)	0.4M	0.7M	2.3M		206.0%
Atlas Stores	0.2M	0.7M	3.2M		370.3%
AtliQ e Store	7.2M	23.7M	53.0M		123.8%
AtliQ Exclusive	9.6M	17.7M	61.1M		245.8%
BestBuy	0.9M	1.8M	6.3M		256.1%
Boulanger	0.2M	0.8M	4.1M		392.9%
Chip 7	0.6M	1.3M	5.5M		316.1%
Chiptec		0.4M	3.0M		622.0%
Control	0.9M	2.2M	7.7M		249.2%
Coolblue	0.5M	1.2M	4.2M		260.0%
Costco	1.1M	2.8M	9.3M		237.4%
Croma	1.7M	2.5M	7.5M		205.1%
Currys (Dixons Carphone)	0.3M	0.8M	1.9M		146.9%
Digimarket	0.8M	1.7M	4.1M		141.1%
Ebay	2.6M	6.3M	15.2M		142.2%
Electricalsara Stores	0.1M	0.6M	1.9M		186.0%
Electricalsbea Stores		0.1M	0.7M		404.6%
Electricalslance Stores	0.1M	0.7M	2.3M		213.3%
Electricalslytical	1.8M	2.6M	11.9M		357.5%
Electricalsocity	2.3M	3.5M	12.4M		258.8%
Electricalsquipo Stores	0.2M	0.7M	3.6M		435.3%
Elite	0.4M	0.8M	4.1M		395.5%
Elkjøp	0.5M	1.3M	5.2M		291.9%
Epic Stores	0.4M	0.9M	4.2M		346.1%
Euronics	0.4M	0.9M	3.9M		344.7%
Expert	0.8M	1.8M	6.4M		264.0%
Expression	1.7M	3.0M	9.8M		228.2%
Ezone	1.5M	2.0M	7.9M		291.6%
Flawless Stores	0.1M	0.5M	1.8M		296.3%
Flipkart	2.9M	8.3M	19.3M		131.0%
Fnac-Darty	0.5M	0.8M	2.9M		249.8%
Forward Stores	0.6M	1.5M	4.1M		172.0%
Girias	1.5M	2.1M	8.7M		319.3%
Info Stores	0.1M	0.5M	1.8M		284.1%
Insight	0.4M	1.0M	2.8M		171.8%
Integration Stores		0.2M	1.4M		787.2%
Leader	4.7M	6.0M	18.8M		214.8%

AtliQ Hardwares



Logic Stores	0.2M	0.9M	4.8M	<div></div>	415.2%
Lotus	1.5M	2.1M	8.1M	<div></div>	282.6%
Neptune	1.0M	3.4M	16.1M	<div></div>	371.5%
Nomad Stores	0.5M	1.6M	4.0M	<div></div>	146.9%
Notebillig	0.2M	0.4M	1.1M	<div></div>	187.4%
Nova		0.0M	0.4M	<div></div>	2564.9%
Novus	1.9M	3.7M	9.9M	<div></div>	164.2%
Otto	0.3M	0.4M	1.2M	<div></div>	198.6%
Premium Stores	0.5M	1.1M	3.9M	<div></div>	253.1%
Propel	1.6M	2.5M	10.8M	<div></div>	340.6%
Radio Popular	0.5M	1.5M	5.3M	<div></div>	262.6%
Radio Shack	0.8M	1.7M	5.4M	<div></div>	211.5%
Reliance Digital	1.6M	2.6M	9.7M	<div></div>	277.9%
Relief	0.4M	1.0M	4.1M	<div></div>	303.6%
Sage	4.8M	6.4M	20.7M	<div></div>	221.5%
Saturn	0.2M	0.4M	1.2M	<div></div>	210.5%
Sorefoz	0.6M	1.1M	4.7M	<div></div>	333.6%
Sound	0.6M	1.7M	4.4M	<div></div>	160.3%
Staples	1.2M	2.9M	8.8M	<div></div>	207.0%
Surface Stores	0.1M	0.5M	2.1M	<div></div>	298.8%
Synthetic	1.9M	4.4M	12.2M	<div></div>	176.0%
Taobao	0.2M	1.3M	3.3M	<div></div>	148.7%
UniEuro	0.6M	1.6M	7.3M	<div></div>	357.0%
Vijay Sales	1.7M	2.1M	8.5M	<div></div>	297.8%
Viveks	1.6M	2.2M	7.8M	<div></div>	248.1%
walmart	1.3M	2.6M	9.7M	<div></div>	270.4%
Zone	0.3M	1.6M	5.3M	<div></div>	236.2%
Grand Total	87.5M	196.7M	598.9M		204.5%