



Overall



Vehicle Type



Revenue



Cancellation



Ratings

Date

01-07-2024



29-07-2024



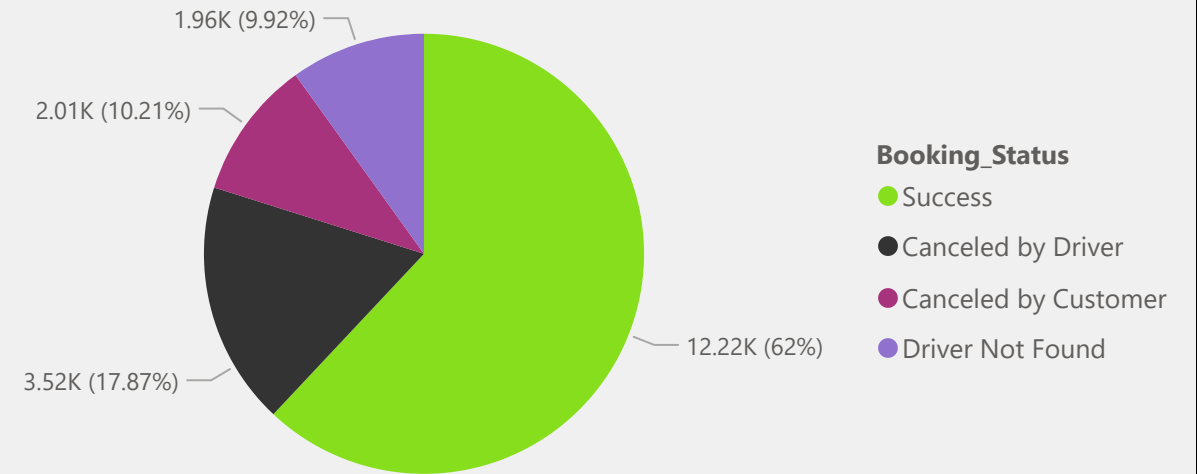
Total Bookings

19707

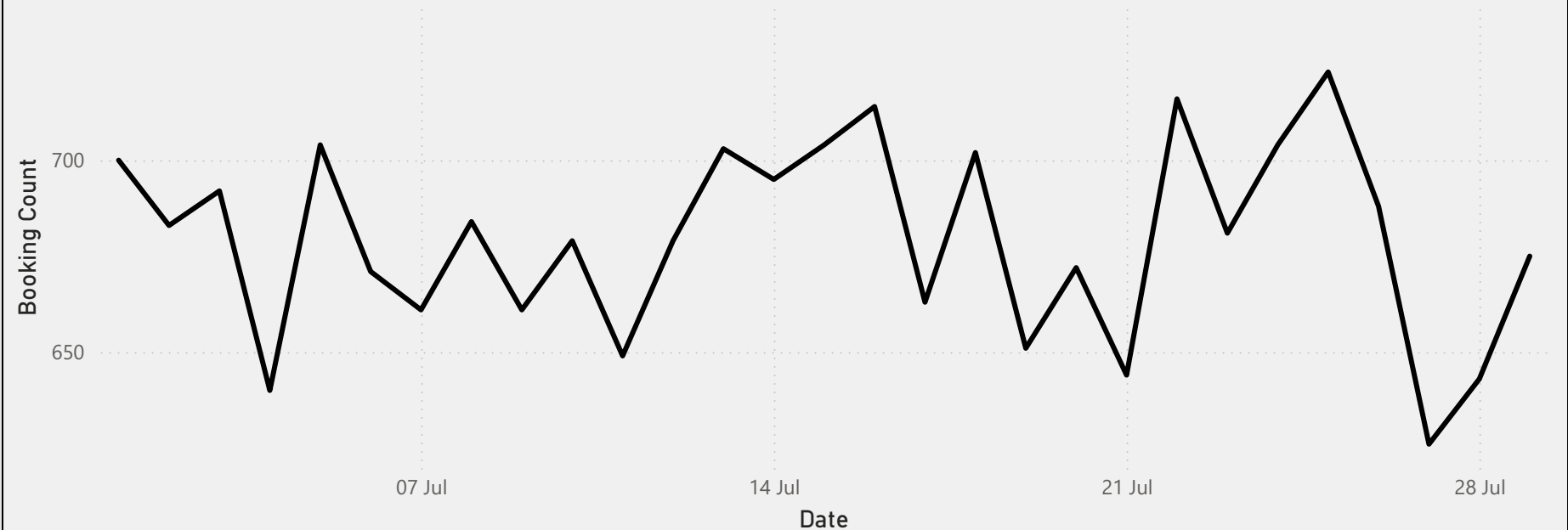
Total Booking Value

7M

Booking Status Breakdown



Ride Volume Over Time





Overall



Vehicle Type



Revenue



Cancellation



Ratings

01-07-2024



29-07-2024



Vehicle Type	Total Booking Value	Success Booking Value	Avg. Distance Travelled	Total Distance Travelled
 Prime Sedan	1600K	1010K	15	43K
 Prime SUV	1522K	932K	25	43K
 Prime Plus	1497K	905K	25	40K
 Mini	1526K	946K	25	44K
 Auto	1535K	961K	10	18K
 Bike	1526K	942K	26	46K
 E-Bike	1557K	953K	25	45K



Overall



Vehicle Type



Revenue

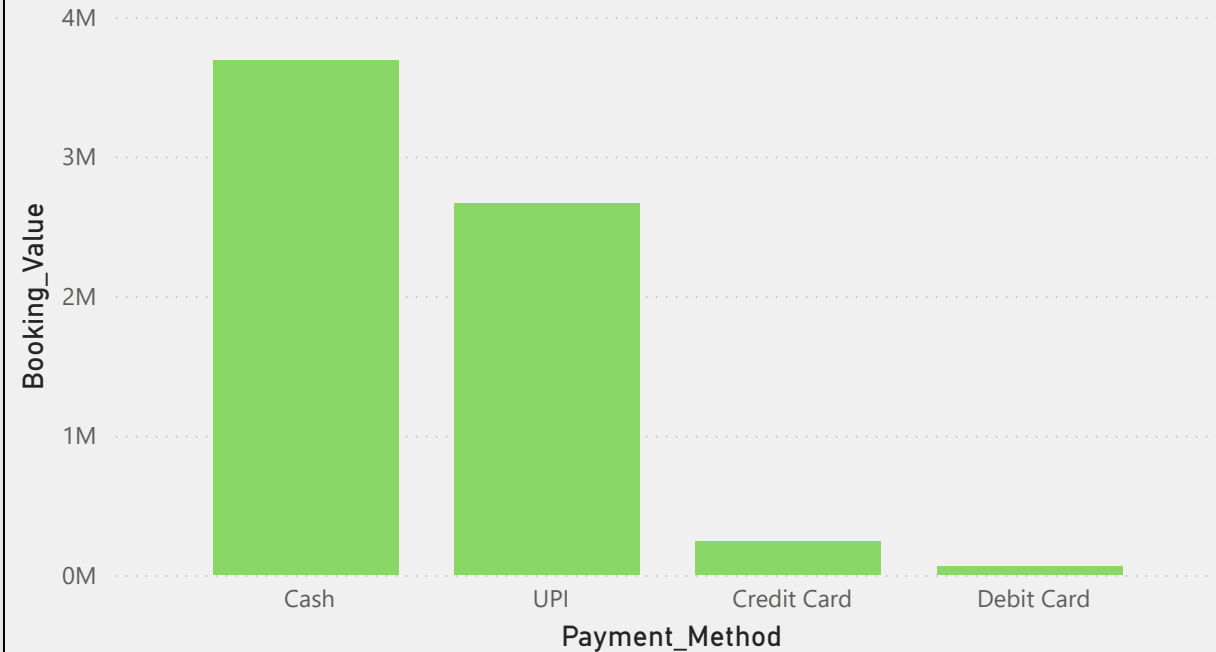


Cancellation



Ratings

Revenue by Payment Method



Date

01-07-2024



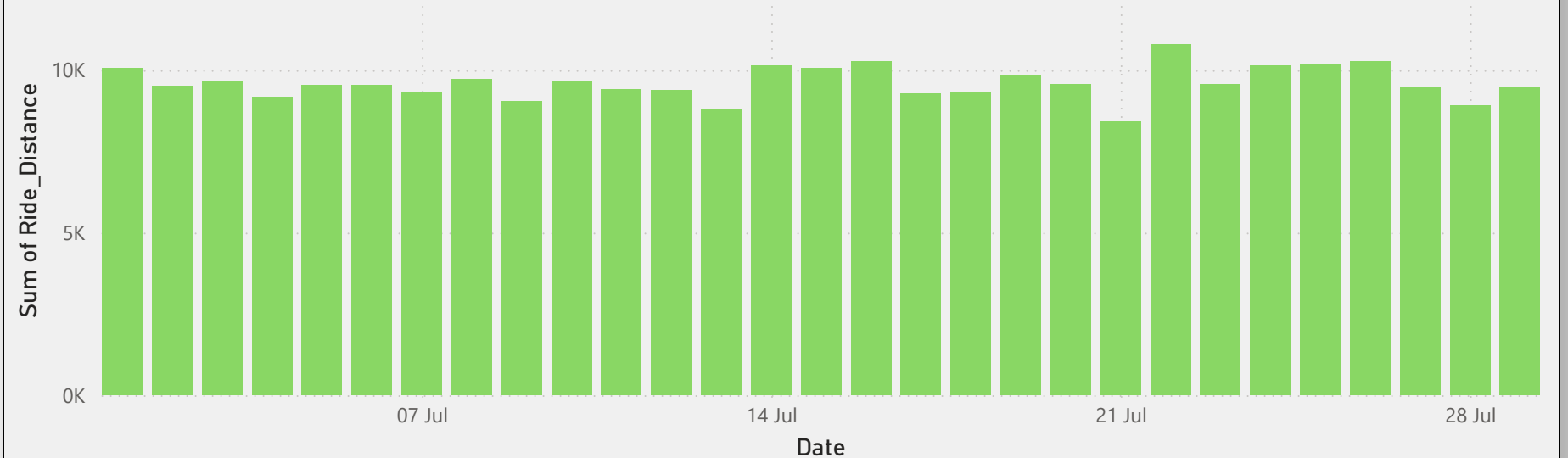
29-07-2024



Top 5 Customers

Customer_ID	Sum of Booking_Value
CID185837	3313
CID307511	3242
CID353074	3269
CID749265	3429
CID836942	3757
Total	17010

Revenue by Payment Method





Overall



Vehicle Type



Revenue



Cancellation



Ratings

Date

01-07-2024



29-07-2024



Total Bookings

19707

Succeeded Bookings

12218

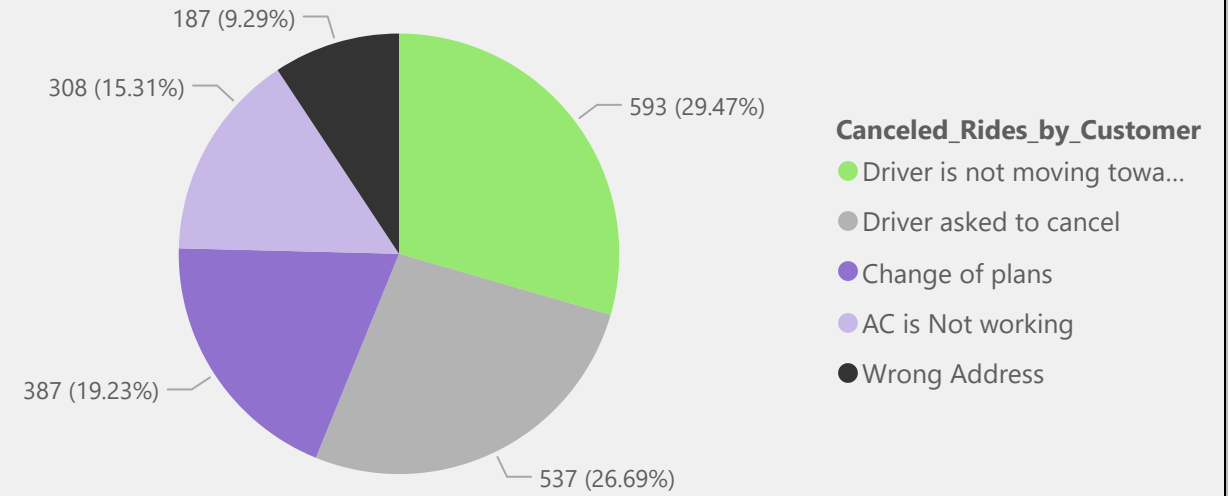
Cancelled Bookings

5534

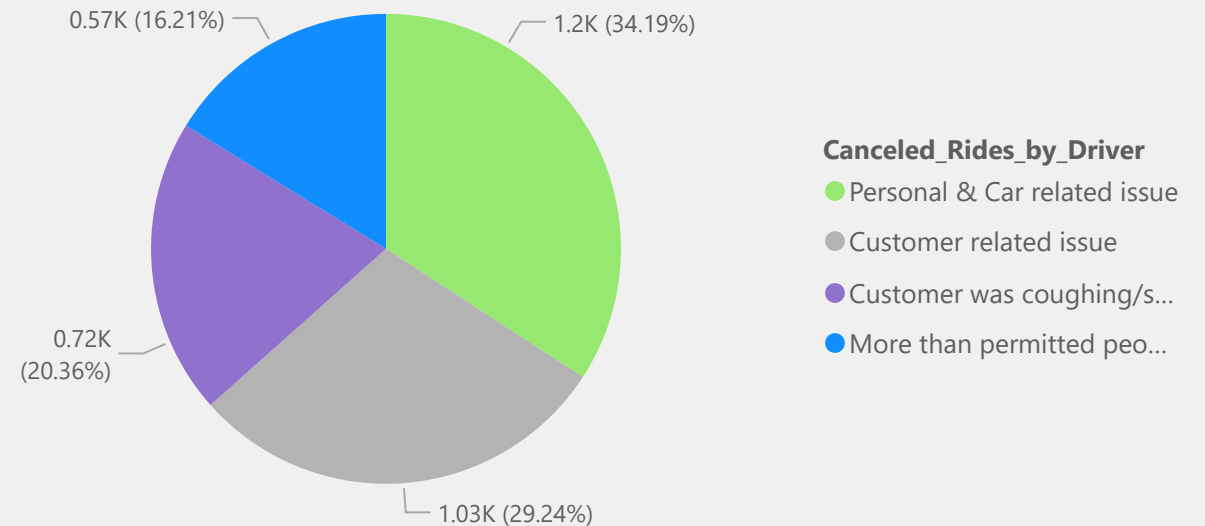
Cancellation Rate

28%

Cancelled Rides by Customers



Cancelled Rides by Drivers





Overall



Vehicle Type



Revenue



Cancellation



Ratings

Date

01-07-2024



29-07-2024



### Driver Ratings

Prime Sedan	Prime SUV	Prime Plus	Mini	Auto	Bike	E-Bike
4.00	4.00	4.01	3.99	3.99	3.99	4.01

### Customer Ratings

Prime Sedan	Prime SUV	Prime Plus	Mini	Auto	Bike	E-Bike
3.99	3.98	4.00	4.02	3.99	3.98	3.99