

blinkit

Indis's Last Minutes App

Filter Panel

Outlet Location

All

Item Type

All

Outlet Size

All



\$1.20M

TOTAL SALES



\$141

AVG SALES



8523

NO OF ITEMS



3.9

RATINGS



Total Sales

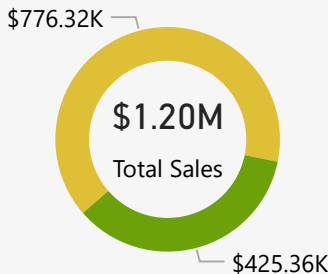
Avg Sales

No_Of_Items

Rating

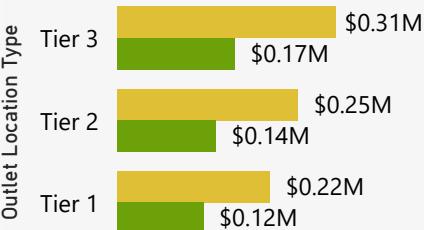
FAT CONTENT

Low Fat Regular

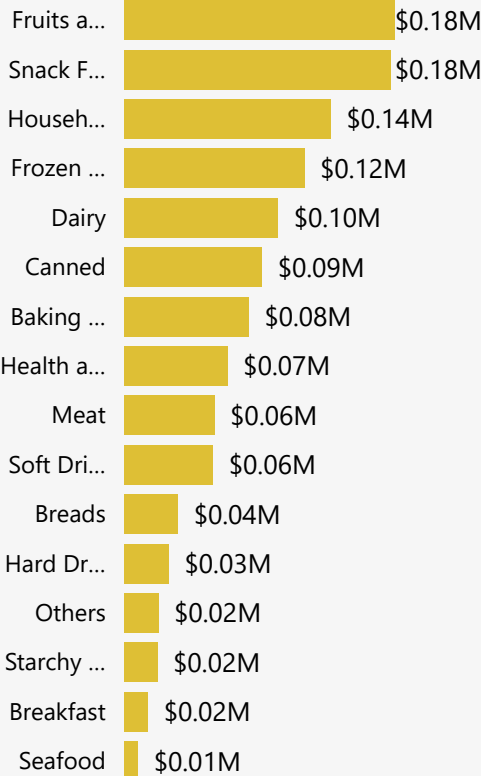


FAT BY OUTLET

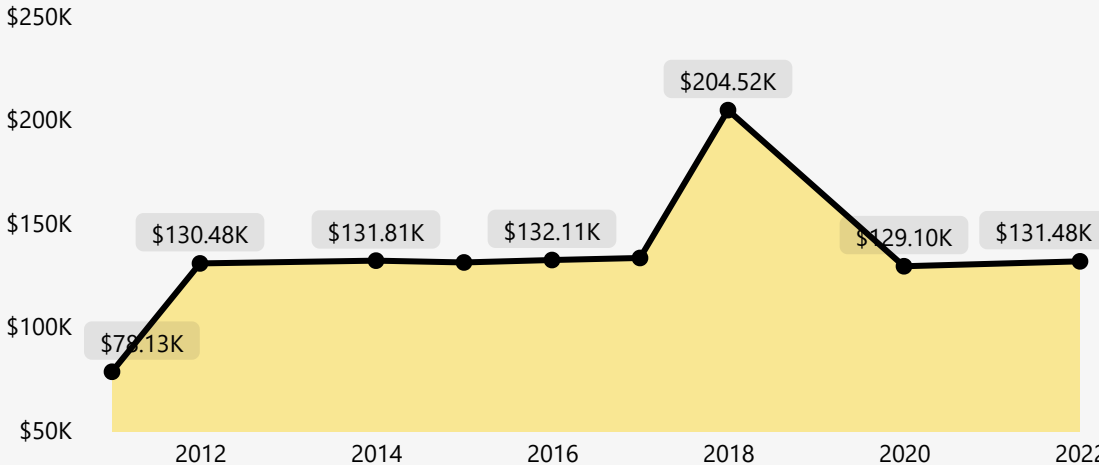
Low Fat Regular



ITEM TYPE

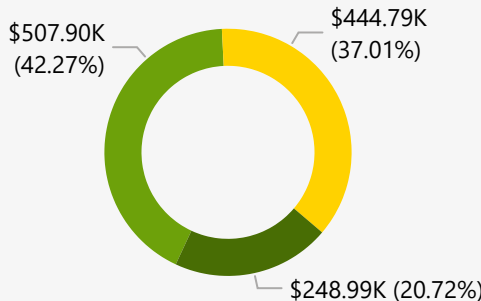


OUTLET LOCATION

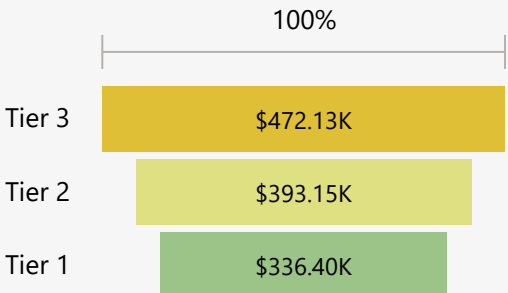


OUTLET SIZE

Medium Small High



OUTLET LOCATION



Outlet Type	Total Sales	No_Of_Items	Avg Sales	Avg Rating	Item Visibility
Supermarket Type1	\$787.55K	5577	\$141	3.92	0.06
Grocery Store	\$151.94K	1083	\$140	3.93	0.10
Supermarket Type2	\$131.48K	928	\$142	3.93	0.06
Supermarket Type3	\$130.71K	935	\$140	3.91	0.06