

# SUPER STORE SALES DASHBOARD

Region

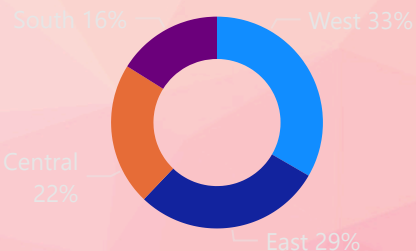
Central

East

South

West

## Sum of Sales by Region



QUANTITY

22K

SALES

1.57M

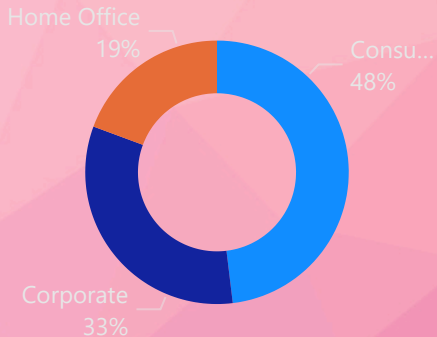
PROFIT

175.26K

AVG DELIVERY

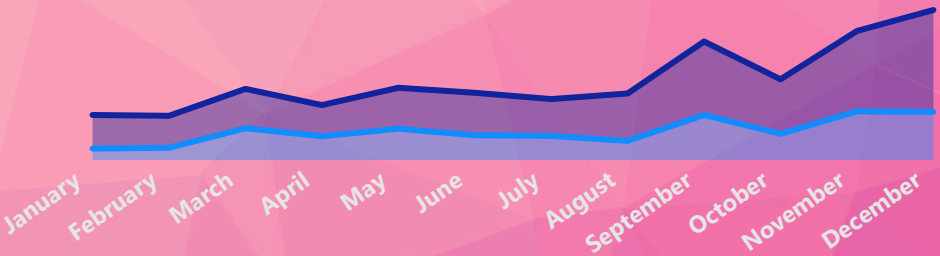
3.93

## Sum of Sales by Segment

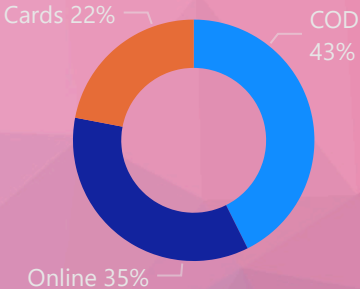


## Monthly Sales By YoY

Year ● 2019 ● 2020

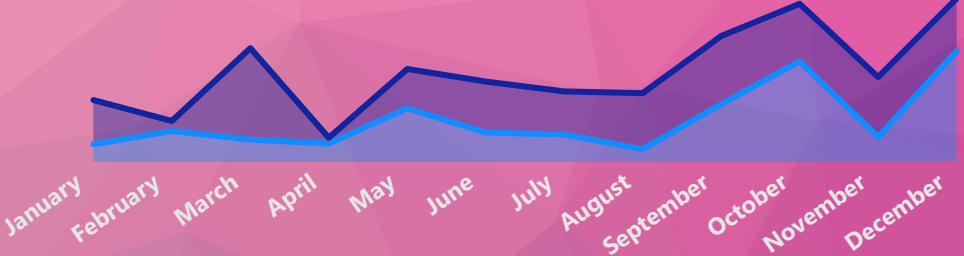


## Sum of Sales by Payment Mode



## Profit by Month YoY

Year ● 2019 ● 2020



## Sales by Category

Office Supplies

0.64M

Technology

0.47M

Furniture

0.45M

## Sales by Ship mode



[See details](#)

## Sales by Subcategory

Phones

0.20M

Chairs

0.18M

Binders

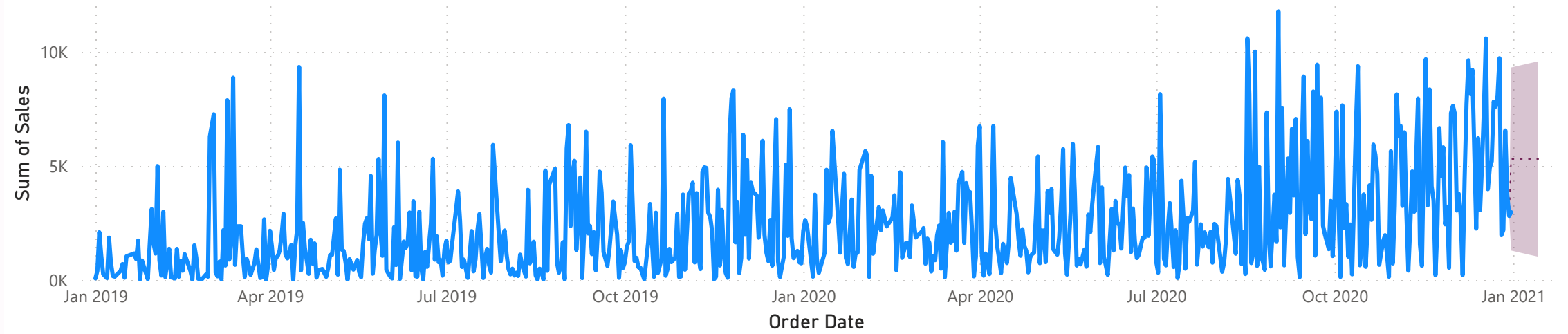
0.17M

0.0M

0.1M

0.2M

Sum of Sales by Order Date



Sum of Sales by Order Date

