

Sales Report

YEAR

All

Country

All

Region

All

Market

All

Total Sales

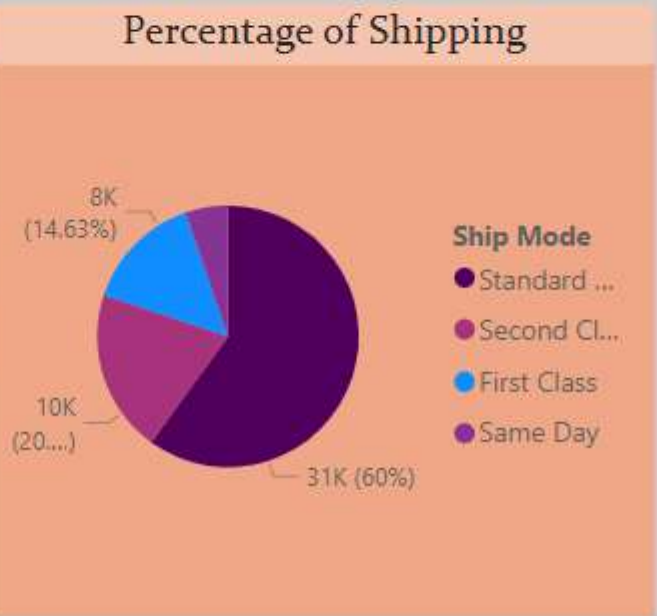
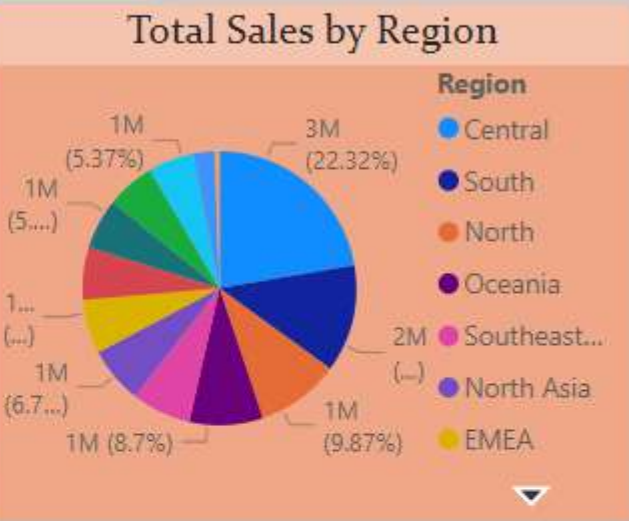
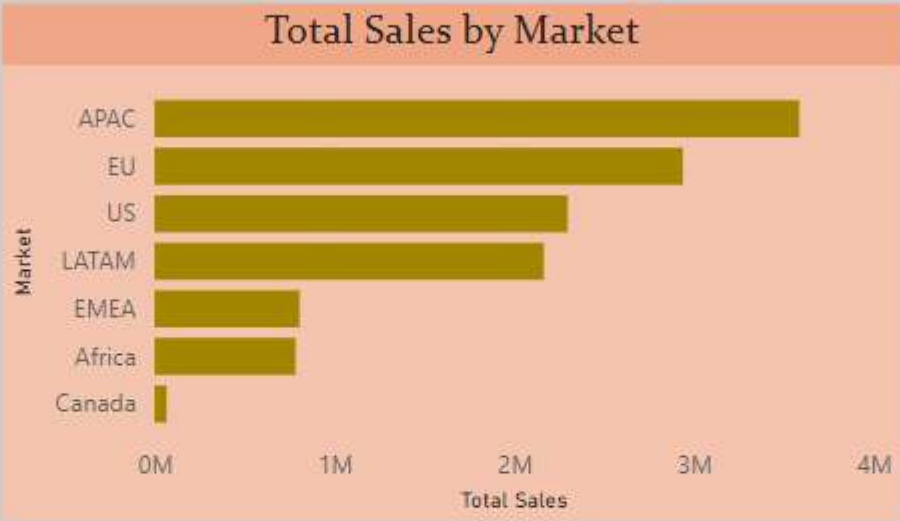
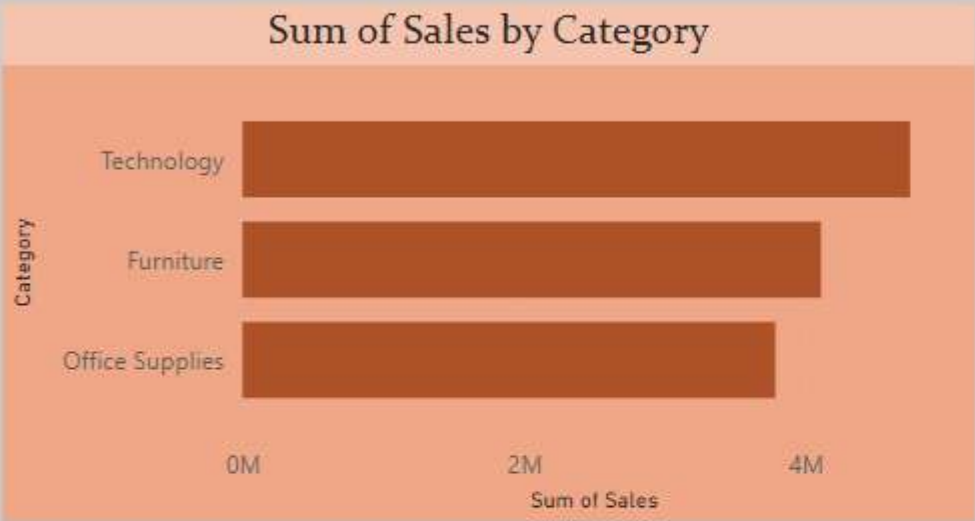
12.64M

Total Profit

1.47M

Orders

51290



NEXT

Back

⬅

Total Profit

1.47M

Orders

51290

Returns

1173

Total Sales

12.64M

Year	Quarter	Month	Total Profit	Order count
2011	Qtr 1	January	8,347.20	384
2011	Qtr 1	February	12,459.16	397
2011	Qtr 1	March	13,654.24	482
2011	Qtr 2	April	12,934.36	574
2011	Qtr 2	May	11,691.47	578
2011	Qtr 2	June	22,294.52	857
2011	Qtr 3	July	7,590.70	565
2011	Qtr 3	August	25,762.79	829
2011	Qtr 3	September	32,069.85	989
2011	Qtr 4	October	26,847.69	856
2011	Qtr 4	November	32,914.98	1072
2011	Qtr 4	December	37,063.99	1246
2012	Qtr 1	January	13,943.80	650
2012	Qtr 1	February	15,959.18	445
2012	Qtr 1	March	17,908.54	615
2012	Qtr 2	April	14,271.85	648
2012	Qtr 2	May	32,980.96	830
2012	Qtr 2	June	29,003.83	1084
Total			14,67,457.29	51290

Customer Details		
Customer ID	Customer Name	Country
AA-10315	Alex Avila	Australia
AA-10315	Alex Avila	France
AA-10315	Alex Avila	Germany
AA-10315	Alex Avila	India
AA-10315	Alex Avila	Mexico
AA-10315	Alex Avila	Philippines
AA-10315	Alex Avila	Spain
AA-10315	Alex Avila	United Kingdom
AA-10315	Alex Avila	United States
AA-10375	Allen Arnold	Afghanistan
AA-10375	Allen Arnold	Argentina
AA-10375	Allen Arnold	Australia
AA-10375	Allen Arnold	France
AA-10375	Allen Arnold	Haiti
AA-10375	Allen Arnold	India
AA-10375	Allen Arnold	Italy
AA-10375	Allen Arnold	Mexico
AA-10375	Allen Arnold	New Zealand
AA-10375	Allen Arnold	Peru
AA-10375	Allen Arnold	United States

Min Profit

-6.6K

Max Profit

8.40K

Ship Mode	No.Customers
First Class	7505
Same Day	2701
Second Class	10309
Standard Class	30775
Total	51290