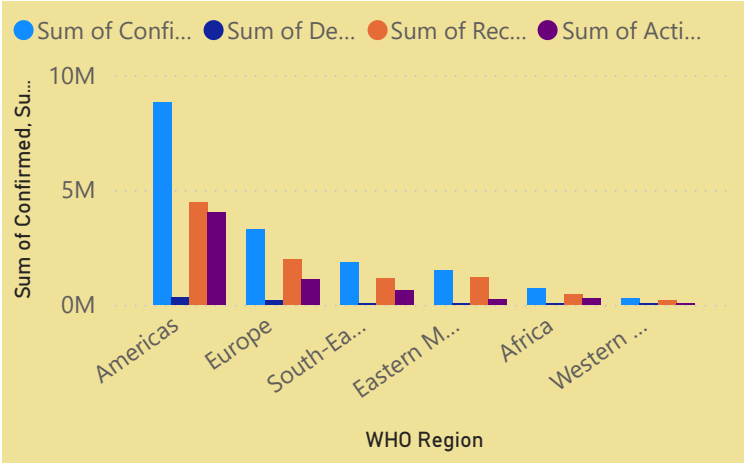
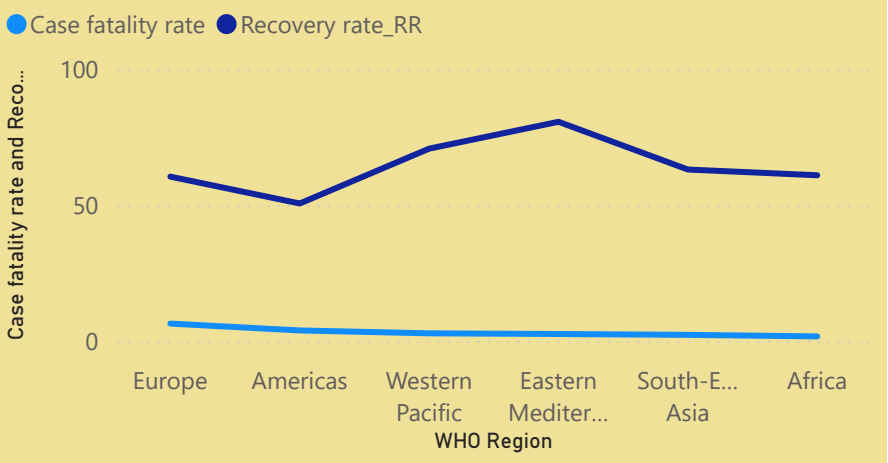


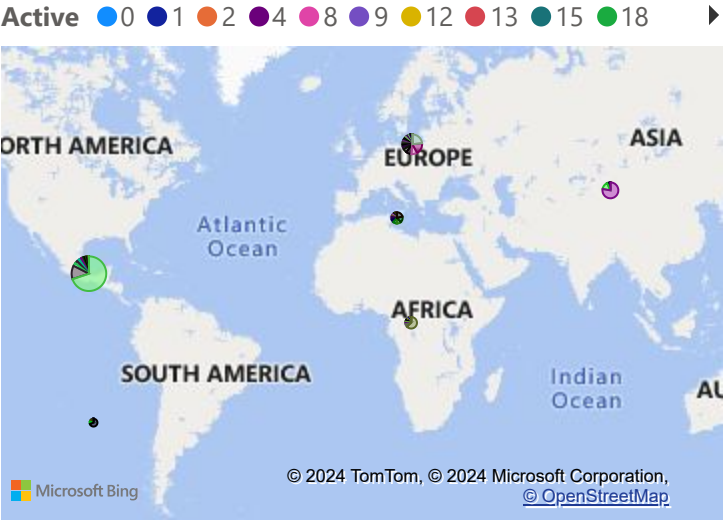
Region-Wise Comparison of Confirmed,death ,recovered and Active case



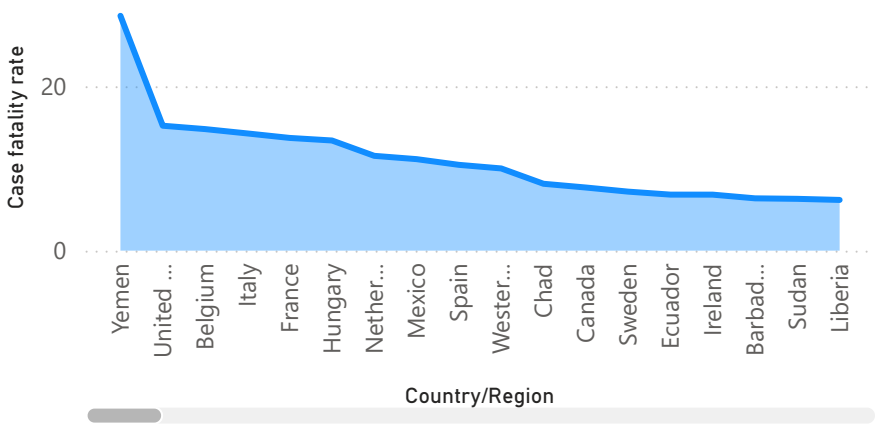
Case fatality rate and Recovery rate_RR by WHO Region



Region wise active Cases



Case fatality rate by Country/Region

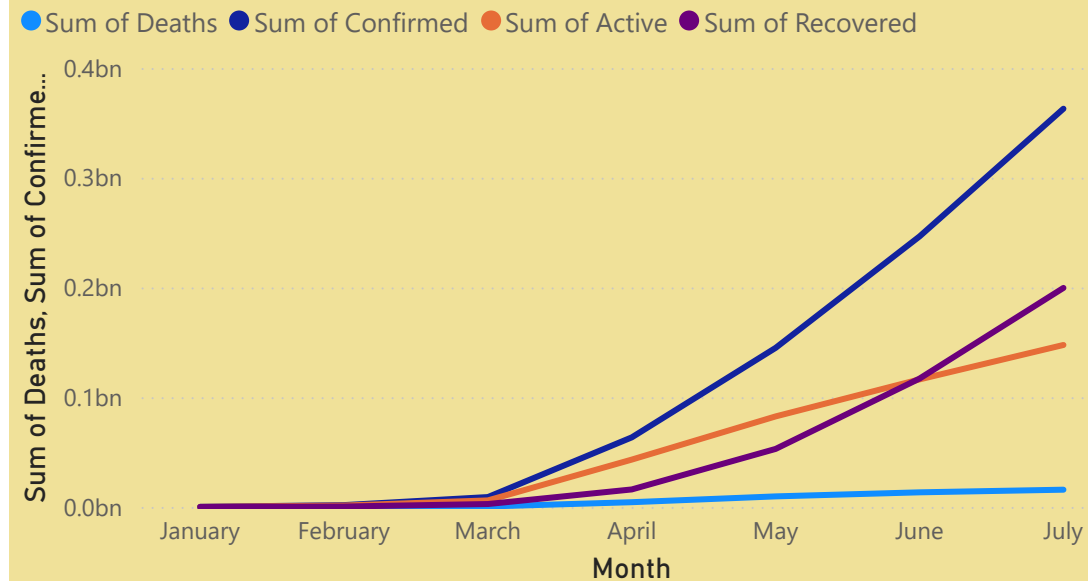


Month	Africa	Americas	Eastern Mediterranean	Europe	South-East Asia	Western Pacific	Total
January	0	50	12	58	84	36603	36807
February	7	547	1799	5336	599	1244605	1252893
March	25714	1218223	397305	3532625	33216	753759	5960842
April	262287	19510385	1690836	20184713	585749	902458	43136428
May	1048391	45531677	4776560	27174553	2809835	1162941	82503957
June	2777863	68191922	8932891	27839524	7457846	1032420	116232466
July	6043857	91379654	8308757	27669869	12742575	1447245	147591957
Total	10158119	225832458	24108160	106406678	23629904	6580031	396715350

WHO Region

- ☐ Africa
- ☐ Americas
- ☐ Eastern Mediterranean
- ☐ Europe
- ☐ South-East Asia
- ☐ Western Pacific

Sum of Deaths, Sum of Confirmed, Sum of Active and Sum of Recovered by Month



Sum of TotalTests and Sum of TotalCases by Continent

