

# HR ANALYSIS EMPOWER360

ANWAAR RAAFAT



EMPOWER360



Overview

Active

Terminated

200

Total Employees

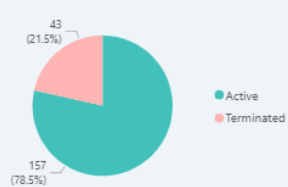
157

Active Employees

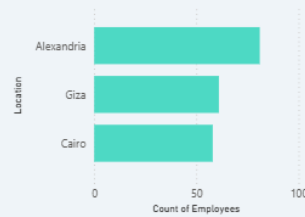
43

Terminated Employees

Count of EmployeeID by EmploymentStatus



Distribution of Employees by Location



Female



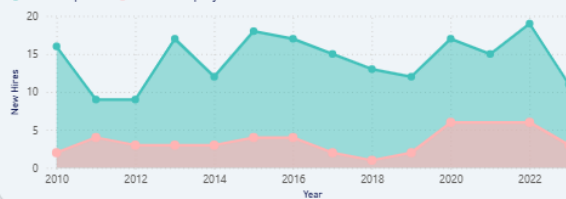
Male



Manager

- ☐ CEO
- ☐ Mariam Yous
- ☐ Mohamed Said
- ☐ Mona Lotfy
- ☐ Sarah Ahmed

New Hires per Year Terminations per year



Active Terminated





EMPOWER360

Overview

Active

Terminated

21.91

Average of OvertimeHours

15.23

Average of TrainingHours

2.98

Average of PerformanceRating

5.70

Average of SickDays

Distribution of Employees by Location

Female

Male

Manager

☐ CEO

☐ Mariam Yous

☐ Mohamed Said

☐ Mona Lotfy

☐ Sarah Ahmed

Location

Giza

Alexandria

Cairo

Count of Employees

Count of EmployeeID by Department and EmploymentStatus

EmploymentStatus Terminated

Count of Employees

IT

Finance

Sales Department

HR

Marketing

Department	Average of GrossSalary	Average of NetSalary	Average of BaseSalary	Average of Deductions
IT	3952.23	3,648.70	2656.08	303.53
HR	3614.40	3,318.10	2754.40	296.30
Marketing	3562.75	3,299.30	2675.25	263.46
Finance	3784.17	3,526.92	2888.33	257.25
Sales	3781.00	3,532.97	2486.56	248.03
Total	3793.98	3,519.55	2698.63	274.43