

# ELBRIT DASHBOARD

## Total Sales Metrics

₹ 270.16M

Total Primary Sales

-₹ 6.55M

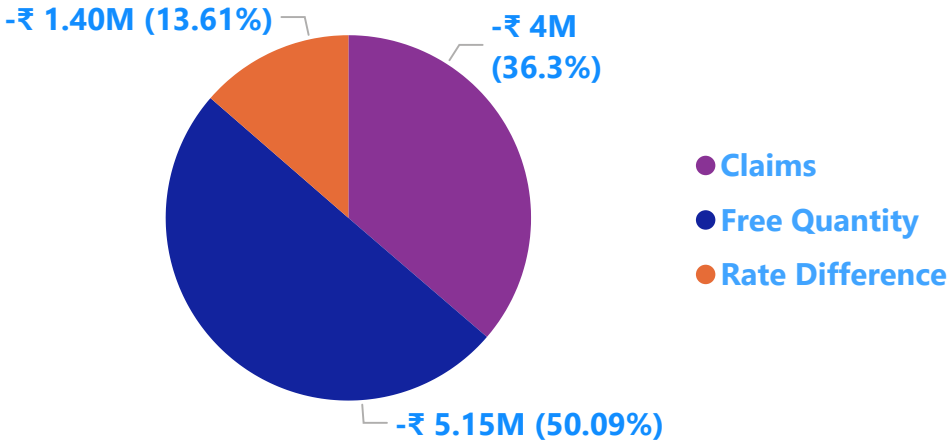
Total Sales Return

-₹ 1.05M

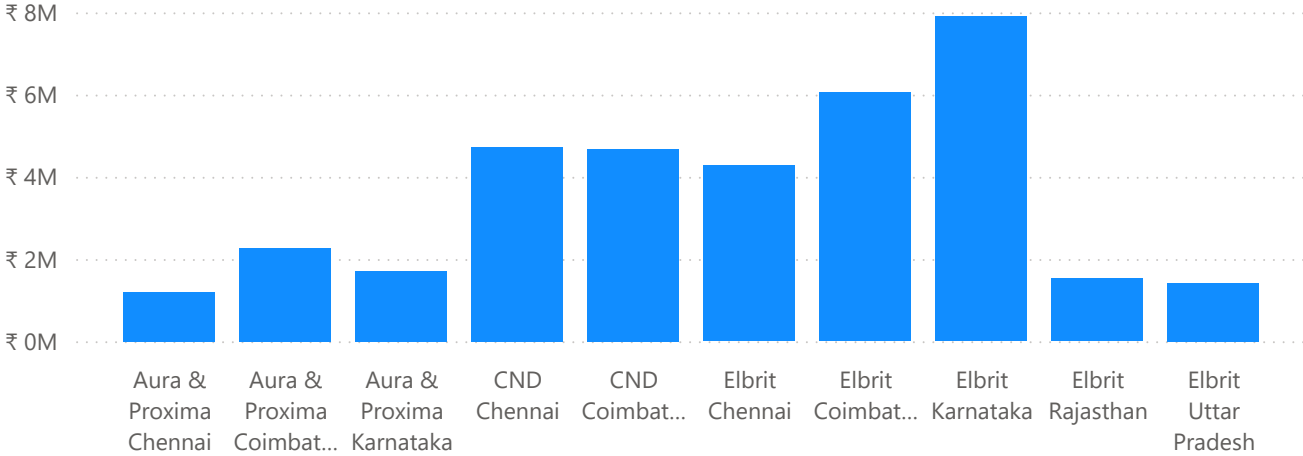
Total Breakage

-₹ 7.15M

Total Against Expiry



## Top 10 Sales Team



## Forecast Value of October

₹ 42.65M

Primary Sales

-₹ 2.36M

Sales Return

-₹ 59.29K

Breakage

-₹ 1.58M

Sum of Against Expiry

## Forecast Value of November

₹ 41.96M

Primary Sales

-₹ 2.72M

Sales Return

-₹ 25.63K

Breakage

-₹ 1.69M

Against Expiry

# ELBRIT DASHBOARD

April

August

July

June

May

September

Head Quaters

All

Item Name

All

Customer

All

Sales Team

All

Return for Reason

All

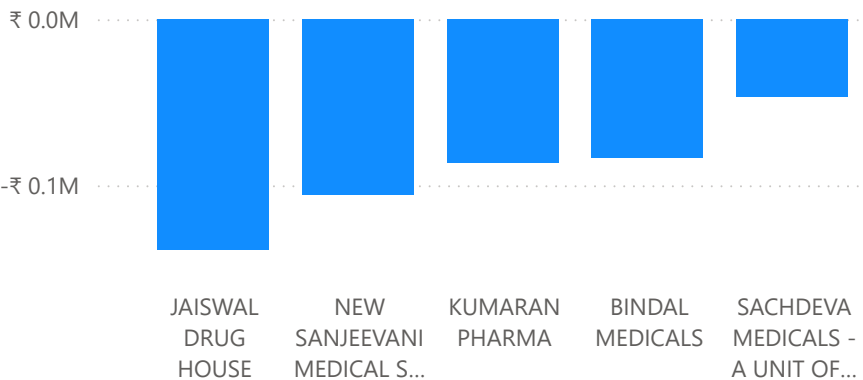
₹ 270.16M

Sum of Primary Sales

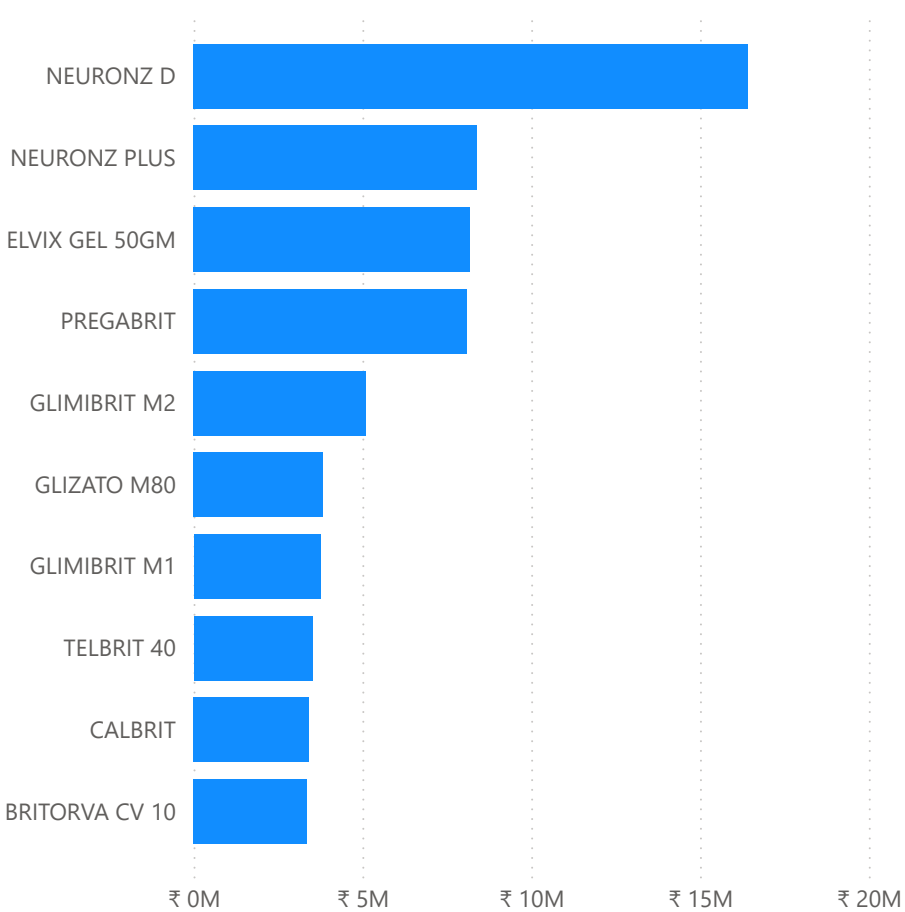
-0.38928%

% Breakage

Top 5 Customers



Top 10 Products



Returns % due to Expiry

