


SEED COLLECTION



NURSERY



PLANTING

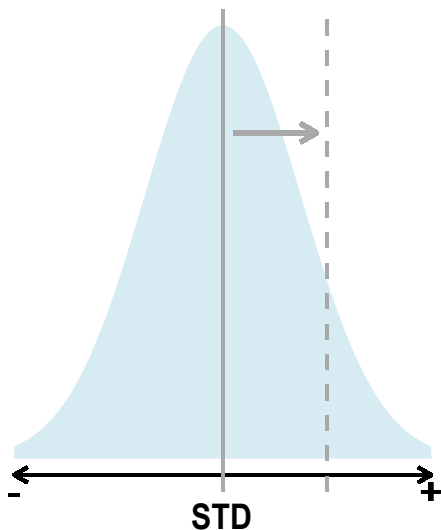


**Seed Transfer Distance**

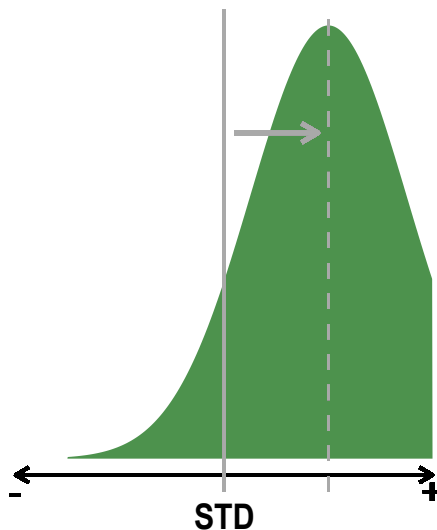
(Planting site - Seed collection site)



Expected implementation



Expected seedling performance



*Seedling survival under future drier conditions will be higher when trees are planted in higher-elevation/wetter sites than the conditions of their seed collection site.*