



Menu

Summary

Details

Overview

Purpose

All

▼

Grade

All

▼

State

All

▼

<div>Total_Loan_Applications</div> <div>38.6K</div> <div>MTD 4.3K</div> <div>MOM 6.9%</div>	<div>Total_Funded_Amount</div> <div>\$435.8M</div> <div>MTD 54.0M</div> <div>MOM 13.04%</div>	<div>Total_Received_Amount</div> <div>\$473.1M</div> <div>MTD \$58.1M</div> <div>MOM 15.8%</div>	<div>AVG Interest Rate</div> <div>12.05%</div> <div>MTD 12.4%</div> <div>MOM 3.5%</div>	<div>AVG DTI</div> <div>13.3%</div> <div>MTD 13.7%</div> <div>MOM 2.7%</div>
---	---	--	---	--

Good Loan Issued

86.2%

Good Loan Applications

33K

Good Loan Funded Amount

\$370.2M

Good Loan Total Received

\$435.8M

Bad Loan Issued

13.8%

Bad Loan Applications

5K

Bad Loan Funded Amount

\$65.5M

Bad Loan Total Received

\$37.3M

Loan Status

loan_status	Total Loan Applications	Total Funded Amount	Total Received Amount	MTD_Total_Funded_Amount	MTD_Received_Amount	AVG_Interest_Rate	AVG_DTI
Current	1098	\$18,866,500	\$24,199,914	3946625	\$4,934,318	15.10%	14.72%
Charged Off	5333	\$65,532,225	\$37,284,763	8732775	\$5,324,211	13.88%	14.00%
Fully Paid	32145	\$351,358,350	\$411,586,256	41302025	\$47,815,851	11.64%	13.17%
Grand Total	38576	\$435,757,075	\$473,070,933	53981425	\$58,074,380	12.05%	13.33%



Menu

Summary

Details

Overview

Good Loan v Bad Loan

All

Grade

All

State

All

Total\_Loan\_Application

38.6K

MTD  
4.3K

MOM  
6.9%

Total\_Funded\_Amount

\$435.8M

MTD  
54.0M

MOM  
13.04%

Total\_Received\_Amount

\$473.1M

MTD  
\$58.1M

MOM  
15.8%

AVG Interest Rate

12.05%

MTD  
12.4%

MOM  
3.5%

AVG DTI

13.3%

MTD  
13.7%

MOM  
2.7%

Id	Purpose	Home_Ownership	Grade	Sub-Grade	Issue_Date	Interest_Rate	Funded Amount	Sum of Installment	Amount Received
54734	Debt consolidation	RENT	B	B4	9 August, 2021	11.89%	\$25,000.0	\$829.1	\$29,3
55742	credit card	RENT	B	B5	8 May, 2021	10.71%	\$7,000.0	\$228.2	\$8,2
57245	Debt consolidation	OWN	C	C2	10 March, 2021	13.11%	\$1,200.0	\$40.5	\$1,4
57416	Debt consolidation	RENT	C	C3	9 November, 2021	13.57%	\$10,800.0	\$366.9	\$13,2
58915	Debt consolidation	RENT	B	B3	8 April, 2021	10.08%	\$7,500.0	\$162.3	\$5,8
59006	credit card	MORTGAGE	C	C5	9 September, 2021	14.26%	\$3,000.0	\$102.9	\$3,7
61390	credit card	MORTGAGE	A	A5	10 February, 2021	7.88%	\$4,000.0	\$125.1	\$4,4
61419	Debt consolidation	RENT	D	D2	10 February, 2021	14.96%	\$5,600.0	\$194.0	\$6,4
62102	Debt consolidation	RENT	B	B1	10 April, 2021	9.88%	\$3,200.0	\$103.1	\$3,4
65426	car	MORTGAGE	B	B1	9 August, 2021	11.14%	\$4,000.0	\$131.2	\$2,7
65640	home improvement	MORTGAGE	C	C2	8 May, 2021	11.34%	\$5,000.0	\$87.2	\$3,1
66431	Debt consolidation	RENT	B	B5	9 February, 2021	12.21%	\$2,525.0	\$84.1	\$3,0
66749	Debt consolidation	MORTGAGE	C	C4	8 December, 2021	13.47%	\$10,625.0	\$360.4	\$12,9
66943	Debt consolidation	RENT	B	B4	10 August, 2021	11.49%	\$2,800.0	\$61.6	\$3,1
66964	Debt consolidation	MORTGAGE	D	D3	8 June, 2021	13.24%	\$7,500.0	\$253.6	\$9,1
67503	Debt consolidation	MORTGAGE	A	A4	9 October, 2021	8.59%	\$10,000.0	\$316.1	\$11,2
68163	small business	MORTGAGE	A	A3	10 February, 2021	7.14%	\$3,000.0	\$92.8	\$3,3

BANK LOAN REPORT | OVERVIEW



Menu

Summary

Details

Overview

Select Measure

Total loan Applic... ▾

Good Loan v Bad Loan

All ▾

Grade

All ▾

State

All ▾

Total\_Loan\_Application

38.6K

MTD  
4.3K

MOM  
6.9%

Total\_Funded\_Amount

\$435.8M

MTD  
54.0M

MOM  
13.04%

Total\_Received\_Amount

\$473.1M

MTD  
\$58.1M

MOM  
15.8%

AVG Interest Rate

12.05%

MTD  
12.4%

MOM  
3.5%

AVG DTI

13.3%

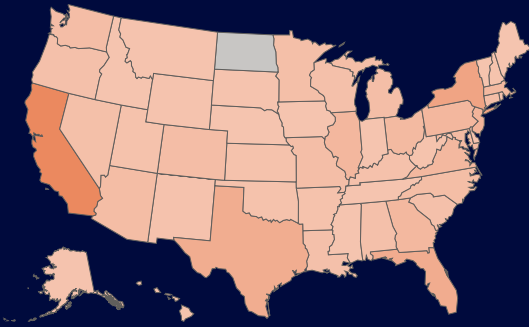
MTD  
13.7%

MOM  
2.7%

Total loan Applications by month\_name

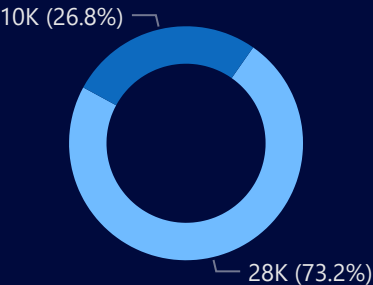


Total loan Applications by State




Total loan Applications by Term

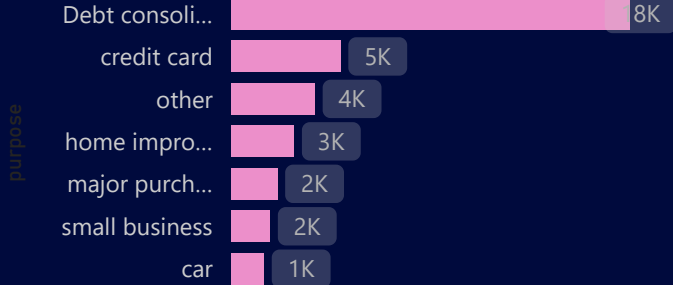
36 months 60 months



Total loan Applications by emp\_length



Total loan Applications by purpose



Total loan Applications by Home\_ownership

