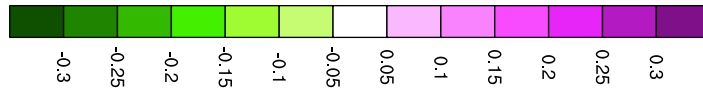
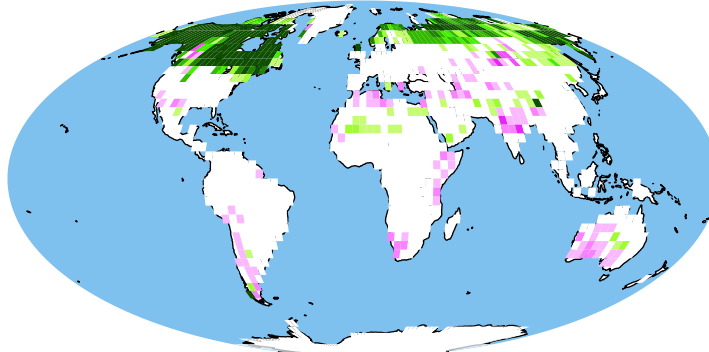


0		16	32	48	64	80	96	112	128
1		17	33	49	65	81	97	113	129
2		18	34	50	66	82	98	114	130
3		19	35	51	67	83	99	115	131
4		20	36	52	68	84	100	116	132
5		21	37	53	69	85	101	117	133
6		22	38	54	70	86	102	118	134
7		23	39	55	71	87	103	119	135
8		24	40	56	72	88	104	120	136
9		25	41	57	73	89	105	121	137
10		26	42	58	74	90	106	122	138
11		27	43	59	75	91	107	123	139
12		28	44	60	76	92	108	124	
13		29	45	61	77	93	109	125	
14		30	46	62	78	94	110	126	
15		31	47	63	79	95	111	127	

change in cover fraction: 8K-0K [kg/m2]

desert fraction: 8K-0K []

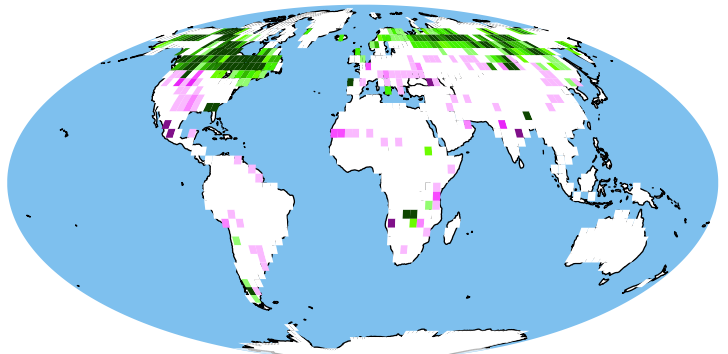
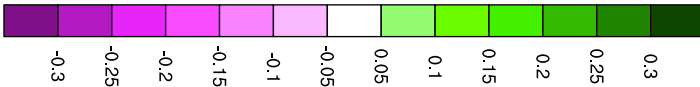
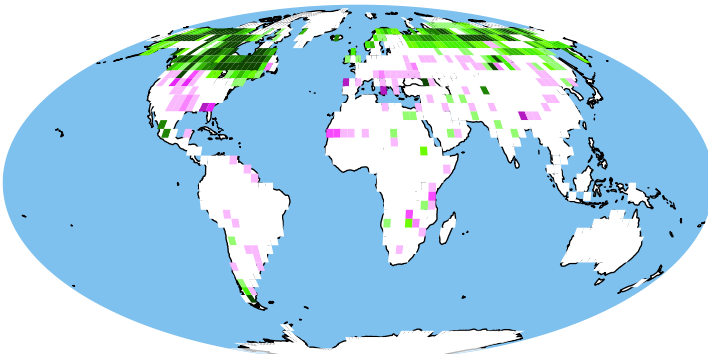
[]



woody fraction: 8K-0K []

[] tree fraction: 8K-0K []

[]



shrubs fraction: 8K-0K []

[] grass fraction: 8K-0K []

[]

