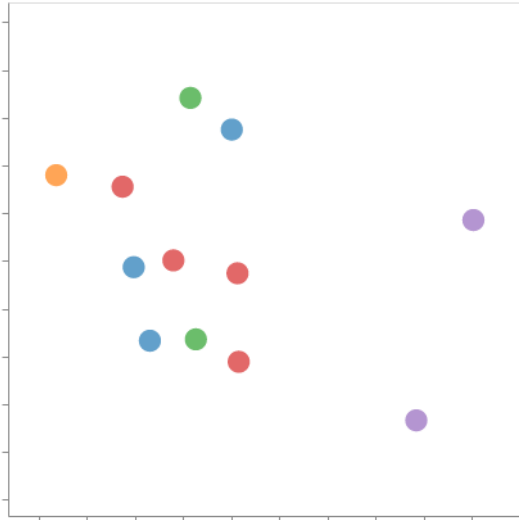


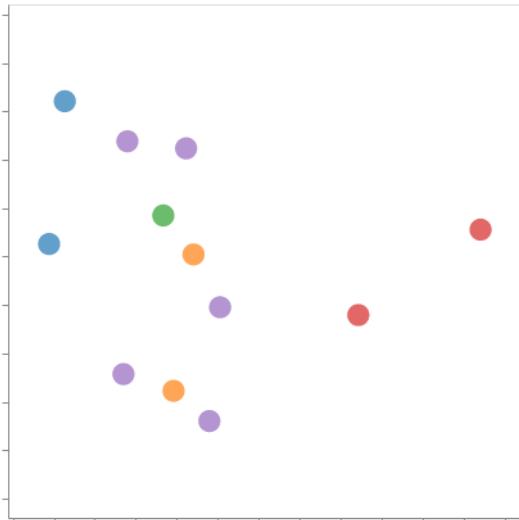
Task:retrieve_value Encoding:color_nominal



EncQA Question: How many Purple circles are present?

Formatted Text Prompt: Answer using only a single number.

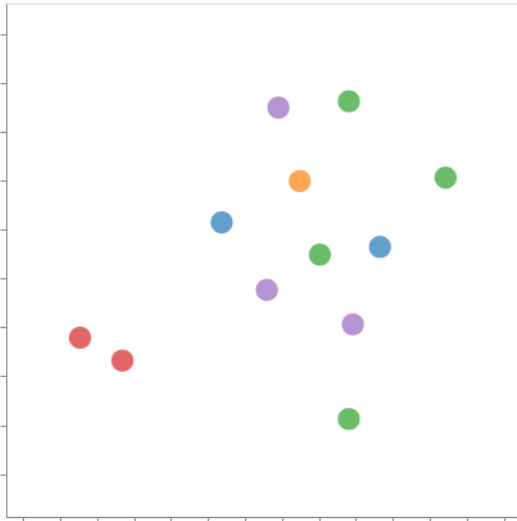
How many Purple circles are present?



EncQA Question: How many Blue circles are present?

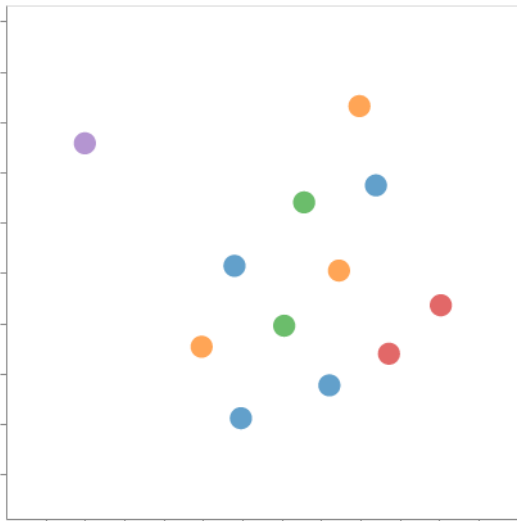
Formatted Text Prompt: Answer using only a single number.

How many Blue circles are present?



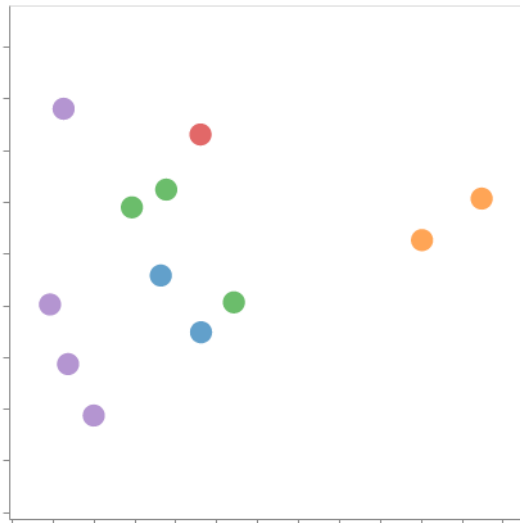
EncQA Question: How many Green circles are present?

Formatted Text Prompt: Answer using only a single number.
How many Green circles are present?



EncQA Question: How many Red circles are present?


Formatted Text Prompt: Answer using only a single number.
How many Red circles are present?



EncQA Question: How many Blue circles are present?

Formatted Text Prompt: Answer using only a single number.
How many Blue circles are present?

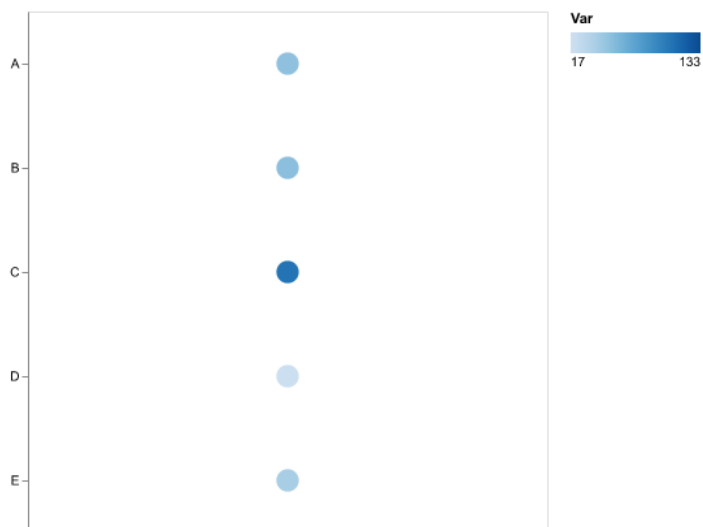
Task:retrieve_value Encoding:color_quantitative



EncQA Question: What is the value of Var at B?

Formatted Text Prompt: Answer using only a single number.

What is the value of Var at B?



EncQA Question: What is the value of Var at A?


Formatted Text Prompt: Answer using only a single number.

What is the value of Var at A?



EncQA Question: What is the value of Var at C?

Formatted Text Prompt: Answer using only a single number.
What is the value of Var at C?



EncQA Question: What is the value of Var at C?

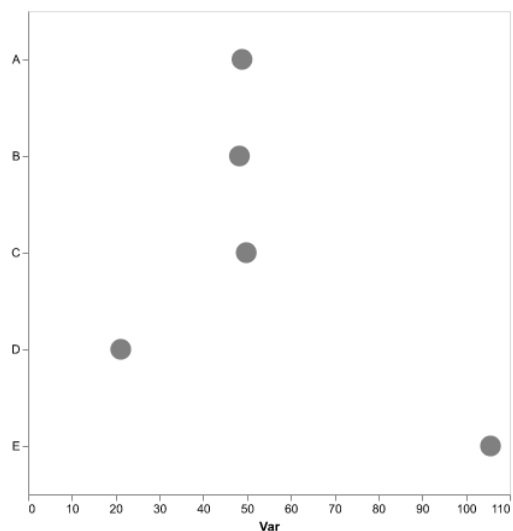
Formatted Text Prompt: Answer using only a single number.
What is the value of Var at C?



EncQA Question: What is the value of Var at E?

Formatted Text Prompt: Answer using only a single number.
What is the value of Var at E?

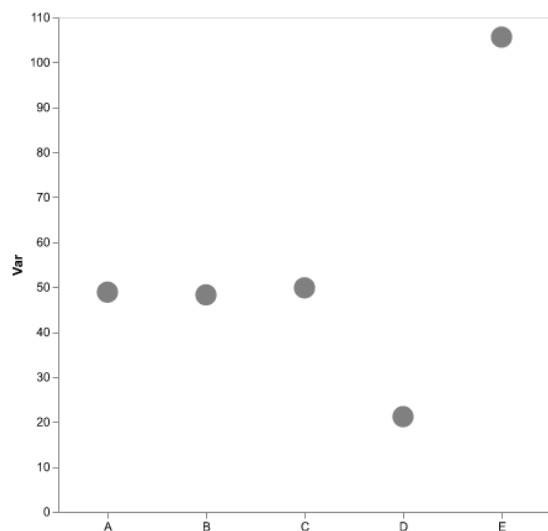
Task:retrieve_value Encoding:position



EncQA Question: What is the value of Var at B?

Formatted Text Prompt: Answer using only a single number.

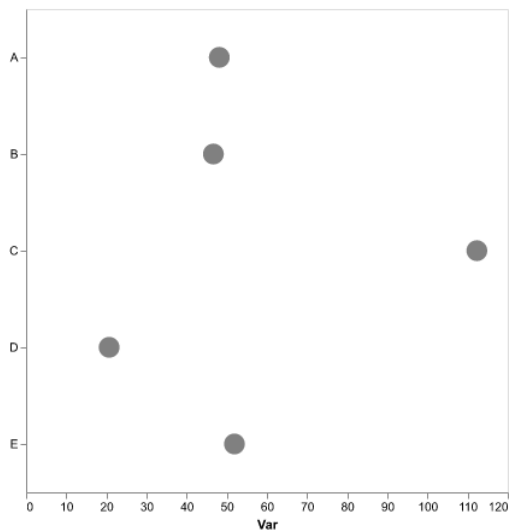
What is the value of Var at B?



EncQA Question: What is the value of Var at B?

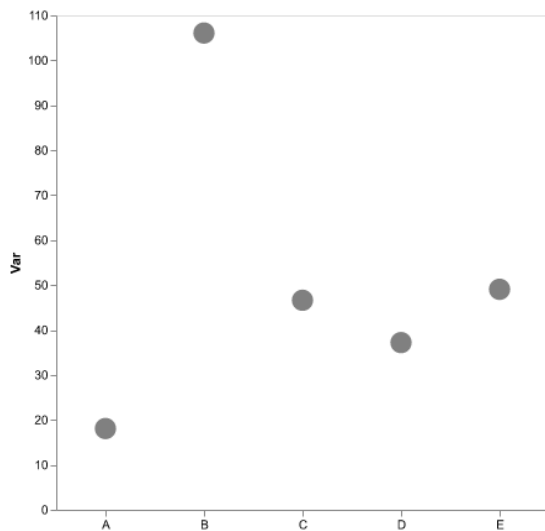
Formatted Text Prompt: Answer using only a single number.

What is the value of Var at B?



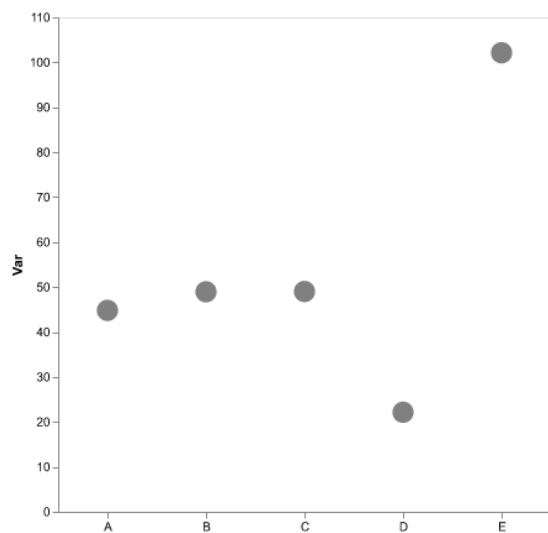
EncQA Question: What is the value of Var at A?

Formatted Text Prompt: Answer using only a single number.
What is the value of Var at A?



EncQA Question: What is the value of Var at E?


Formatted Text Prompt: Answer using only a single number.
What is the value of Var at E?



EncQA Question: What is the value of Var at B?

Formatted Text Prompt: Answer using only a single number.
What is the value of Var at B?


Task:retrieve_value Encoding:area



EncQA Question: What is the value of Var at D?

Formatted Text Prompt: Answer using only a single number.


What is the value of Var at D?



EncQA Question: What is the value of Var at A?


Formatted Text Prompt: Answer using only a single number.

What is the value of Var at A?




EncQA Question: What is the value of Var at C?

Formatted Text Prompt: Answer using only a single number.
What is the value of Var at C?



EncQA Question: What is the value of Var at C?

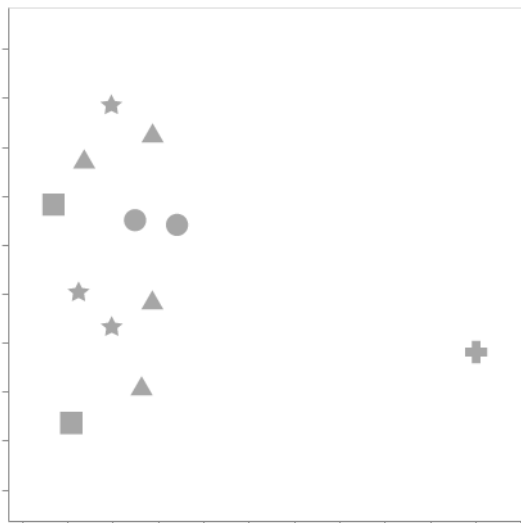
Formatted Text Prompt: Answer using only a single number.
What is the value of Var at C?



EncQA Question: What is the value of Var at E?

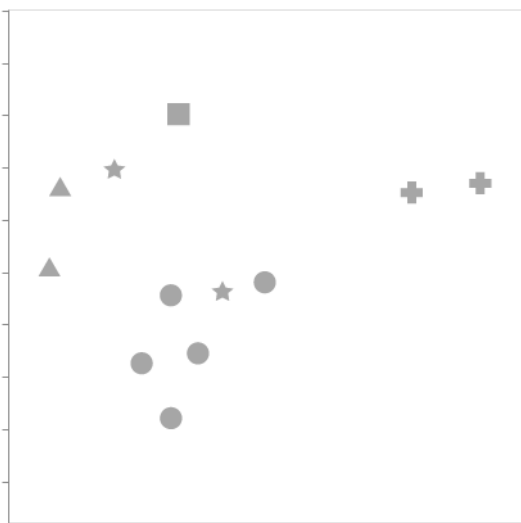
Formatted Text Prompt: Answer using only a single number.
What is the value of Var at E?

Task:retrieve_value Encoding:shape



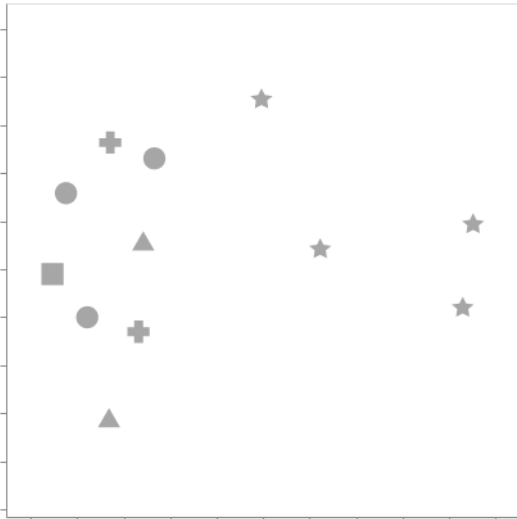
EncQA Question: How many cross shapes are present?

Formatted Text Prompt: Answer using only a single number.
How many cross shapes are present?



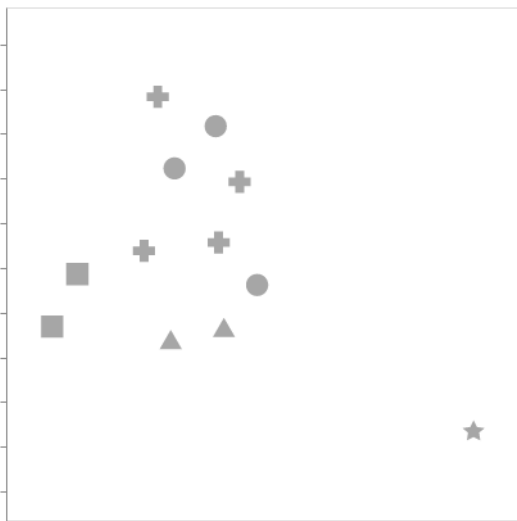
EncQA Question: How many triangle shapes are present?

Formatted Text Prompt: Answer using only a single number.
How many triangle shapes are present?



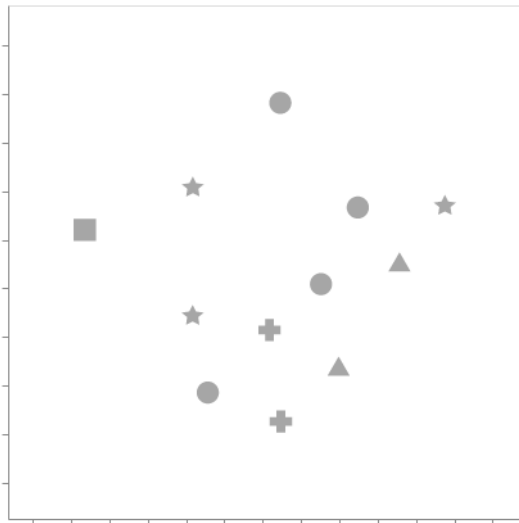
EncQA Question: How many star shapes are present?

Formatted Text Prompt: Answer using only a single number.
How many star shapes are present?



EncQA Question: How many triangle shapes are present?

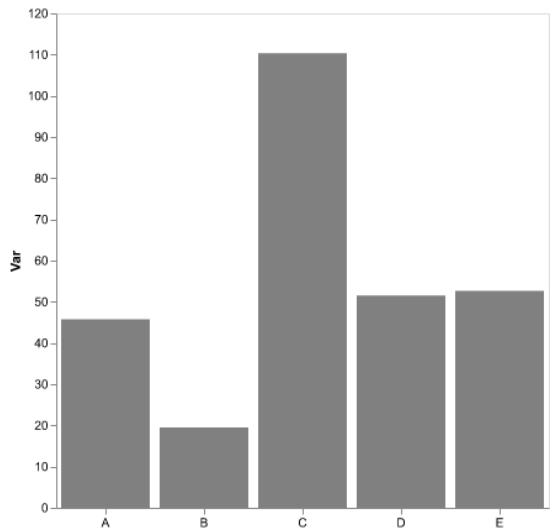
Formatted Text Prompt: Answer using only a single number.
How many triangle shapes are present?



EncQA Question: How many cross shapes are present?

Formatted Text Prompt: Answer using only a single number.
How many cross shapes are present?

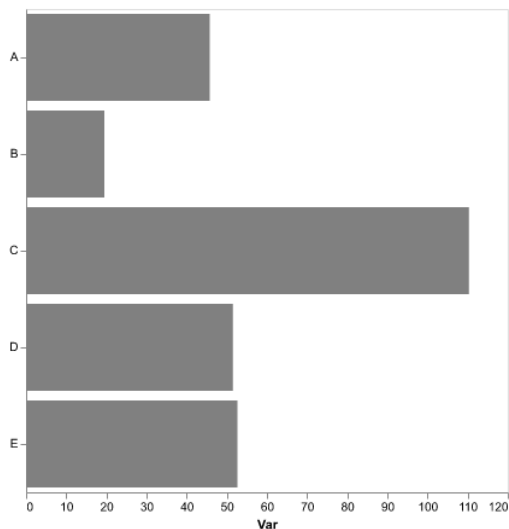
Task:retrieve_value Encoding:length



EncQA Question: What is the value of Var at A?

Formatted Text Prompt: Answer using only a single number.

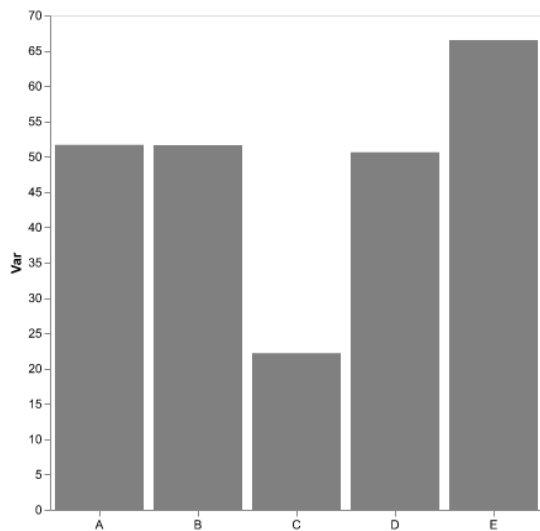
What is the value of Var at A?



EncQA Question: What is the value of Var at E?

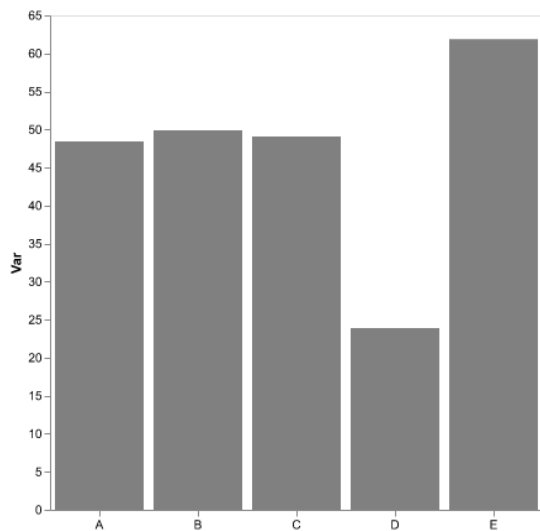
Formatted Text Prompt: Answer using only a single number.

What is the value of Var at E?



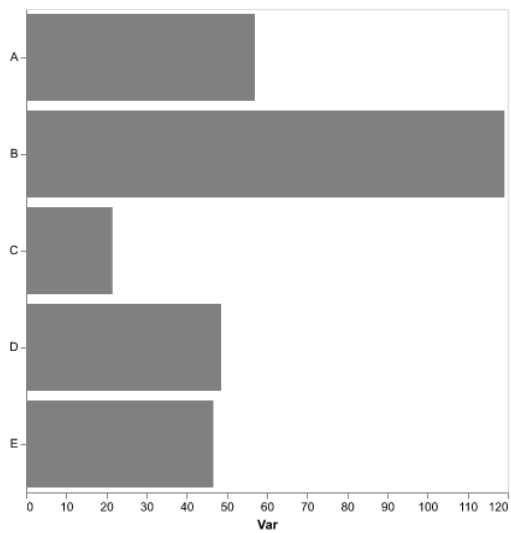
EncQA Question: What is the value of Var at E?

Formatted Text Prompt: Answer using only a single number.
What is the value of Var at E?



EncQA Question: What is the value of Var at C?

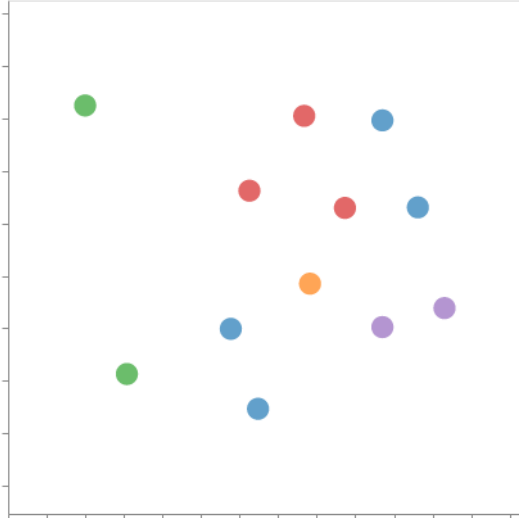
Formatted Text Prompt: Answer using only a single number.
What is the value of Var at C?



EncQA Question: What is the value of Var at A?

Formatted Text Prompt: Answer using only a single number.
What is the value of Var at A?

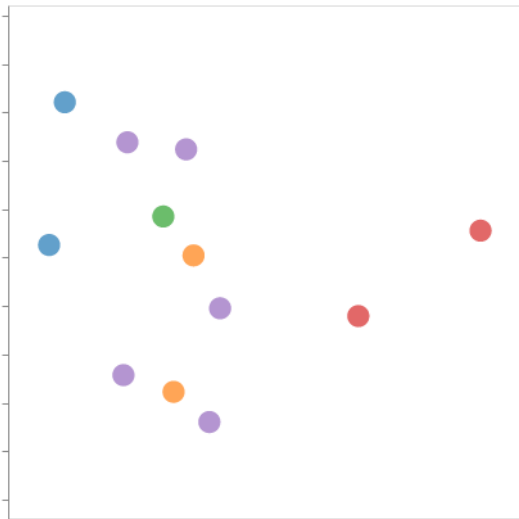
Task:find_extrema Encoding:color_nominal



EncQA Question: which color has the least observations?

Formatted Text Prompt: Answer using only a single word or letter from the options provided.
which color has the least observations?

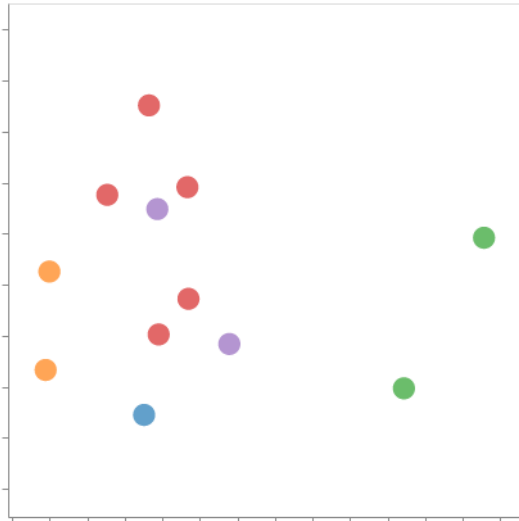
Options: Red, Green, Purple, Orange



EncQA Question: which color has the most observations?

Formatted Text Prompt: Answer using only a single word or letter from the options provided.
which color has the most observations?

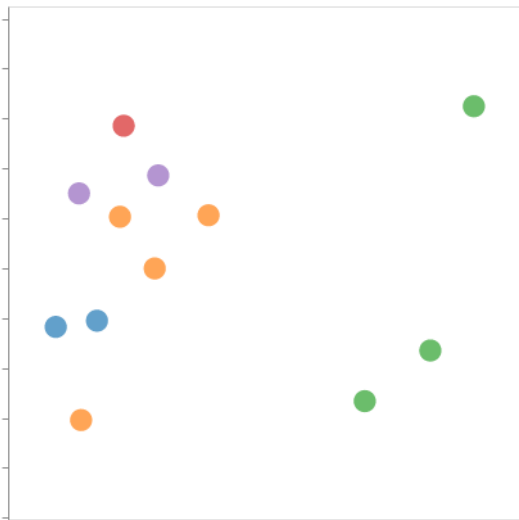
Options: Purple, Green, Red, Blue



EncQA Question: which color has the most observations?

Formatted Text Prompt: Answer using only a single word or letter from the options provided.
which color has the most observations?

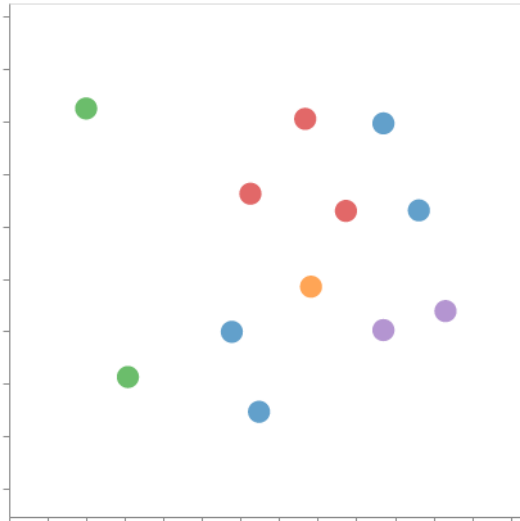
Options: Green, Blue, Orange, Red



EncQA Question: which color has the most observations?

Formatted Text Prompt: Answer using only a single word or letter from the options provided.
which color has the most observations?

Options: Red, Purple, Orange, Green

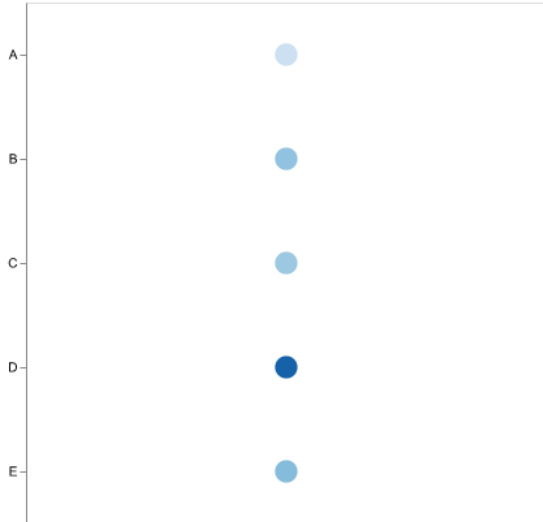


EncQA Question: which color has the most observations?

Formatted Text Prompt: Answer using only a single word or letter from the options provided.
which color has the most observations?

Options: Purple, Red, Blue, Orange

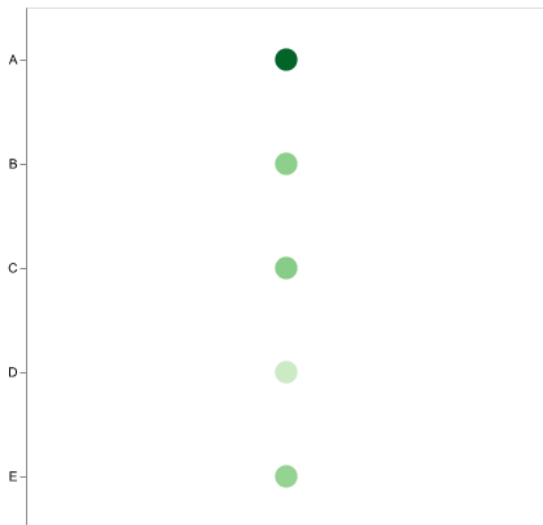
Task:find_extrema Encoding:color_quantitative



EncQA Question: which circle has the lightest color?

Formatted Text Prompt: Answer using only a single word or letter from the options provided.
which circle has the lightest color?

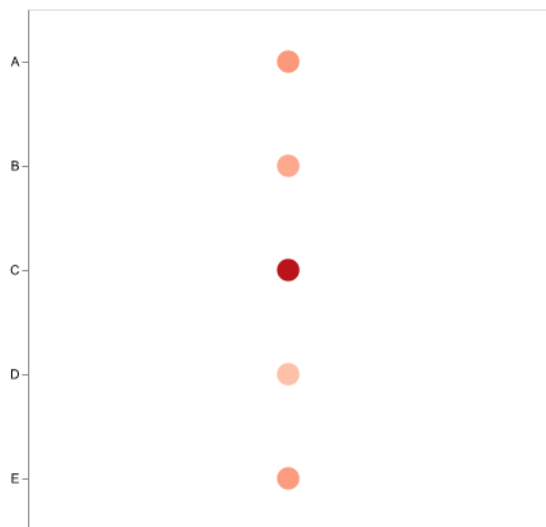
Options: A, E, C, D



EncQA Question: which circle has the lightest color?

Formatted Text Prompt: Answer using only a single word or letter from the options provided.
which circle has the lightest color?

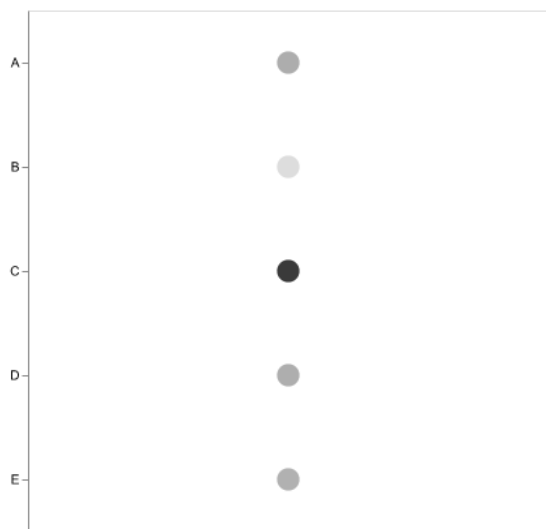
Options: D, A, E, C



EncQA Question: which circle has the darkest color?

Formatted Text Prompt: Answer using only a single word or letter from the options provided.
which circle has the darkest color?

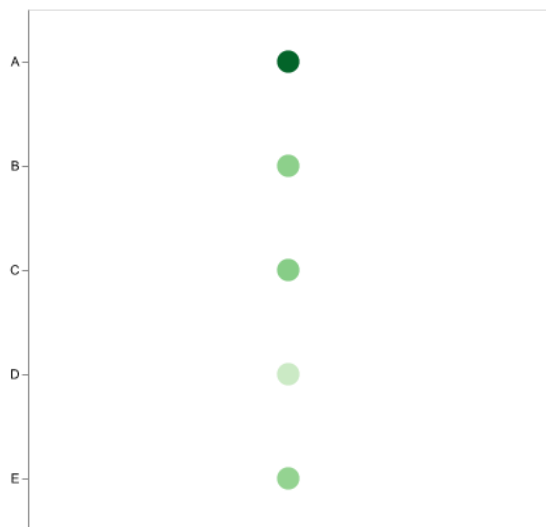
Options: D, A, C, E



EncQA Question: which circle has the lightest color?

Formatted Text Prompt: Answer using only a single word or letter from the options provided.
which circle has the lightest color?

Options: C, B, E, A

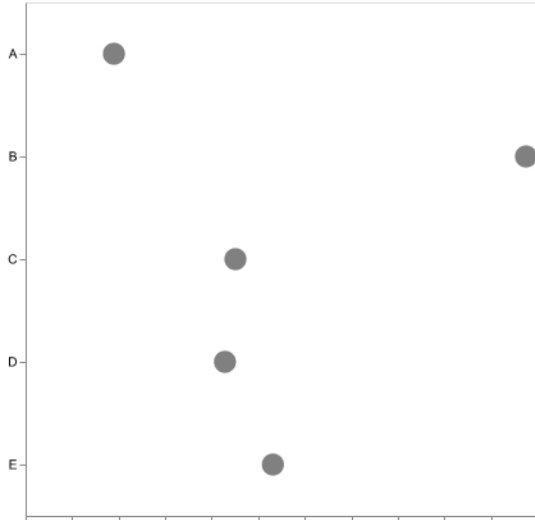


EncQA Question: which circle has the darkest color?

Formatted Text Prompt: Answer using only a single word or letter from the options provided.
which circle has the darkest color?

Options: A, C, B, E

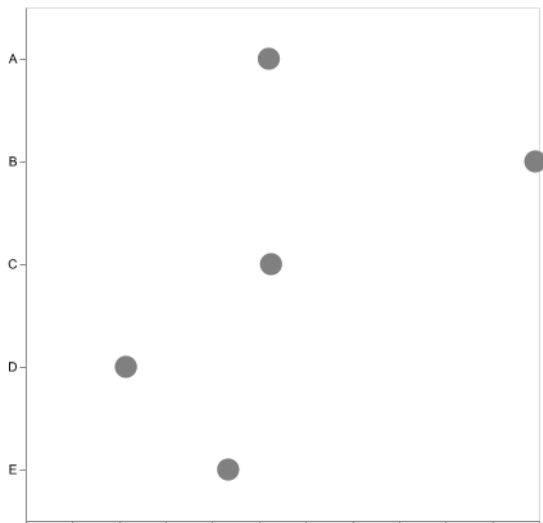
Task:find_extrema Encoding:position



EncQA Question: which circle is closest to the left?

Formatted Text Prompt: Answer using only a single word or letter from the options provided.
which circle is closest to the left?

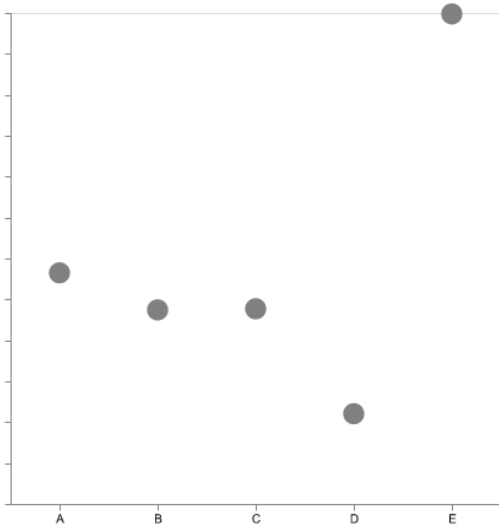
Options: A, B, C, E



EncQA Question: which circle is closest to the right?

Formatted Text Prompt: Answer using only a single word or letter from the options provided.
which circle is closest to the right?

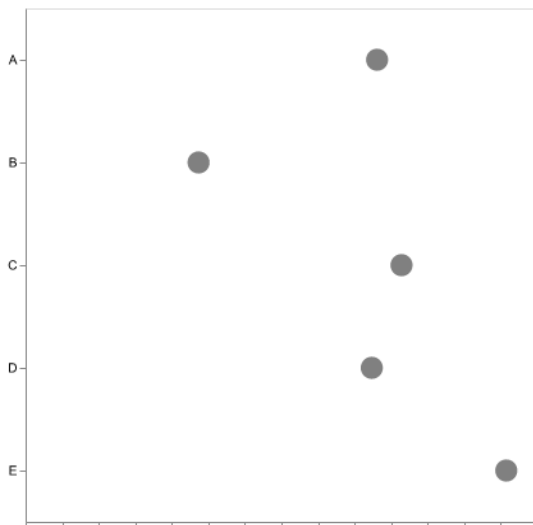
Options: D, B, C, E



EncQA Question: which circle is closest to the top?

Formatted Text Prompt: Answer using only a single word or letter from the options provided.
which circle is closest to the top?

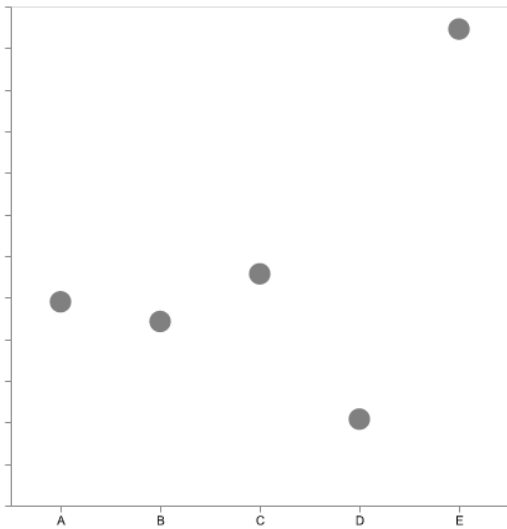
Options: D, E, A, C



EncQA Question: which circle is closest to the right?

Formatted Text Prompt: Answer using only a single word or letter from the options provided.
which circle is closest to the right?

Options: C, D, B, E

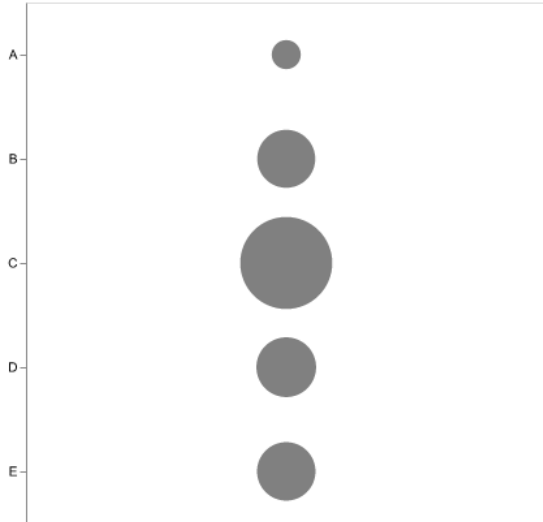


EncQA Question: which circle is closest to the bottom?

Formatted Text Prompt: Answer using only a single word or letter from the options provided.
which circle is closest to the bottom?

Options: A, C, E, D

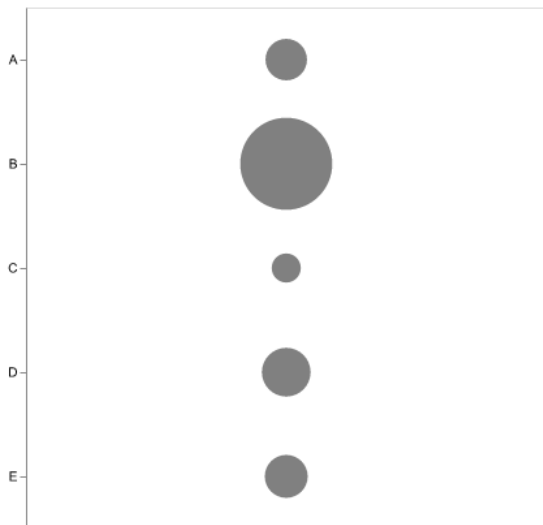
Task:find_extrema Encoding:area



EncQA Question: which circle has the smallest area?

Formatted Text Prompt: Answer using only a single word or letter from the options provided.
which circle has the smallest area?

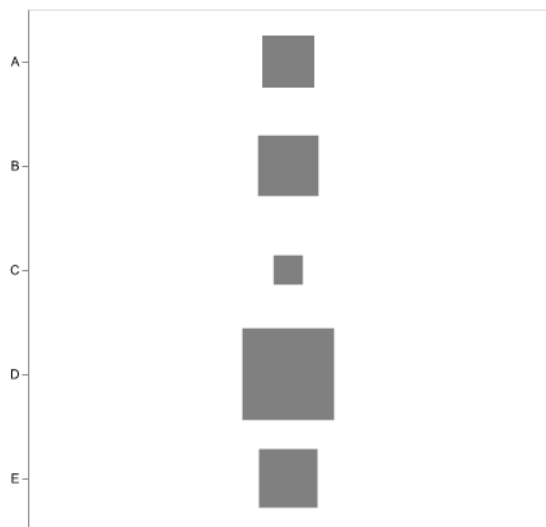
Options: A, D, E, B



EncQA Question: which circle has the largest area?

Formatted Text Prompt: Answer using only a single word or letter from the options provided.
which circle has the largest area?

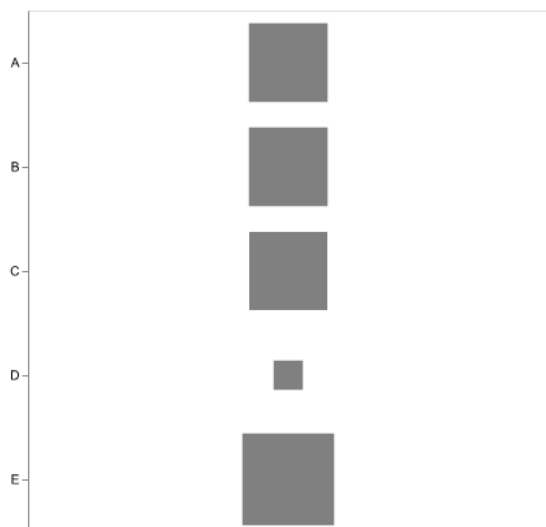
Options: A, B, C, D



EncQA Question: which square has the smallest area?

Formatted Text Prompt: Answer using only a single word or letter from the options provided.
which square has the smallest area?

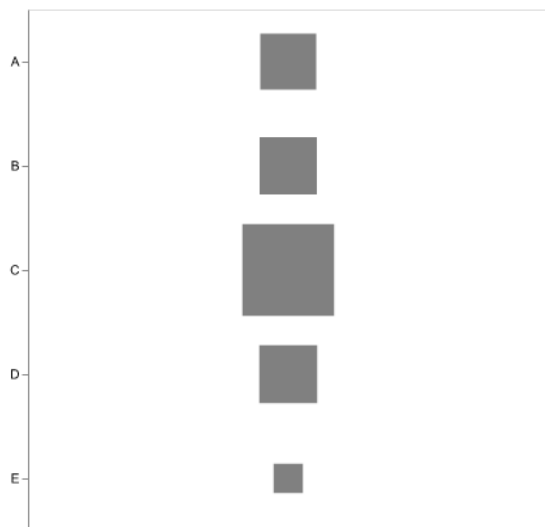
Options: D, E, B, C



EncQA Question: which square has the largest area?

Formatted Text Prompt: Answer using only a single word or letter from the options provided.
which square has the largest area?

Options: A, E, B, D

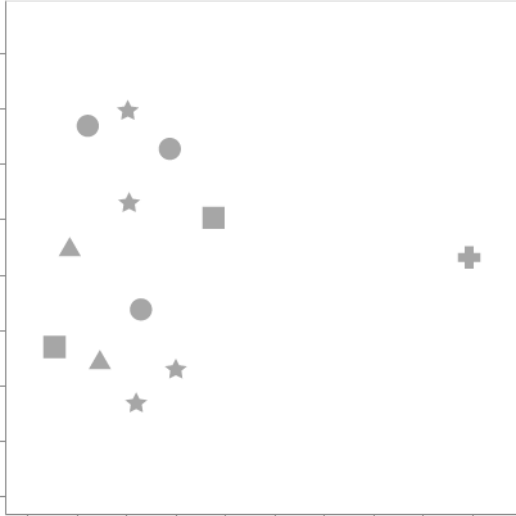


EncQA Question: which square has the largest area?

Formatted Text Prompt: Answer using only a single word or letter from the options provided.
which square has the largest area?

Options: E, C, A, B

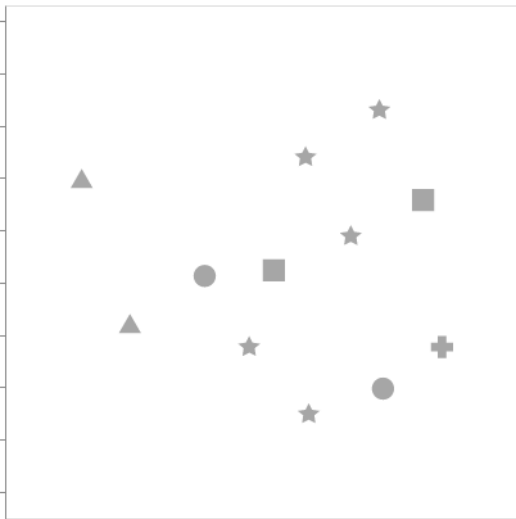
Task:find_extrema Encoding:shape



EncQA Question: which shape has the most observations?

Formatted Text Prompt: Answer using only a single word or letter from the options provided.
which shape has the most observations?

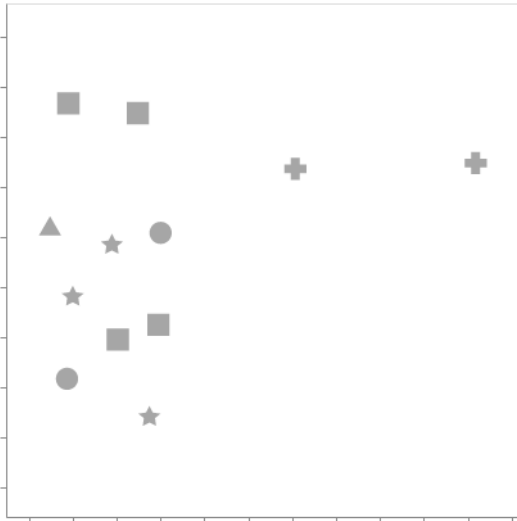
Options: circle, cross, triangle, star



EncQA Question: which shape has the least observations?

Formatted Text Prompt: Answer using only a single word or letter from the options provided.
which shape has the least observations?

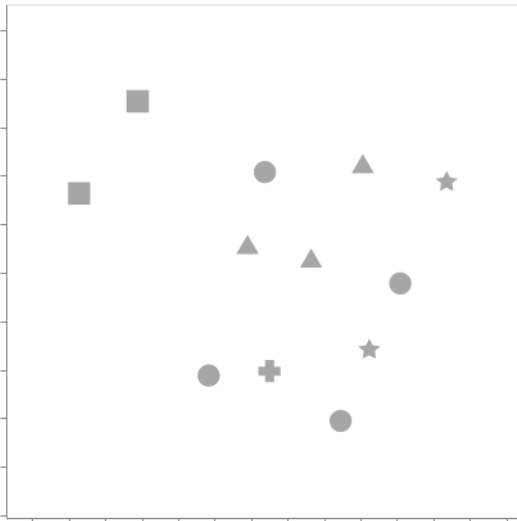
Options: triangle, cross, star, circle



EncQA Question: which shape has the most observations?

Formatted Text Prompt: Answer using only a single word or letter from the options provided.
which shape has the most observations?

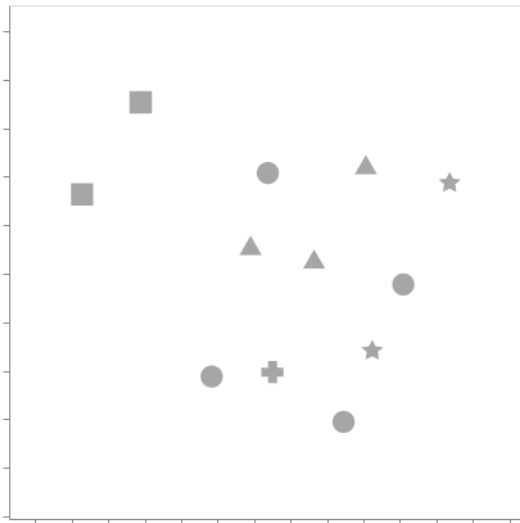
Options: triangle, star, square, circle



EncQA Question: which shape has the least observations?

Formatted Text Prompt: Answer using only a single word or letter from the options provided.
which shape has the least observations?

Options: star, circle, triangle, cross

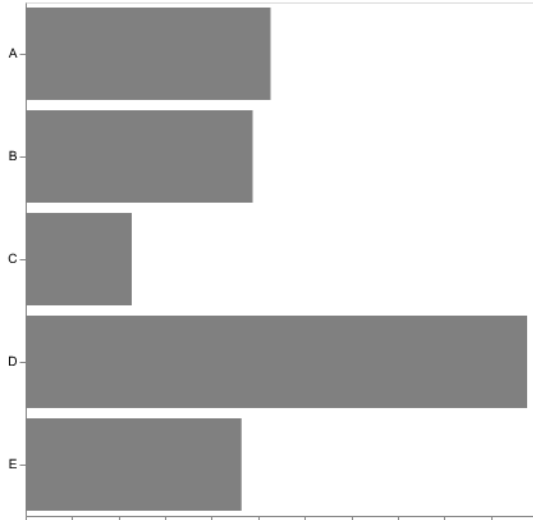


EncQA Question: which shape has the most observations?

Formatted Text Prompt: Answer using only a single word or letter from the options provided.
which shape has the most observations?

Options: circle, square, star, cross

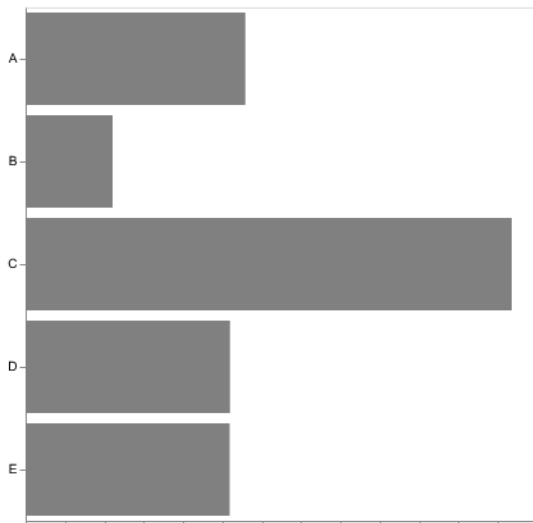
Task:find_extrema Encoding:length



EncQA Question: which bar is the shortest?

Formatted Text Prompt: Answer using only a single word or letter from the options provided.
which bar is the shortest?

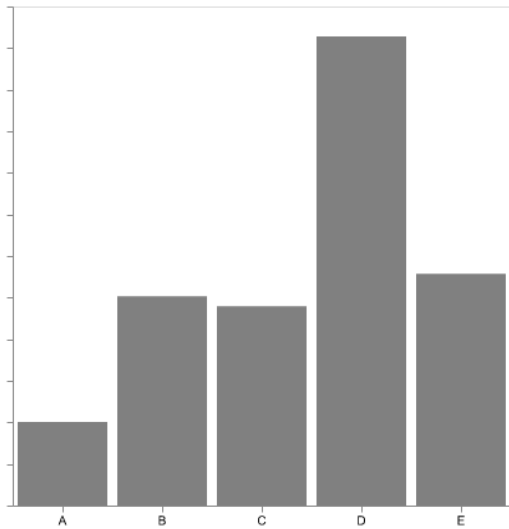
Options: C, B, D, A



EncQA Question: which bar is the shortest?

Formatted Text Prompt: Answer using only a single word or letter from the options provided.
which bar is the shortest?

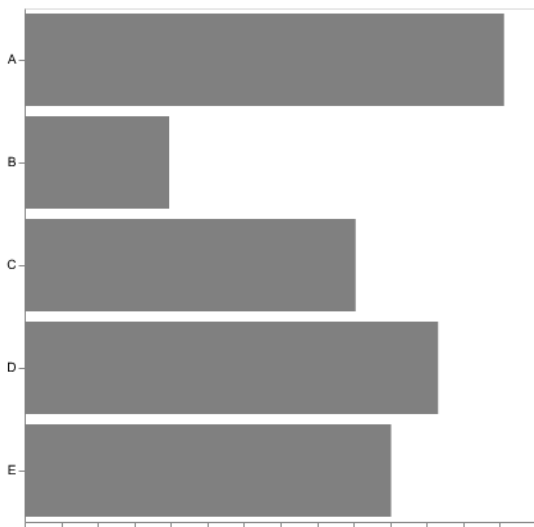
Options: A, E, C, B



EncQA Question: which bar is the shortest?

Formatted Text Prompt: Answer using only a single word or letter from the options provided.
which bar is the shortest?

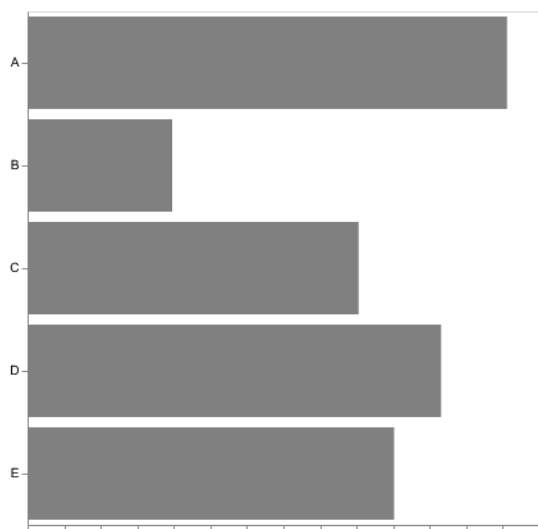
Options: B, C, E, A



EncQA Question: which bar is the shortest?

Formatted Text Prompt: Answer using only a single word or letter from the options provided.
which bar is the shortest?

Options: D, E, C, B

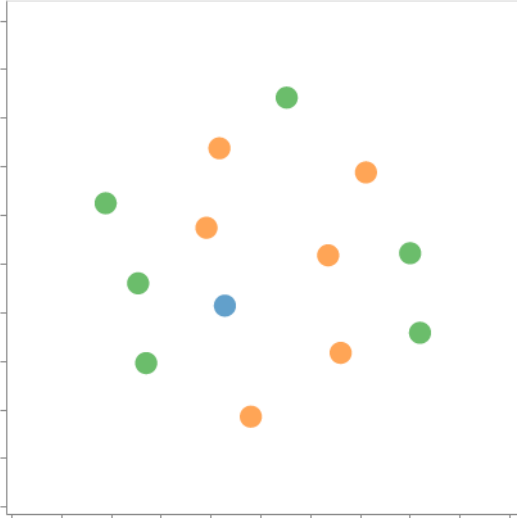


EncQA Question: which bar is the longest?

Formatted Text Prompt: Answer using only a single word or letter from the options provided.
which bar is the longest?

Options: A, D, B, E

Task:find_anomaly Encoding:color_nominal

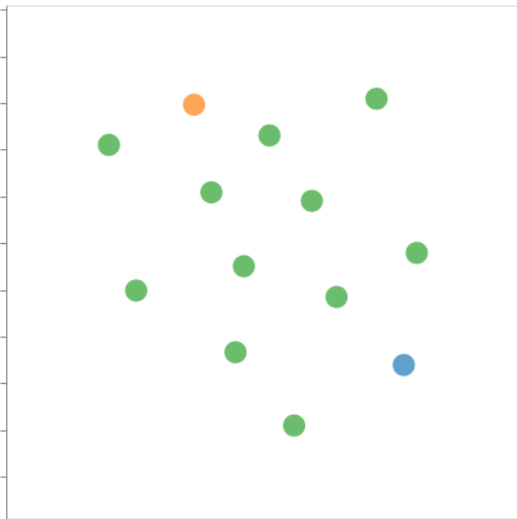


EncQA Question: which color is an outlier relative to the rest in terms of the number of observations?

Formatted Text Prompt: Answer using only a single word or letter from the options provided.

which color is an outlier relative to the rest in terms of the number of observations?

Options: Green, Orange, Blue

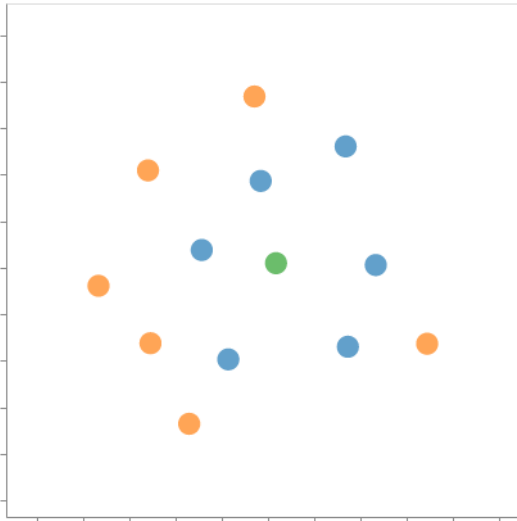


EncQA Question: which color is an outlier relative to the rest in terms of the number of observations?

Formatted Text Prompt: Answer using only a single word or letter from the options provided.

which color is an outlier relative to the rest in terms of the number of observations?

Options: Blue, Green, Orange

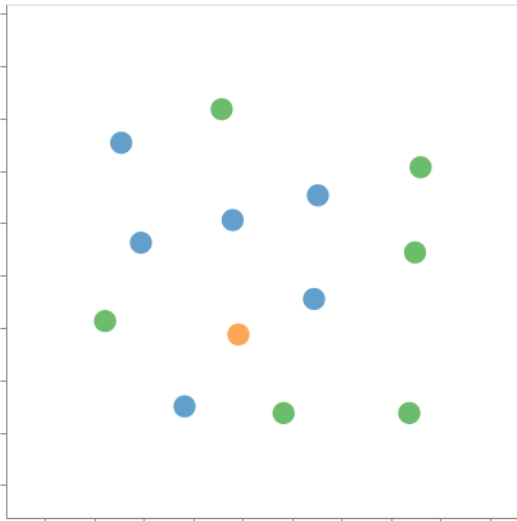


EncQA Question: which color is an outlier relative to the rest in terms of the number of observations?

Formatted Text Prompt: Answer using only a single word or letter from the options provided.

which color is an outlier relative to the rest in terms of the number of observations?

Options: Orange, Blue, Green

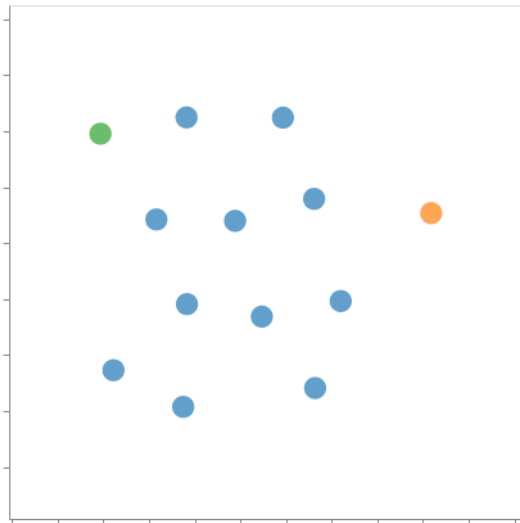


EncQA Question: which color is an outlier relative to the rest in terms of the number of observations?

Formatted Text Prompt: Answer using only a single word or letter from the options provided.

which color is an outlier relative to the rest in terms of the number of observations?

Options: Orange, Green, Blue



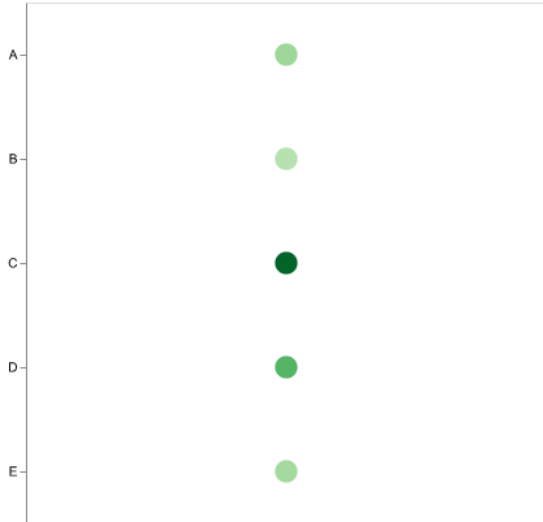
EncQA Question: which color is an outlier relative to the rest in terms of the number of observations?

Formatted Text Prompt: Answer using only a single word or letter from the options provided.

which color is an outlier relative to the rest in terms of the number of observations?

Options: Green, Blue, Orange

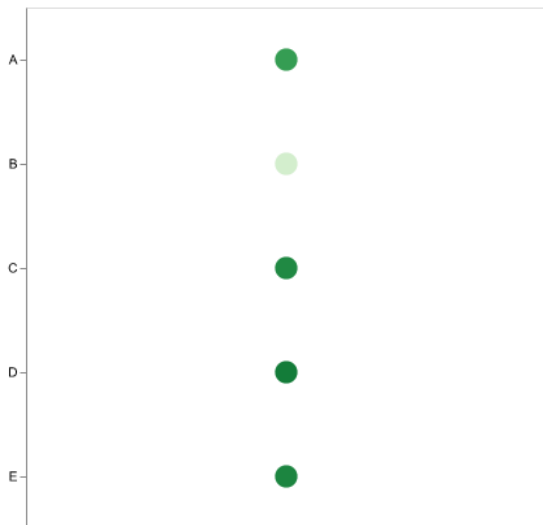
Task:find_anomaly Encoding:color_quantitative



EncQA Question: which circle is an outlier relative to the rest in terms of color lightness?

Formatted Text Prompt: Answer using only a single word or letter from the options provided.
which circle is an outlier relative to the rest in terms of color lightness?

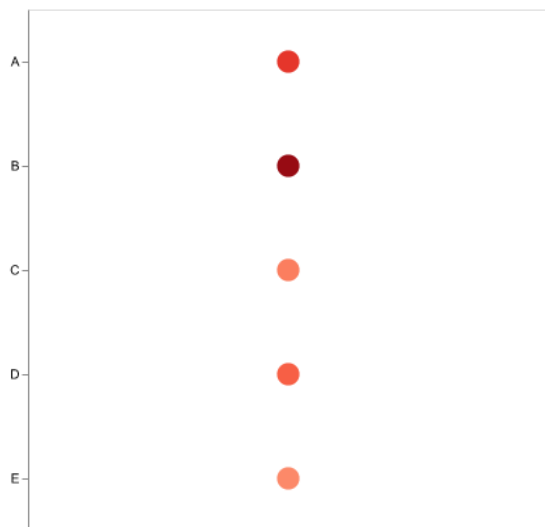
Options: B, A, C, D



EncQA Question: which circle is an outlier relative to the rest in terms of color lightness?

Formatted Text Prompt: Answer using only a single word or letter from the options provided.
which circle is an outlier relative to the rest in terms of color lightness?

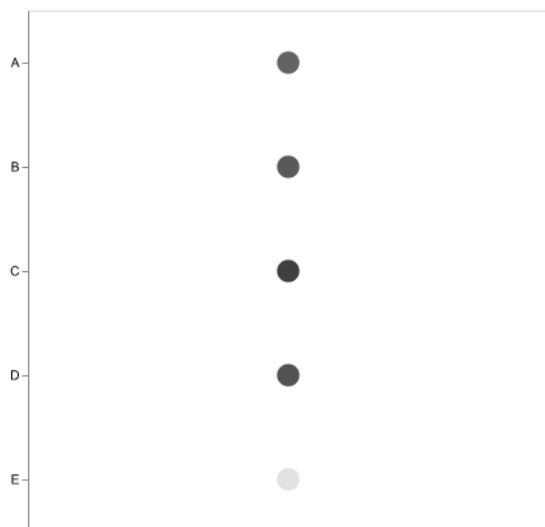
Options: D, C, B, E



EncQA Question: which circle is an outlier relative to the rest in terms of color lightness?

Formatted Text Prompt: Answer using only a single word or letter from the options provided.
which circle is an outlier relative to the rest in terms of color lightness?

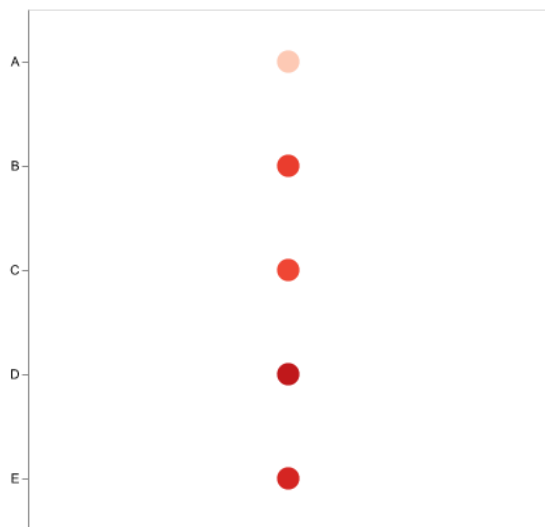
Options: C, A, B, E



EncQA Question: which circle is an outlier relative to the rest in terms of color lightness?

Formatted Text Prompt: Answer using only a single word or letter from the options provided.
which circle is an outlier relative to the rest in terms of color lightness?

Options: C, D, B, E



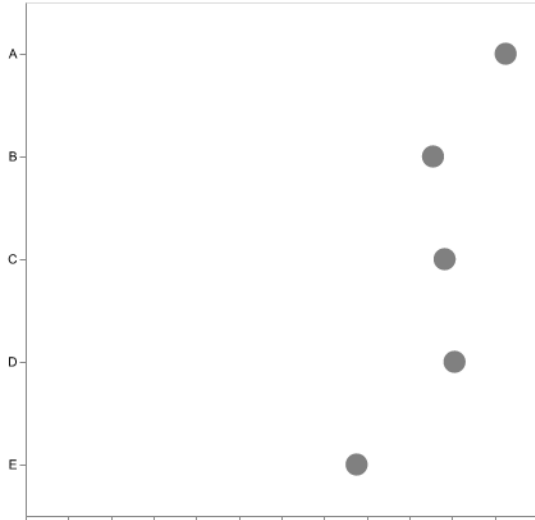
EncQA Question: which circle is an outlier relative to the rest in terms of color lightness?

Formatted Text Prompt: Answer using only a single word or letter from the options provided.

which circle is an outlier relative to the rest in terms of color lightness?

Options: C, B, A, E

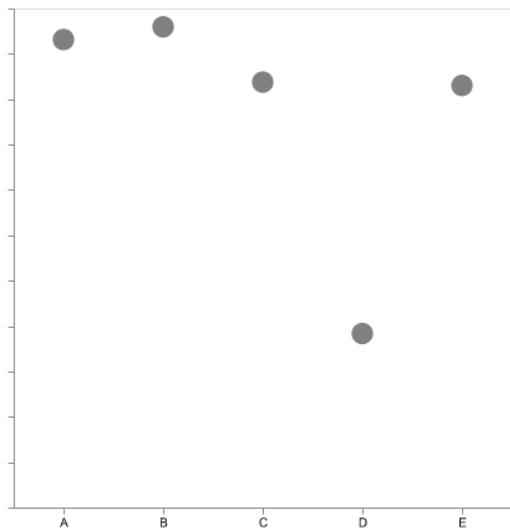
Task:find_anomaly Encoding:position



EncQA Question: which circle is an outlier relative to the rest in terms of position?

Formatted Text Prompt: Answer using only a single word or letter from the options provided.
which circle is an outlier relative to the rest in terms of position?

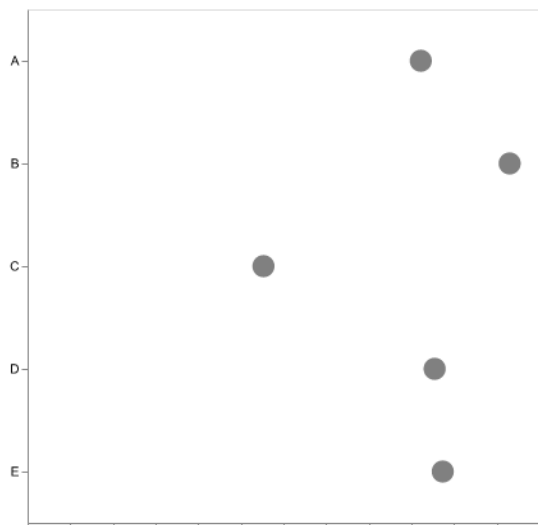
Options: D, B, E, C



EncQA Question: which circle is an outlier relative to the rest in terms of position?

Formatted Text Prompt: Answer using only a single word or letter from the options provided.
which circle is an outlier relative to the rest in terms of position?

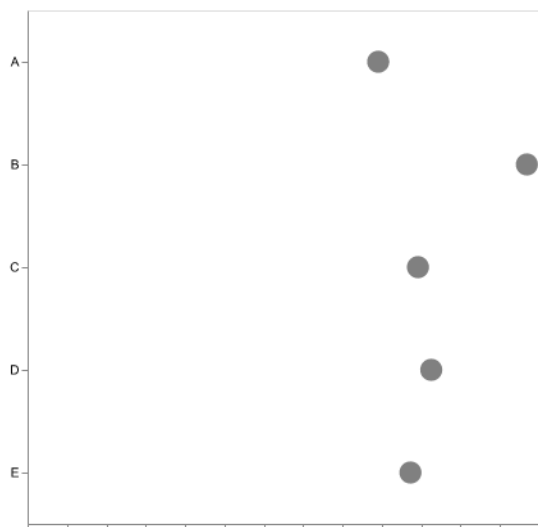
Options: B, A, C, D



EncQA Question: which circle is an outlier relative to the rest in terms of position?

Formatted Text Prompt: Answer using only a single word or letter from the options provided.
which circle is an outlier relative to the rest in terms of position?

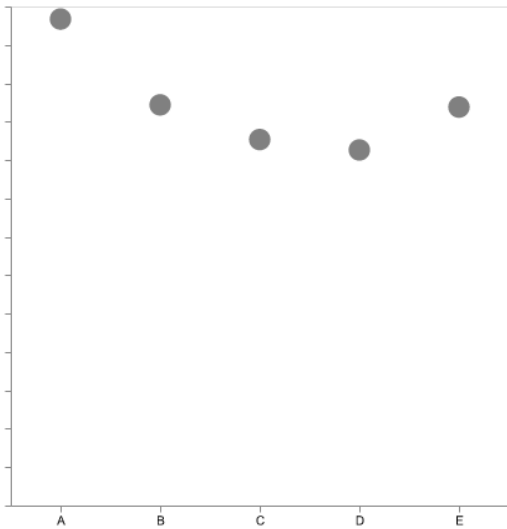
Options: D, C, A, E



EncQA Question: which circle is an outlier relative to the rest in terms of position?

Formatted Text Prompt: Answer using only a single word or letter from the options provided.
which circle is an outlier relative to the rest in terms of position?

Options: B, A, E, C



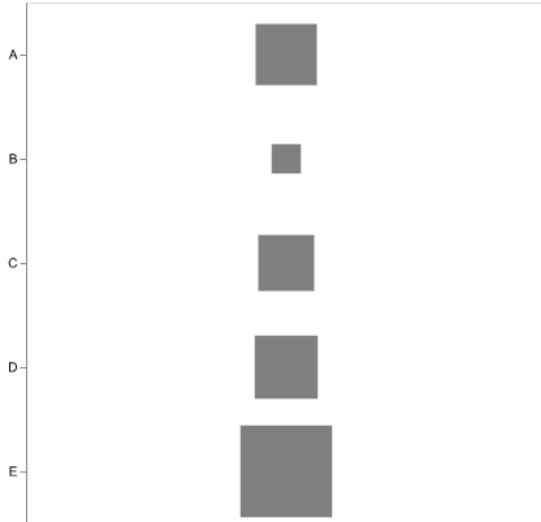
EncQA Question: which circle is an outlier relative to the rest in terms of position?

Formatted Text Prompt: Answer using only a single word or letter from the options provided.

which circle is an outlier relative to the rest in terms of position?

Options: B, E, C, A

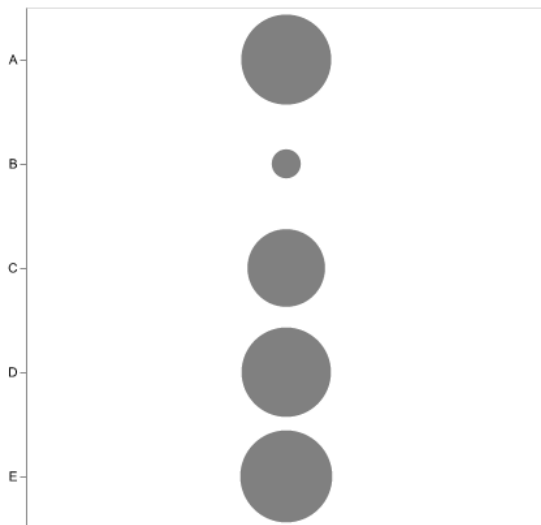
Task:find_anomaly Encoding:area



EncQA Question: which square is an outlier relative to the rest in terms of area?

Formatted Text Prompt: Answer using only a single word or letter from the options provided.
which square is an outlier relative to the rest in terms of area?

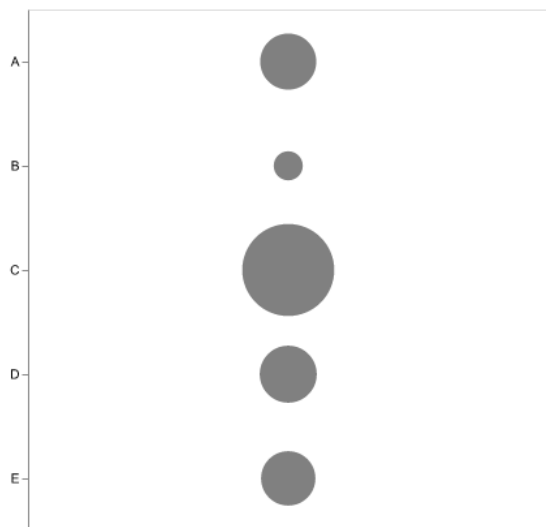
Options: B, E, A, D



EncQA Question: which circle is an outlier relative to the rest in terms of area?

Formatted Text Prompt: Answer using only a single word or letter from the options provided.
which circle is an outlier relative to the rest in terms of area?

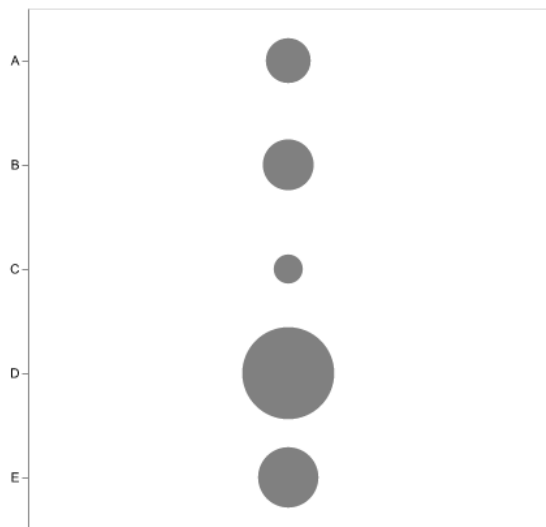
Options: C, B, A, E



EncQA Question: which circle is an outlier relative to the rest in terms of area?

Formatted Text Prompt: Answer using only a single word or letter from the options provided.
which circle is an outlier relative to the rest in terms of area?

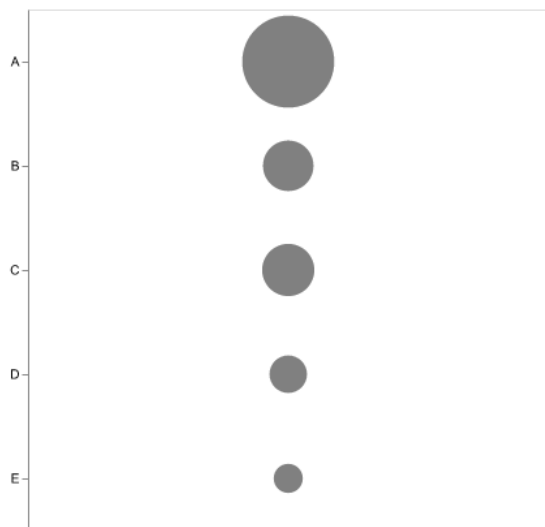
Options: E, A, B, C



EncQA Question: which circle is an outlier relative to the rest in terms of area?

Formatted Text Prompt: Answer using only a single word or letter from the options provided.
which circle is an outlier relative to the rest in terms of area?

Options: E, D, A, C

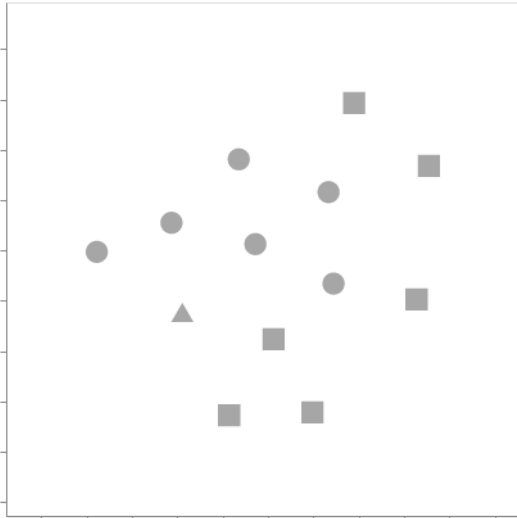


EncQA Question: which circle is an outlier relative to the rest in terms of area?

Formatted Text Prompt: Answer using only a single word or letter from the options provided.
which circle is an outlier relative to the rest in terms of area?

Options: B, C, A, E

Task:find_anomaly Encoding:shape

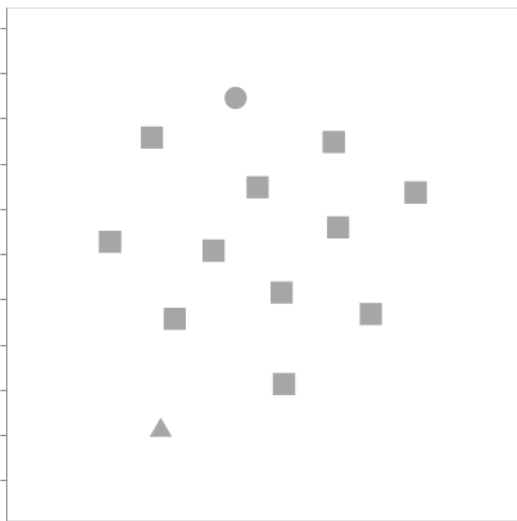


EncQA Question: which shape is an outlier relative to the rest in terms of the number of observations?

Formatted Text Prompt: Answer using only a single word or letter from the options provided.

which shape is an outlier relative to the rest in terms of the number of observations?

Options: triangle, square, circle




EncQA Question: which shape is an outlier relative to the rest in terms of the number of observations?

Formatted Text Prompt: Answer using only a single word or letter from the options provided.

which shape is an outlier relative to the rest in terms of the number of observations?

Options: square, circle, triangle

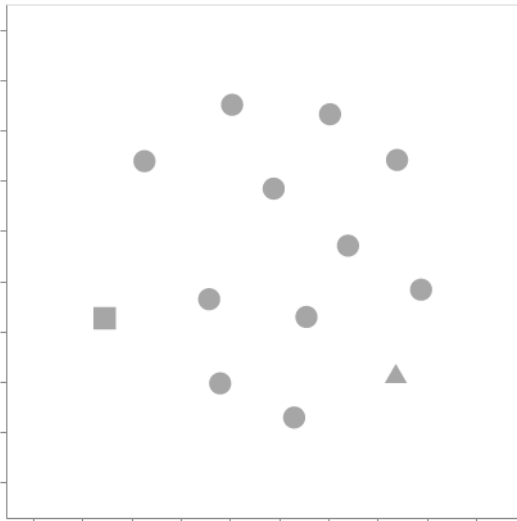


EncQA Question: which shape is an outlier relative to the rest in terms of the number of observations?

Formatted Text Prompt: Answer using only a single word or letter from the options provided.

which shape is an outlier relative to the rest in terms of the number of observations?

Options: square, circle, triangle

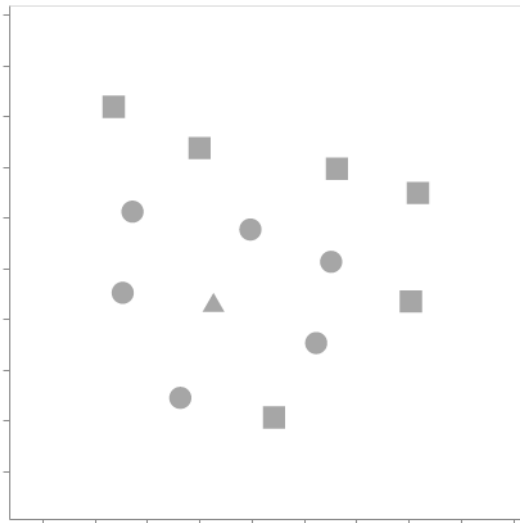


EncQA Question: which shape is an outlier relative to the rest in terms of the number of observations?

Formatted Text Prompt: Answer using only a single word or letter from the options provided.

which shape is an outlier relative to the rest in terms of the number of observations?

Options: triangle, square, circle



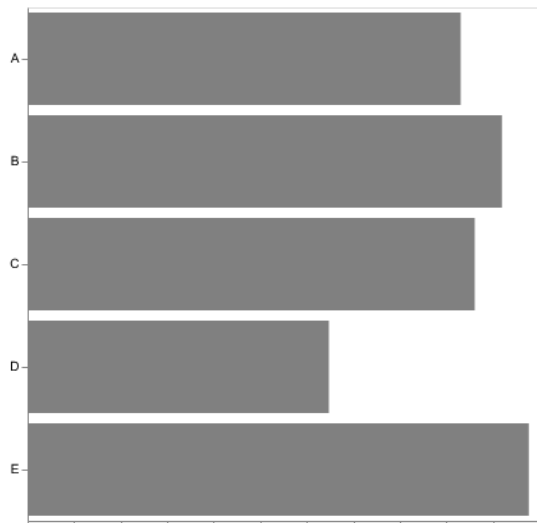
EncQA Question: which shape is an outlier relative to the rest in terms of the number of observations?

Formatted Text Prompt: Answer using only a single word or letter from the options provided.

which shape is an outlier relative to the rest in terms of the number of observations?

Options: square, triangle, circle

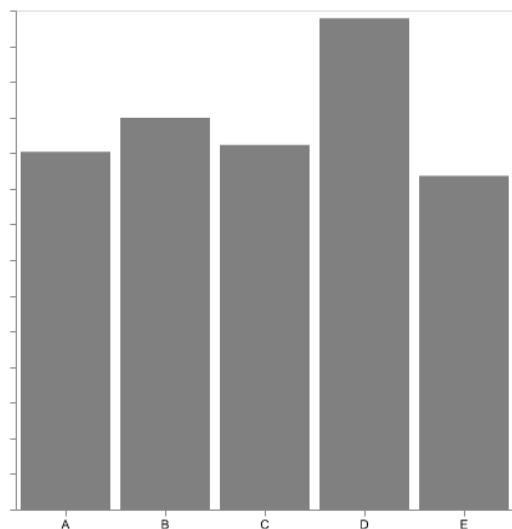
Task:find_anomaly Encoding:length



EncQA Question: which bar is an outlier relative to the rest in terms of length?

Formatted Text Prompt: Answer using only a single word or letter from the options provided.
which bar is an outlier relative to the rest in terms of length?

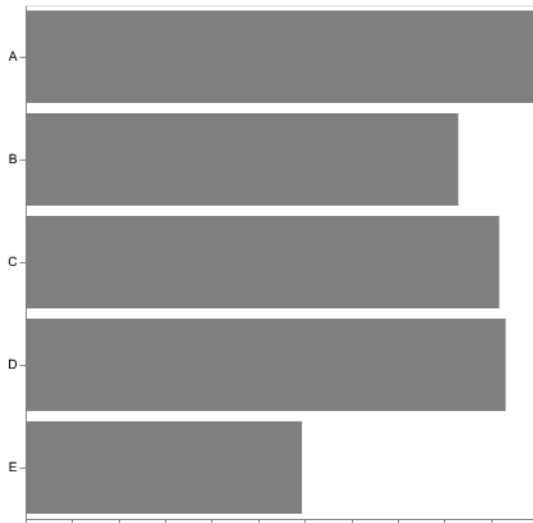
Options: B, E, A, D



EncQA Question: which bar is an outlier relative to the rest in terms of length?

Formatted Text Prompt: Answer using only a single word or letter from the options provided.
which bar is an outlier relative to the rest in terms of length?

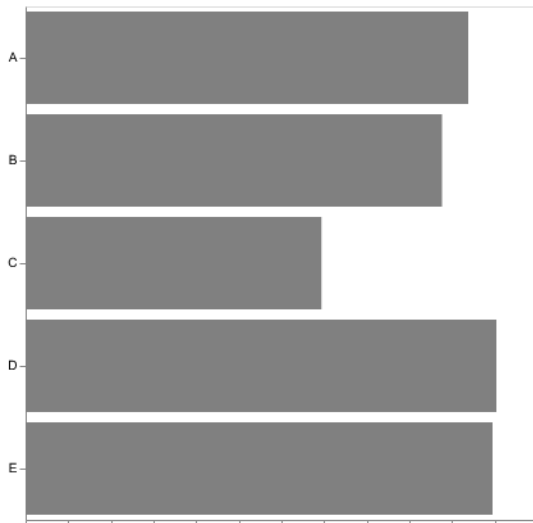
Options: E, B, D, C



EncQA Question: which bar is an outlier relative to the rest in terms of length?

Formatted Text Prompt: Answer using only a single word or letter from the options provided.
which bar is an outlier relative to the rest in terms of length?

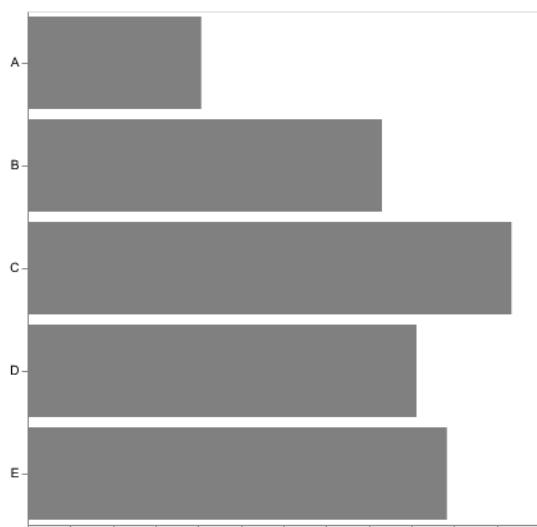
Options: B, D, A, E



EncQA Question: which bar is an outlier relative to the rest in terms of length?

Formatted Text Prompt: Answer using only a single word or letter from the options provided.
which bar is an outlier relative to the rest in terms of length?

Options: C, D, E, A



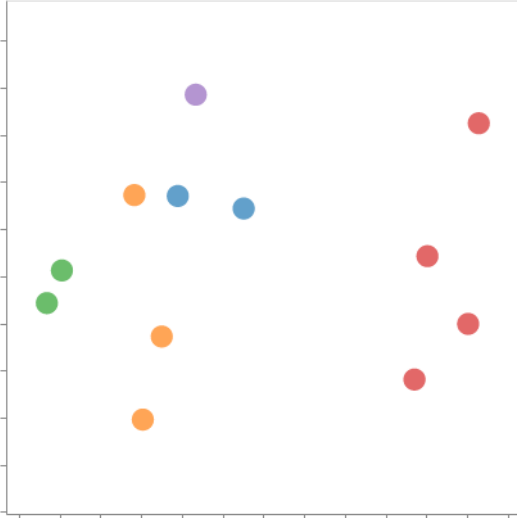
EncQA Question: which bar is an outlier relative to the rest in terms of length?

Formatted Text Prompt: Answer using only a single word or letter from the options provided.

which bar is an outlier relative to the rest in terms of length?

Options: A, E, D, B

Task:filter_values Encoding:color_nominal

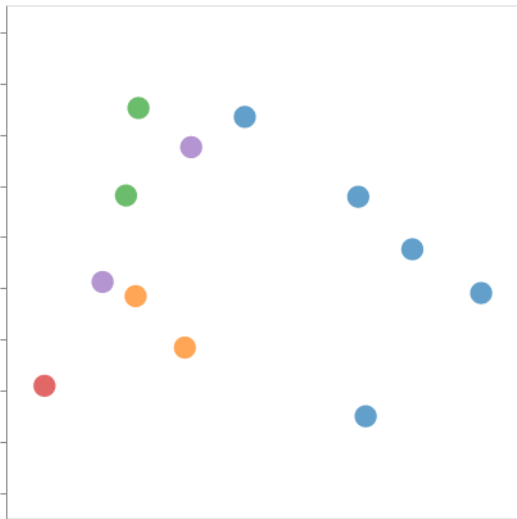


EncQA Question: Which color(s) have more than 3 observations?

Formatted Text Prompt: Answer choosing only from the options provided, your answer should be just a simple comma separated list.

Which color(s) have more than 3 observations?

Options: Orange, Green, Purple, Red, Blue

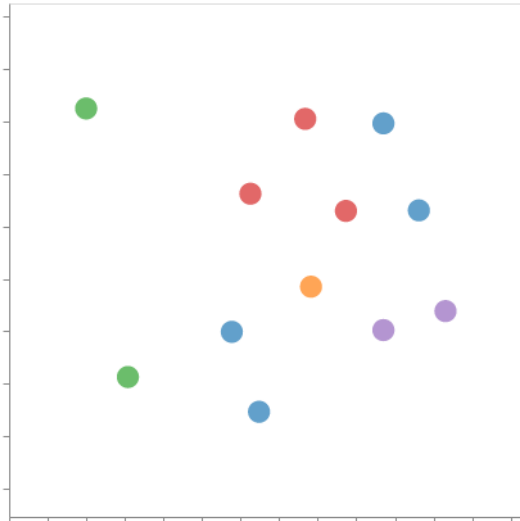


EncQA Question: Which color(s) have more than 2 observations?

Formatted Text Prompt: Answer choosing only from the options provided, your answer should be just a simple comma separated list.

Which color(s) have more than 2 observations?

Options: Blue, Green, Red, Orange, Purple

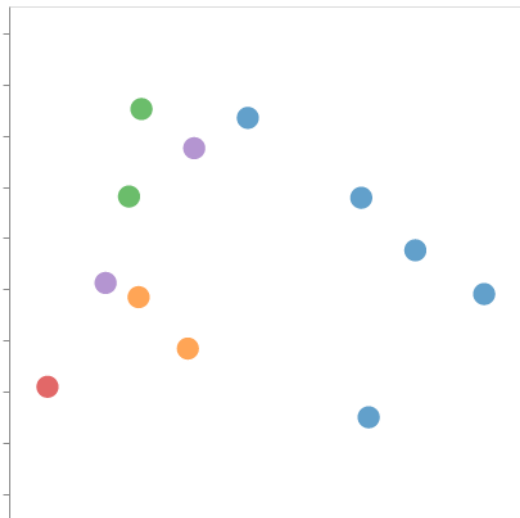


EncQA Question: Which color(s) have fewer than 3 observations?

Formatted Text Prompt: Answer choosing only from the options provided, your answer should be just a simple comma separated list.

Which color(s) have fewer than 3 observations?

Options: Purple, Red, Green, Blue, Orange

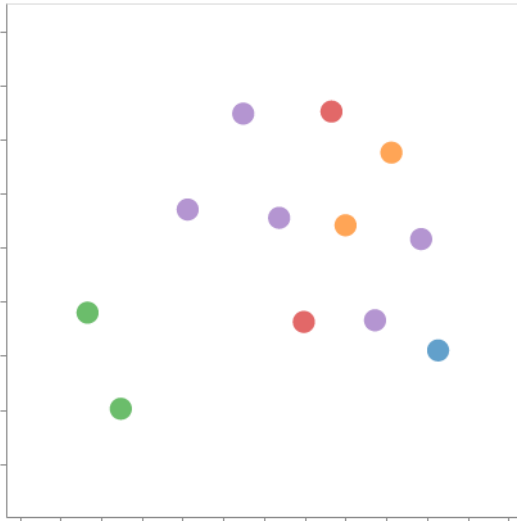


EncQA Question: Which color(s) have fewer than 2 observations?

Formatted Text Prompt: Answer choosing only from the options provided, your answer should be just a simple comma separated list.

Which color(s) have fewer than 2 observations?

Options: Red, Green, Blue, Purple, Orange



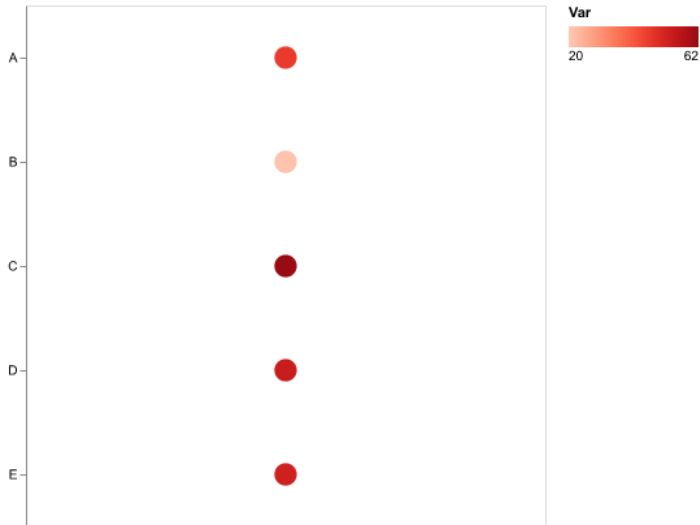
EncQA Question: Which color(s) have fewer than 2 observations?

Formatted Text Prompt: Answer choosing only from the options provided, your answer should be just a simple comma separated list.

Which color(s) have fewer than 2 observations?

Options: Orange, Purple, Green, Blue, Red

Task:filter_values Encoding:color_quantitative



EncQA Question: Which circle(s) have a value of Var greater than 57?

Formatted Text Prompt: Answer choosing only from the options provided, your answer should be just a simple comma separated list.

Which circle(s) have a value of Var greater than 57?

Options: B, C, A, E, D



EncQA Question: Which circle(s) have a value of Var greater than 78?

Formatted Text Prompt: Answer choosing only from the options provided, your answer should be just a simple comma separated list.

Which circle(s) have a value of Var greater than 78?

Options: C, E, A, B, D




EncQA Question: Which circle(s) have a value of Var greater than 35?

Formatted Text Prompt: Answer choosing only from the options provided, your answer should be just a simple comma separated list.

Which circle(s) have a value of Var greater than 35?

Options: A, B, D, E, C



EncQA Question: Which circle(s) have a value of Var less than 35?

Formatted Text Prompt: Answer choosing only from the options provided, your answer should be just a simple comma separated list.

Which circle(s) have a value of Var less than 35?

Options: C, D, B, A, E



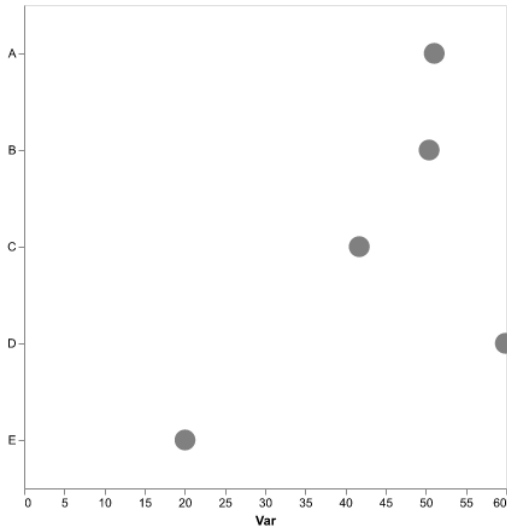
EncQA Question: Which circle(s) have a value of Var less than 32?

Formatted Text Prompt: Answer choosing only from the options provided, your answer should be just a simple comma separated list.

Which circle(s) have a value of Var less than 32?

Options: B, C, D, E, A

Task:filter_values Encoding:position

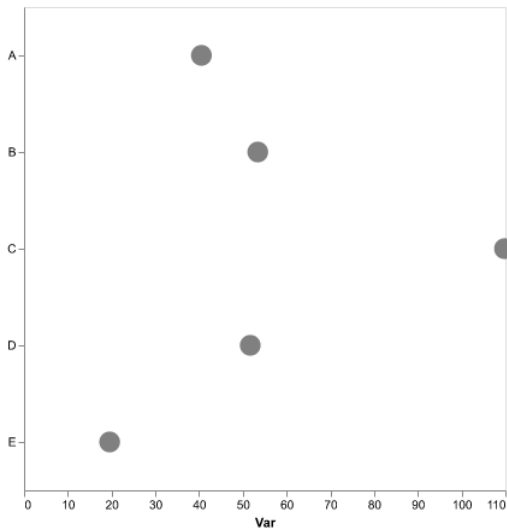


EncQA Question: Which circle(s) have a value of Var greater than 55?

Formatted Text Prompt: Answer choosing only from the options provided, your answer should be just a simple comma separated list.

Which circle(s) have a value of Var greater than 55?

Options: D, B, C, E, A

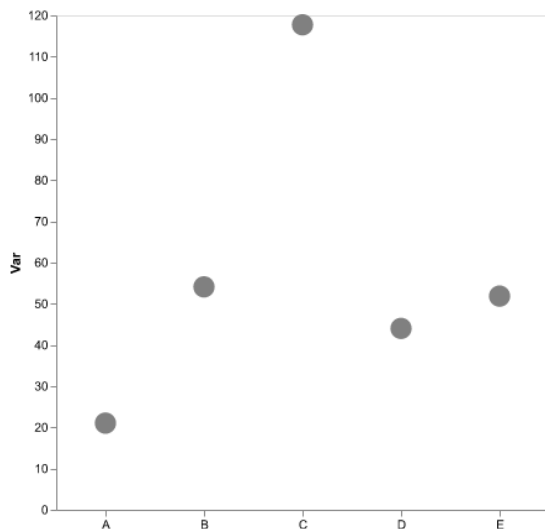


EncQA Question: Which circle(s) have a value of Var less than 82?

Formatted Text Prompt: Answer choosing only from the options provided, your answer should be just a simple comma separated list.

Which circle(s) have a value of Var less than 82?

Options: E, A, D, C, B

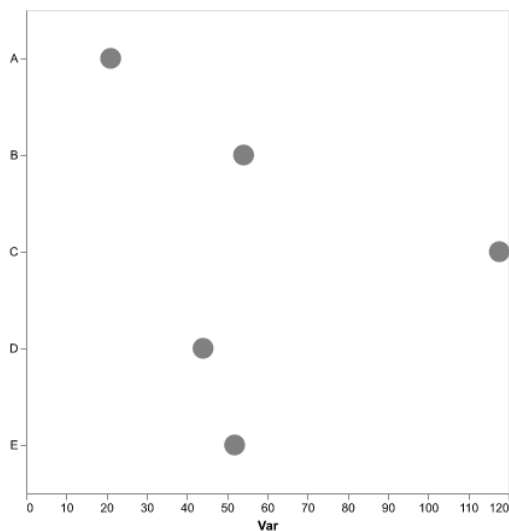


EncQA Question: Which circle(s) have a value of Var less than 33?

Formatted Text Prompt: Answer choosing only from the options provided, your answer should be just a simple comma separated list.

Which circle(s) have a value of Var less than 33?

Options: A, B, D, E, C

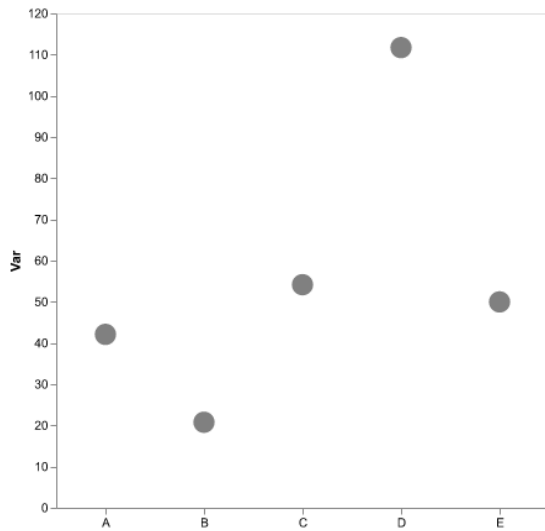


EncQA Question: Which circle(s) have a value of Var greater than 86?

Formatted Text Prompt: Answer choosing only from the options provided, your answer should be just a simple comma separated list.

Which circle(s) have a value of Var greater than 86?

Options: A, E, B, C, D




EncQA Question: Which circle(s) have a value of Var greater than 31?

Formatted Text Prompt: Answer choosing only from the options provided, your answer should be just a simple comma separated list.

Which circle(s) have a value of Var greater than 31?

Options: C, A, D, E, B

Task:filter_values Encoding:area




EncQA Question: Which square(s) have a value of Var greater than 33?

Formatted Text Prompt: Answer choosing only from the options provided, your answer should be just a simple comma separated list.

Which square(s) have a value of Var greater than 33?

Options: A, E, C, D, B

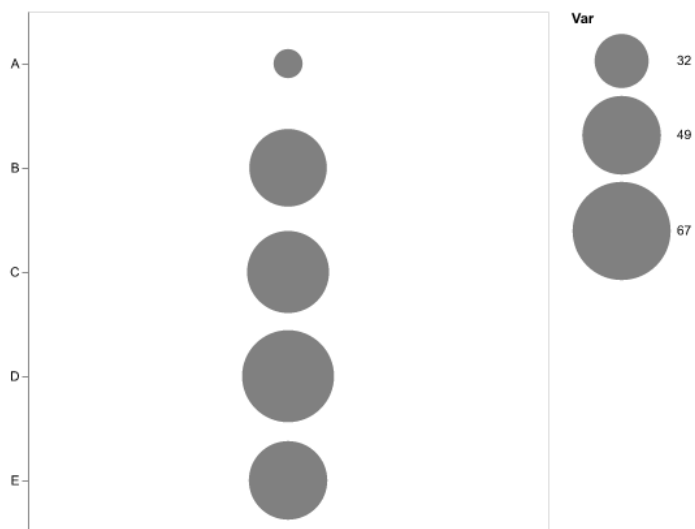


EncQA Question: Which square(s) have a value of Var less than 41?

Formatted Text Prompt: Answer choosing only from the options provided, your answer should be just a simple comma separated list.

Which square(s) have a value of Var less than 41?

Options: D, A, B, E, C

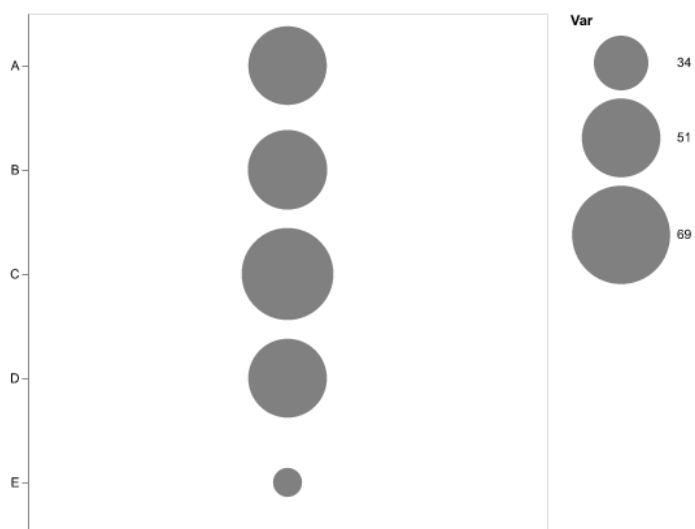


EncQA Question: Which circle(s) have a value of Var less than 35?

Formatted Text Prompt: Answer choosing only from the options provided, your answer should be just a simple comma separated list.

Which circle(s) have a value of Var less than 35?

Options: C, B, A, D, E




EncQA Question: Which circle(s) have a value of Var greater than 37?

Formatted Text Prompt: Answer choosing only from the options provided, your answer should be just a simple comma separated list.

Which circle(s) have a value of Var greater than 37?

Options: C, D, B, E, A



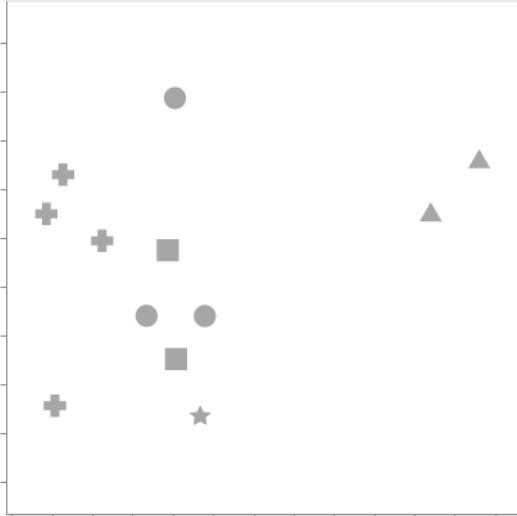
EncQA Question: Which square(s) have a value of Var greater than 35?

Formatted Text Prompt: Answer choosing only from the options provided, your answer should be just a simple comma separated list.

Which square(s) have a value of Var greater than 35?

Options: C, D, E, A, B

Task:filter_values Encoding:shape

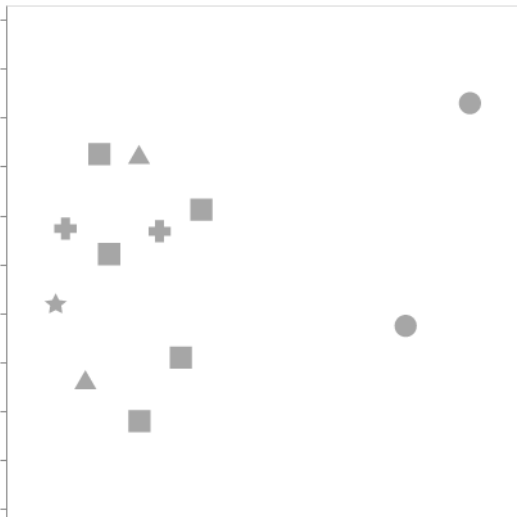


EncQA Question: Which shape(s) have more than 2 observations?

Formatted Text Prompt: Answer choosing only from the options provided, your answer should be just a simple comma separated list.

Which shape(s) have more than 2 observations?

Options: cross, circle, star, square, triangle

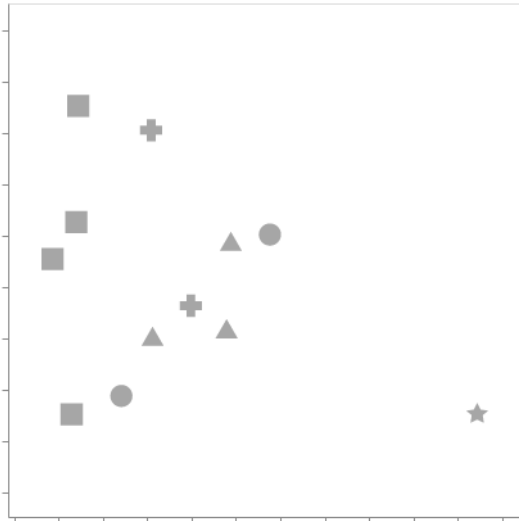


EncQA Question: Which shape(s) has fewer than 2 observations?

Formatted Text Prompt: Answer choosing only from the options provided, your answer should be just a simple comma separated list.

Which shape(s) has fewer than 2 observations?

Options: triangle, star, square, circle, cross

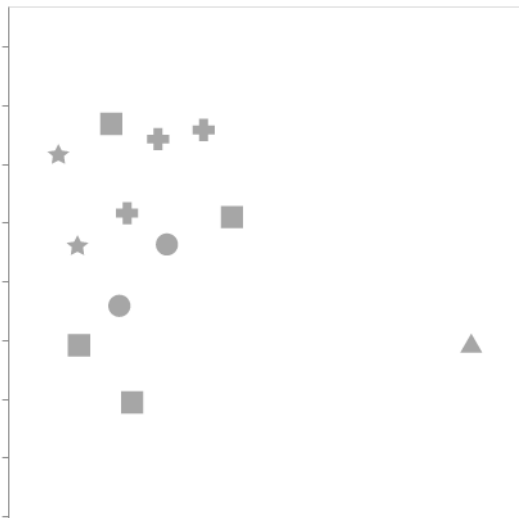


EncQA Question: Which shape(s) have more than 2 observations?

Formatted Text Prompt: Answer choosing only from the options provided, your answer should be just a simple comma separated list.

Which shape(s) have more than 2 observations?

Options: triangle, cross, circle, square, star

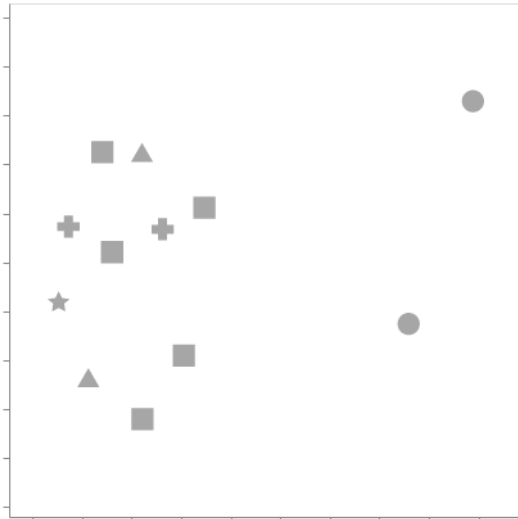


EncQA Question: Which shape(s) have more than 3 observations?

Formatted Text Prompt: Answer choosing only from the options provided, your answer should be just a simple comma separated list.

Which shape(s) have more than 3 observations?

Options: square, star, cross, triangle, circle



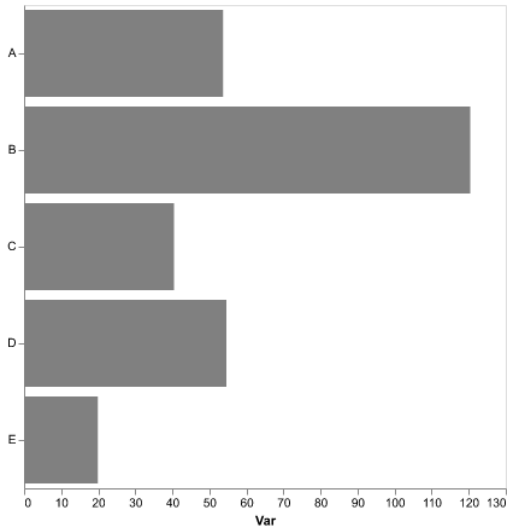
EncQA Question: Which shape(s) have more than 2 observations?

Formatted Text Prompt: Answer choosing only from the options provided, your answer should be just a simple comma separated list.

Which shape(s) have more than 2 observations?

Options: square, circle, cross, triangle, star

Task:filter_values Encoding:length

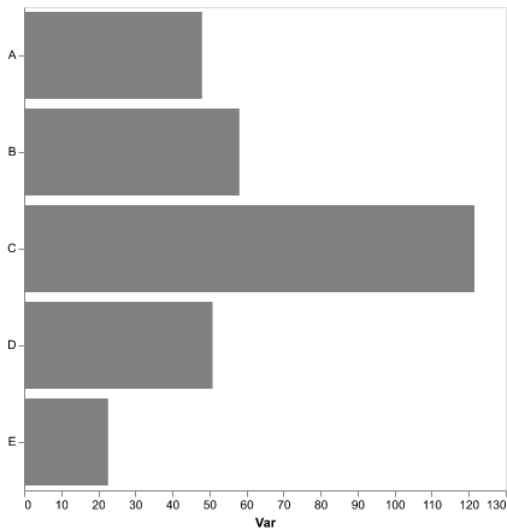


EncQA Question: Which bar(s) have a value of Var greater than 30?

Formatted Text Prompt: Answer choosing only from the options provided, your answer should be just a simple comma separated list.

Which bar(s) have a value of Var greater than 30?

Options: C, D, E, B, A

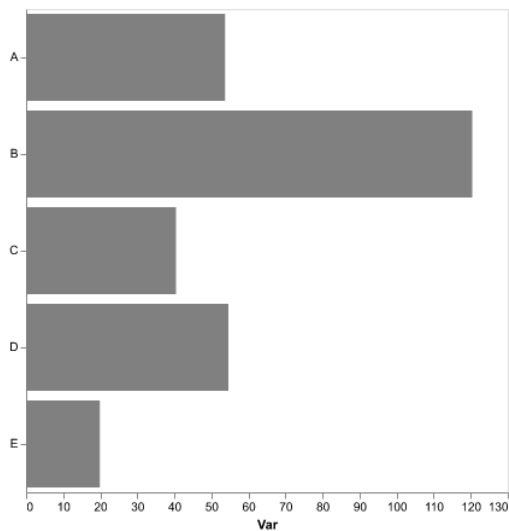


EncQA Question: Which bar(s) have a value of Var less than 90?

Formatted Text Prompt: Answer choosing only from the options provided, your answer should be just a simple comma separated list.

Which bar(s) have a value of Var less than 90?

Options: E, C, D, B, A

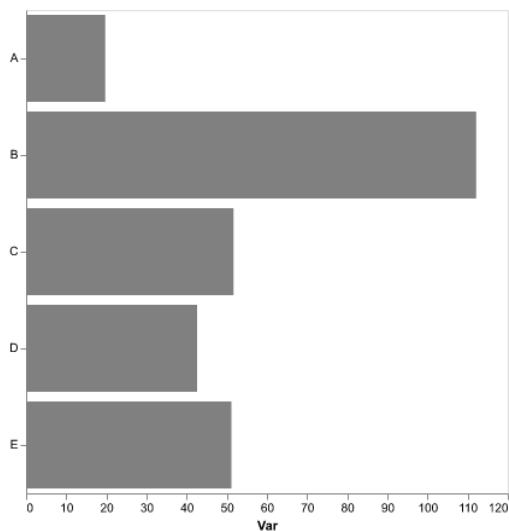


EncQA Question: Which bar(s) have a value of Var less than 88?

Formatted Text Prompt: Answer choosing only from the options provided, your answer should be just a simple comma separated list.

Which bar(s) have a value of Var less than 88?

Options: C, B, E, A, D

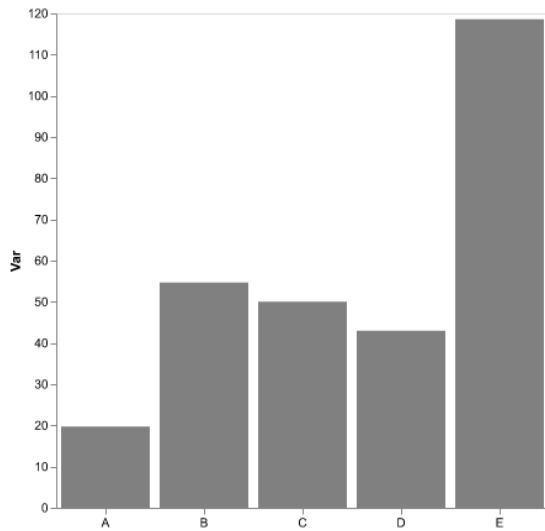


EncQA Question: Which bar(s) have a value of Var greater than 82?

Formatted Text Prompt: Answer choosing only from the options provided, your answer should be just a simple comma separated list.

Which bar(s) have a value of Var greater than 82?

Options: A, D, B, C, E



EncQA Question: Which bar(s) have a value of Var less than 31?

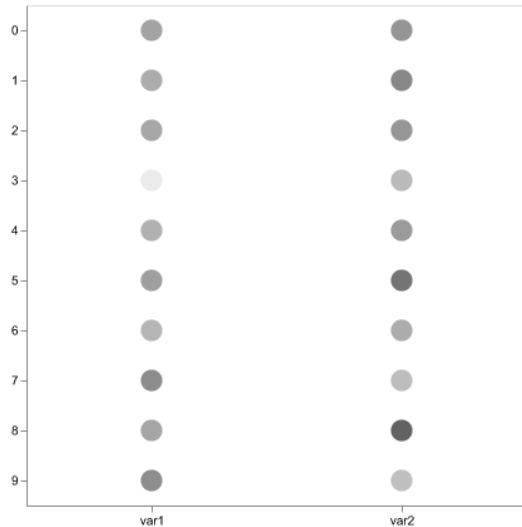
Formatted Text Prompt: Answer choosing only from the options provided, your answer should be just a simple comma separated list.

Which bar(s) have a value of Var less than 31?

Options: C, A, D, B, E

Task:correlate_values

Encoding:color_quantitative

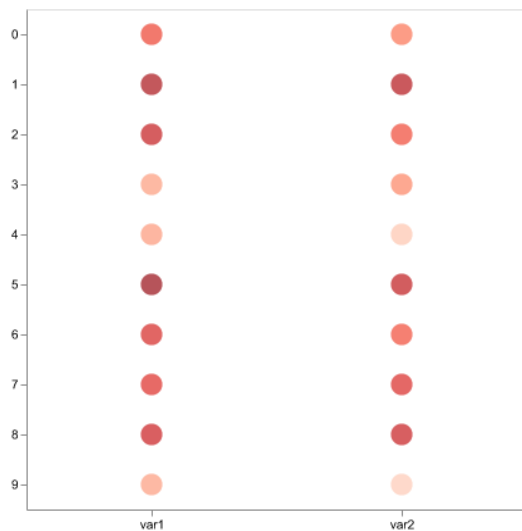


EncQA Question: Are the lightness of the circles for var1 and var2 correlated?

Formatted Text Prompt: Answer using only a single word or letter from the options provided.

Are the lightness of the circles for var1 and var2 correlated?

Options: yes, no

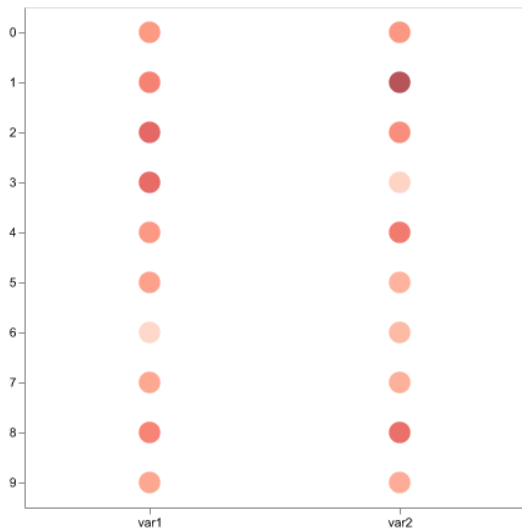


EncQA Question: Are the lightness of the circles for var1 and var2 correlated?

Formatted Text Prompt: Answer using only a single word or letter from the options provided.

Are the lightness of the circles for var1 and var2 correlated?

Options: yes, no

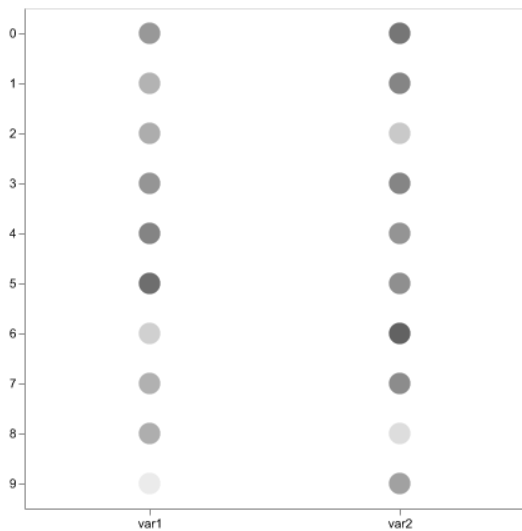


EncQA Question: Are the lightness of the circles for var1 and var2 correlated?

Formatted Text Prompt: Answer using only a single word or letter from the options provided.

Are the lightness of the circles for var1 and var2 correlated?

Options: no, yes

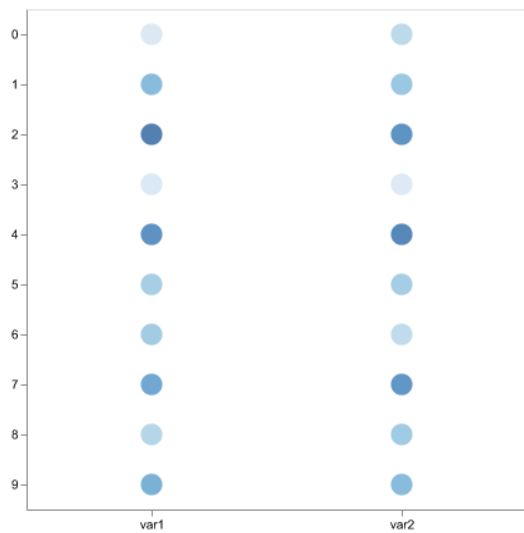


EncQA Question: Are the lightness of the circles for var1 and var2 correlated?

Formatted Text Prompt: Answer using only a single word or letter from the options provided.

Are the lightness of the circles for var1 and var2 correlated?

Options: yes, no



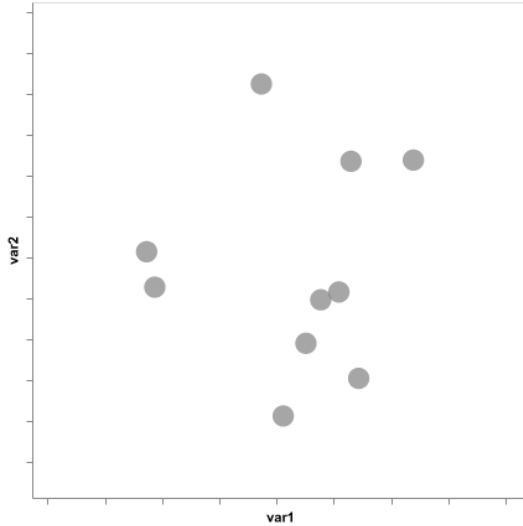
EncQA Question: Are the lightness of the circles for var1 and var2 correlated?

Formatted Text Prompt: Answer using only a single word or letter from the options provided.

Are the lightness of the circles for var1 and var2 correlated?

Options: yes, no

Task:correlate_values Encoding:position

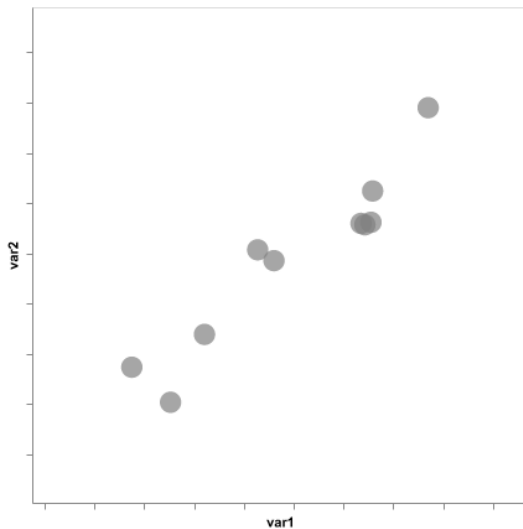


EncQA Question: Are var1 and var2 correlated?

Formatted Text Prompt: Answer using only a single word or letter from the options provided.

Are var1 and var2 correlated?

Options: yes, no

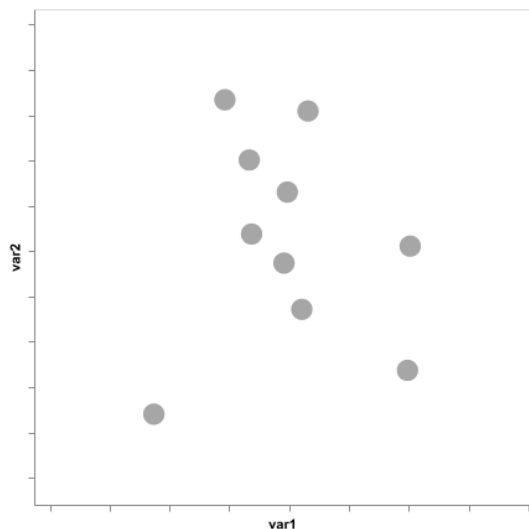


EncQA Question: Are var1 and var2 correlated?

Formatted Text Prompt: Answer using only a single word or letter from the options provided.

Are var1 and var2 correlated?

Options: yes, no

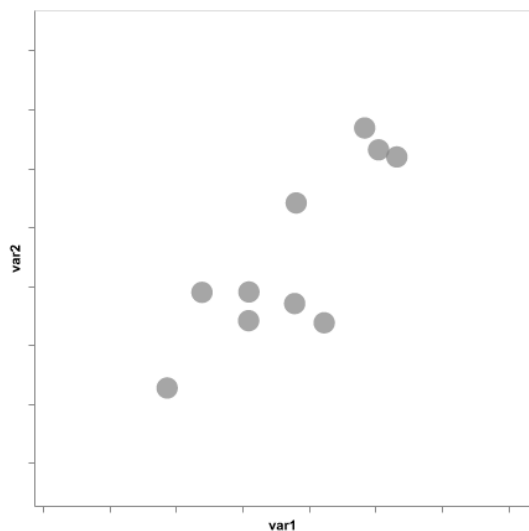


EncQA Question: Are var1 and var2 correlated?

Formatted Text Prompt: Answer using only a single word or letter from the options provided.

Are var1 and var2 correlated?

Options: no, yes

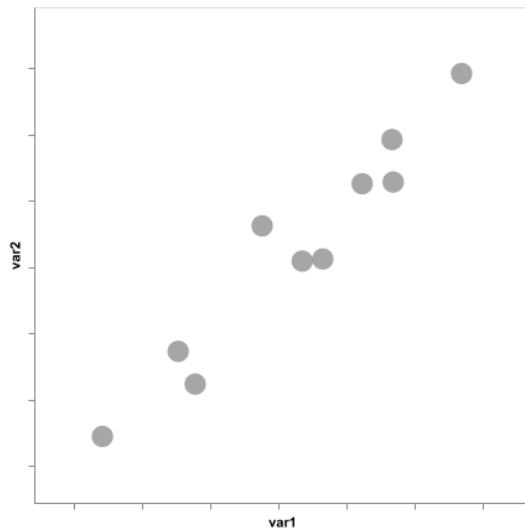


EncQA Question: Are var1 and var2 correlated?

Formatted Text Prompt: Answer using only a single word or letter from the options provided.

Are var1 and var2 correlated?

Options: no, yes



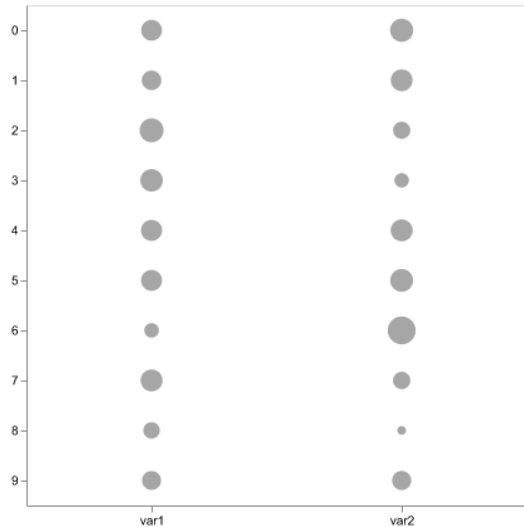
EncQA Question: Are var1 and var2 correlated?

Formatted Text Prompt: Answer using only a single word or letter from the options provided.

Are var1 and var2 correlated?

Options: no, yes

Task:correlate_values Encoding:area

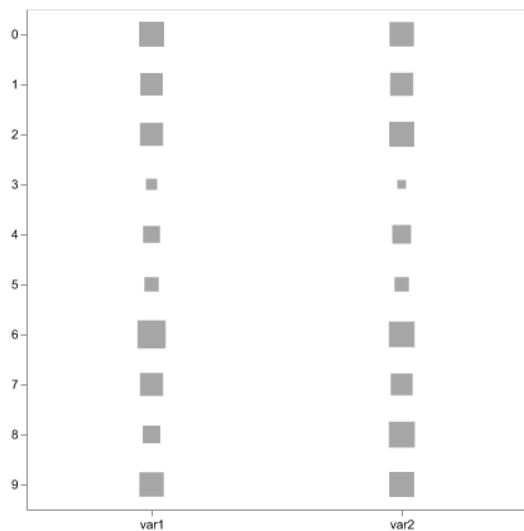


EncQA Question: Are the areas of the circles for var1 and var2 correlated?

Formatted Text Prompt: Answer using only a single word or letter from the options provided.

Are the areas of the circles for var1 and var2 correlated?

Options: yes, no

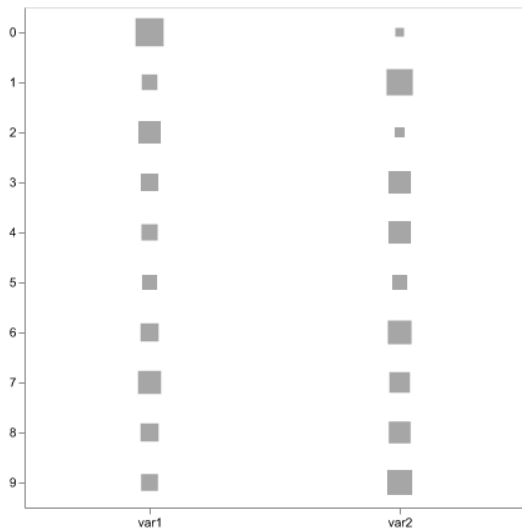


EncQA Question: Are the areas of the squares for var1 and var2 correlated?

Formatted Text Prompt: Answer using only a single word or letter from the options provided.

Are the areas of the squares for var1 and var2 correlated?

Options: no, yes

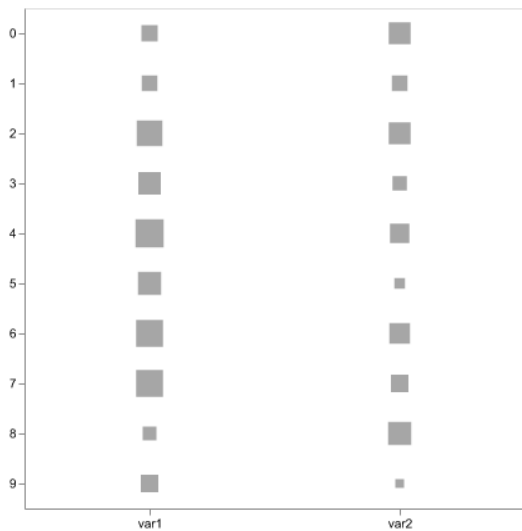


EncQA Question: Are the areas of the squares for var1 and var2 correlated?

Formatted Text Prompt: Answer using only a single word or letter from the options provided.

Are the areas of the squares for var1 and var2 correlated?

Options: yes, no

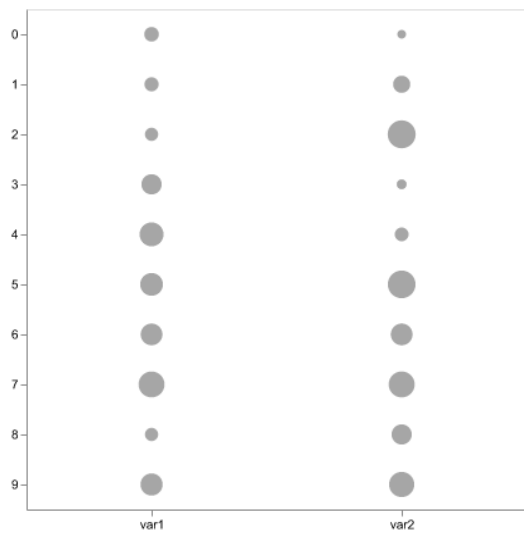


EncQA Question: Are the areas of the squares for var1 and var2 correlated?

Formatted Text Prompt: Answer using only a single word or letter from the options provided.

Are the areas of the squares for var1 and var2 correlated?

Options: yes, no



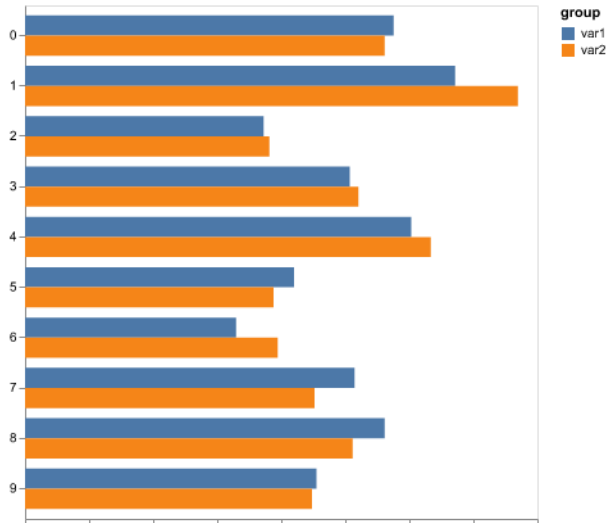
EncQA Question: Are the areas of the circles for var1 and var2 correlated?

Formatted Text Prompt: Answer using only a single word or letter from the options provided.

Are the areas of the circles for var1 and var2 correlated?

Options: no, yes

Task:correlate_values Encoding:length

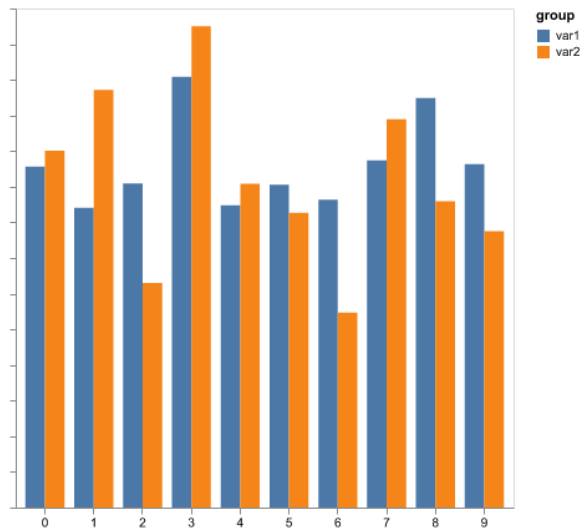


EncQA Question: Are the lengths of the bars for var1 and var2 correlated?

Formatted Text Prompt: Answer using only a single word or letter from the options provided.

Are the lengths of the bars for var1 and var2 correlated?

Options: yes, no

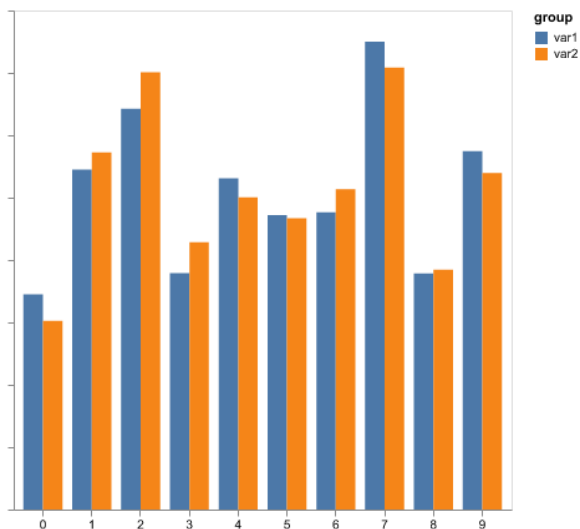


EncQA Question: Are the lengths of the bars for var1 and var2 correlated?

Formatted Text Prompt: Answer using only a single word or letter from the options provided.

Are the lengths of the bars for var1 and var2 correlated?

Options: no, yes

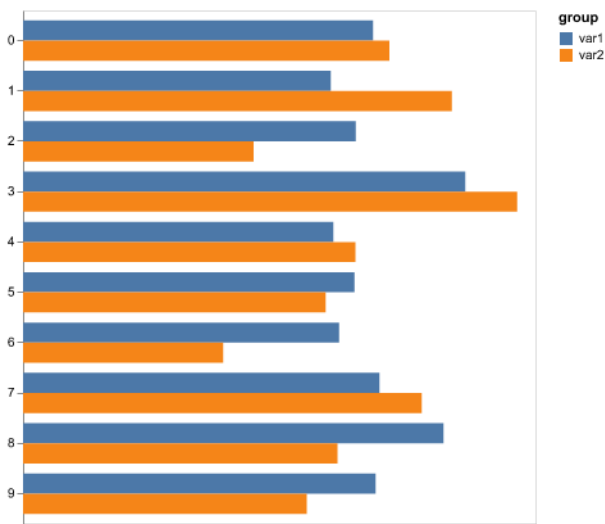


EncQA Question: Are the lengths of the bars for var1 and var2 correlated?

Formatted Text Prompt: Answer using only a single word or letter from the options provided.

Are the lengths of the bars for var1 and var2 correlated?

Options: no, yes

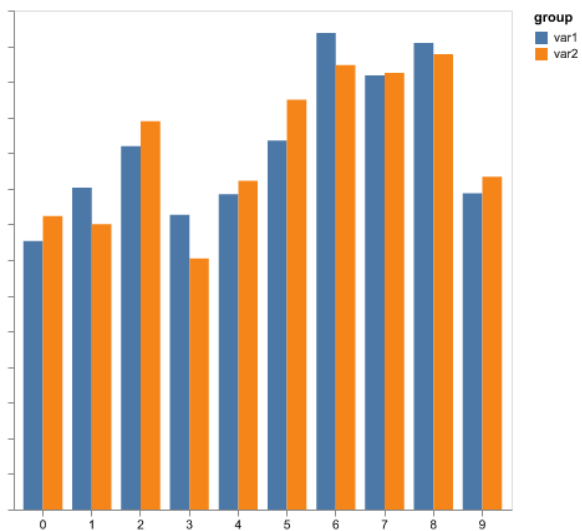


EncQA Question: Are the lengths of the bars for var1 and var2 correlated?

Formatted Text Prompt: Answer using only a single word or letter from the options provided.

Are the lengths of the bars for var1 and var2 correlated?

Options: no, yes



EncQA Question: Are the lengths of the bars for var1 and var2 correlated?

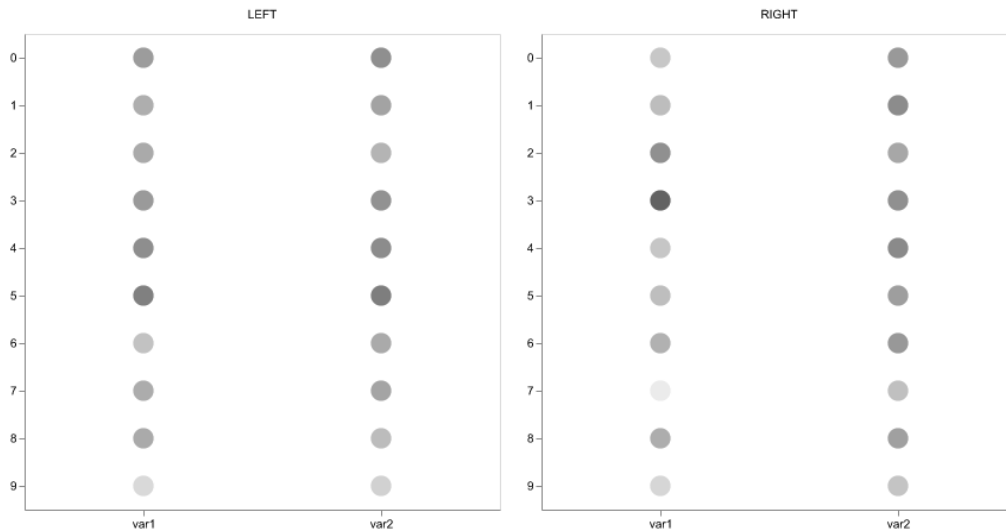
Formatted Text Prompt: Answer using only a single word or letter from the options provided.

Are the lengths of the bars for var1 and var2 correlated?

Options: yes, no

Task:correlate_values_relative

Encoding:color_quantitative

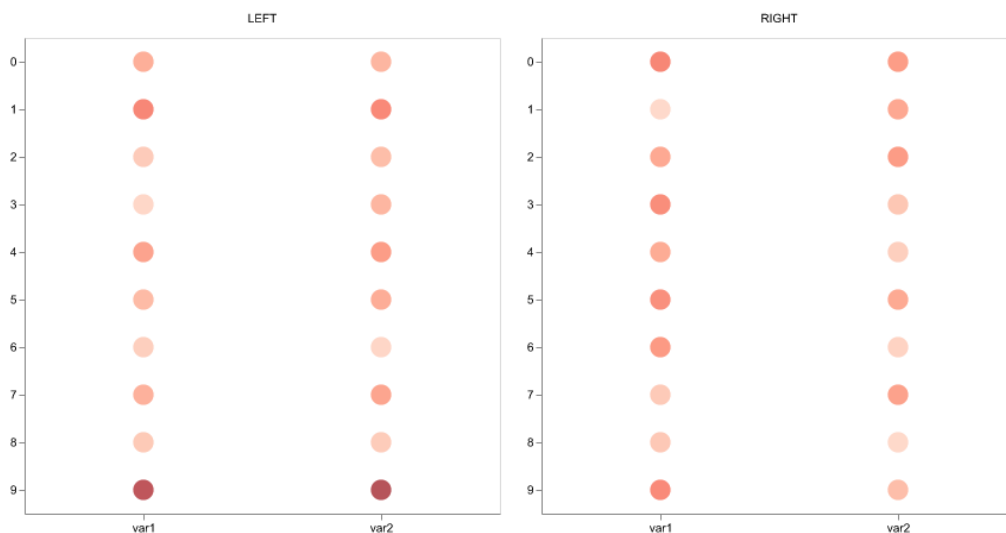


EncQA Question: In which chart are the lightness of the circles for var1 and var2 more correlated?

Formatted Text Prompt: Answer using only a single word or letter from the options provided.

In which chart are the lightness of the circles for var1 and var2 more correlated?

Options: RIGHT, LEFT

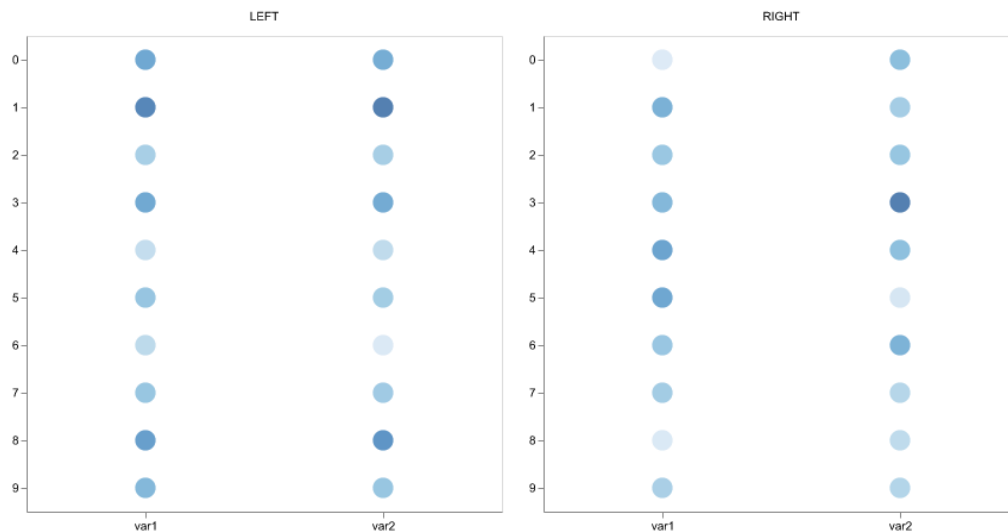


EncQA Question: In which chart are the lightness of the circles for var1 and var2 more correlated?

Formatted Text Prompt: Answer using only a single word or letter from the options provided.

In which chart are the lightness of the circles for var1 and var2 more correlated?

Options: RIGHT, LEFT




EncQA Question: In which chart are the lightness of the circles for var1 and var2 more correlated?

Formatted Text Prompt: Answer using only a single word or letter from the options provided.

In which chart are the lightness of the circles for var1 and var2 more correlated?

Options: LEFT, RIGHT

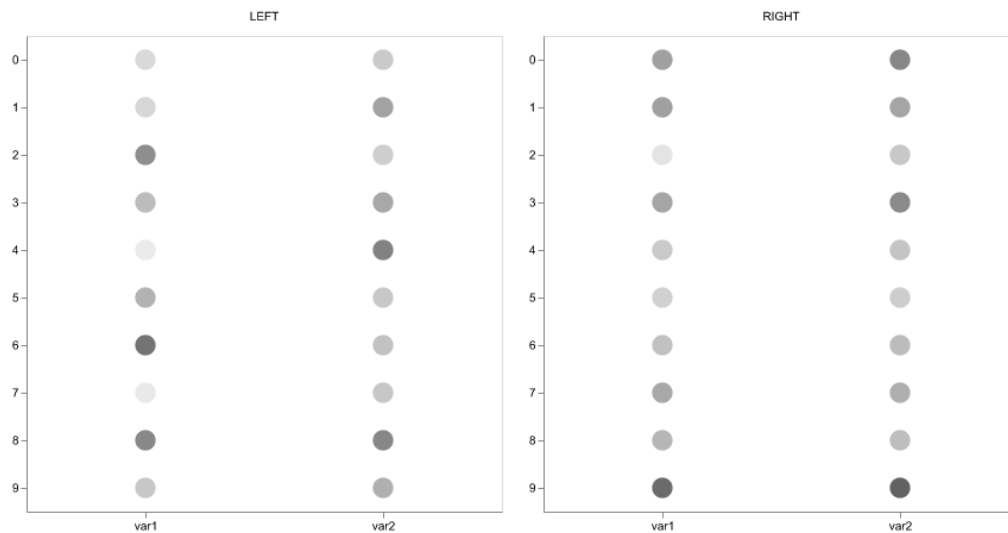


EncQA Question: In which chart are the lightness of the circles for var1 and var2 more correlated?

Formatted Text Prompt: Answer using only a single word or letter from the options provided.

In which chart are the lightness of the circles for var1 and var2 more correlated?

Options: LEFT, RIGHT



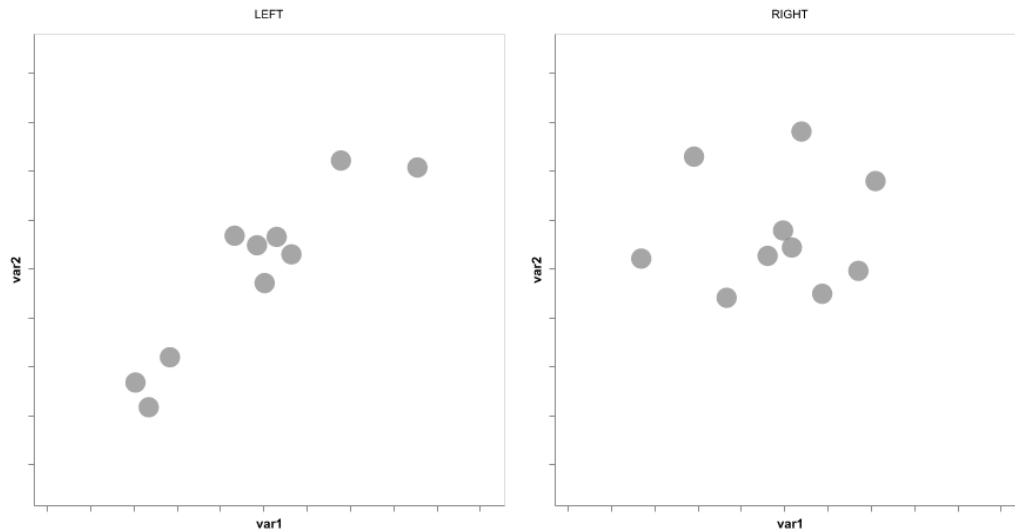
EncQA Question: In which chart are the lightness of the circles for var1 and var2 more correlated?

Formatted Text Prompt: Answer using only a single word or letter from the options provided.

In which chart are the lightness of the circles for var1 and var2 more correlated?

Options: RIGHT, LEFT

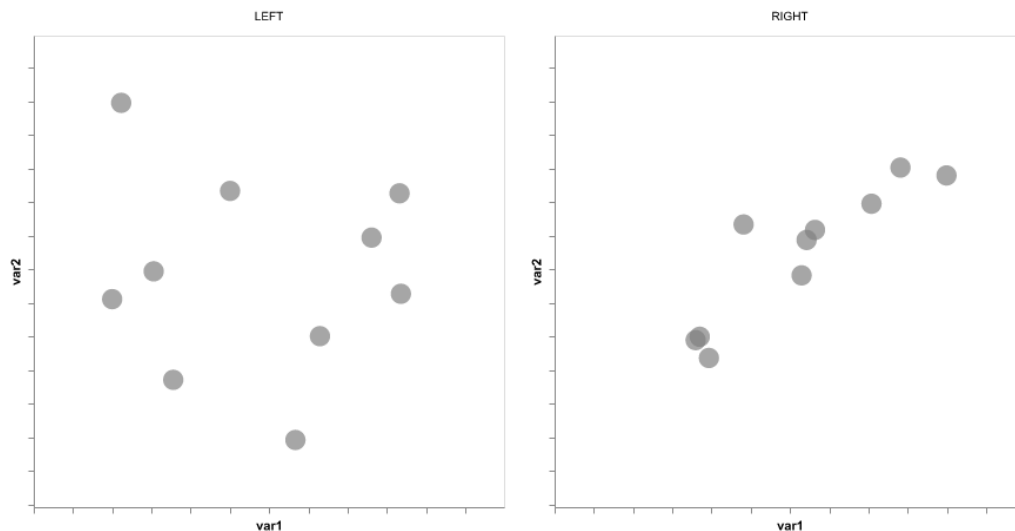
Task:correlate_values_relative Encoding:position



EncQA Question: In which chart are var1 and var2 more correlated?

Formatted Text Prompt: Answer using only a single word or letter from the options provided.
In which chart are var1 and var2 more correlated?

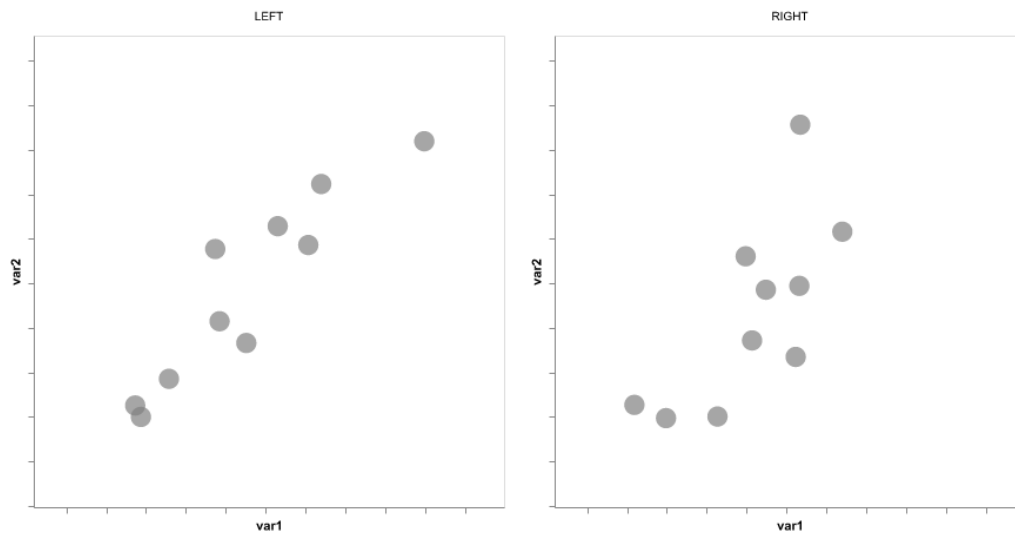
Options: RIGHT, LEFT



EncQA Question: In which chart are var1 and var2 more correlated?

Formatted Text Prompt: Answer using only a single word or letter from the options provided.
In which chart are var1 and var2 more correlated?

Options: LEFT, RIGHT

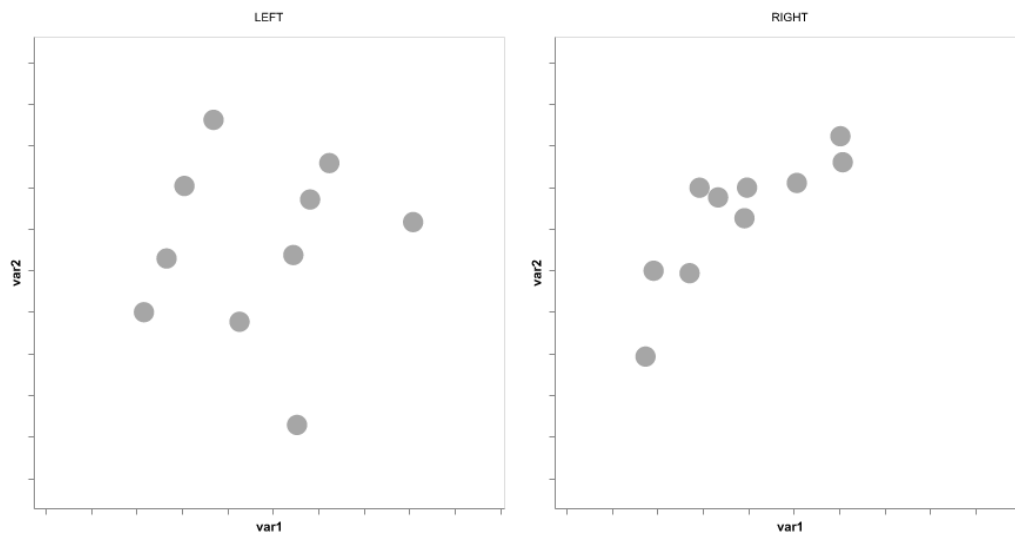


EncQA Question: In which chart are var1 and var2 more correlated?

Formatted Text Prompt: Answer using only a single word or letter from the options provided.

In which chart are var1 and var2 more correlated?

Options: LEFT, RIGHT

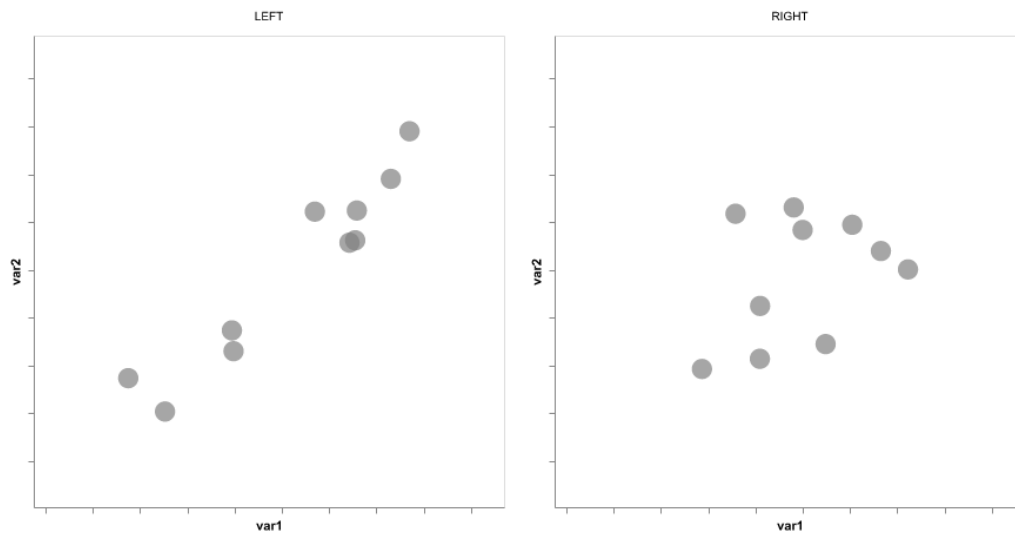


EncQA Question: In which chart are var1 and var2 more correlated?

Formatted Text Prompt: Answer using only a single word or letter from the options provided.

In which chart are var1 and var2 more correlated?

Options: RIGHT, LEFT



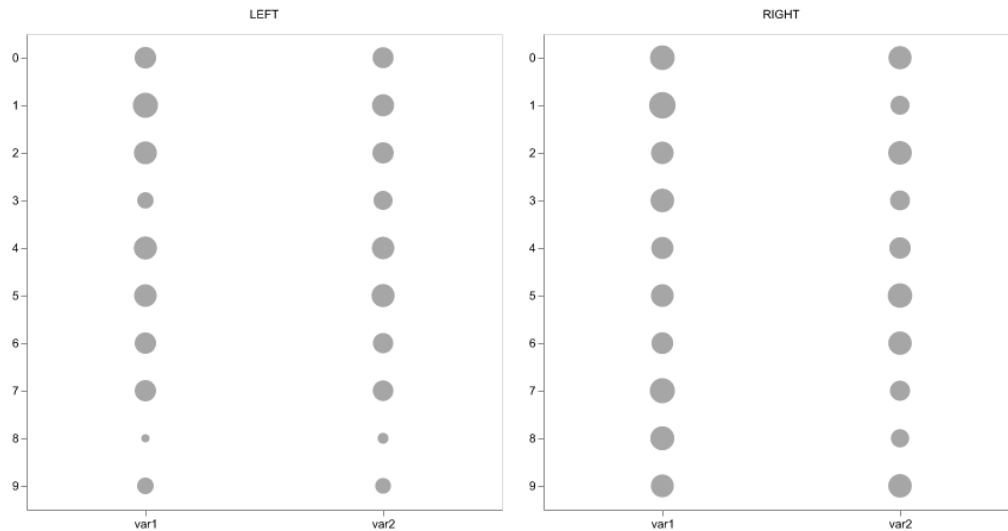
EncQA Question: In which chart are var1 and var2 more correlated?

Formatted Text Prompt: Answer using only a single word or letter from the options provided.

In which chart are var1 and var2 more correlated?

Options: RIGHT, LEFT

Task:correlate_values_relative Encoding:area

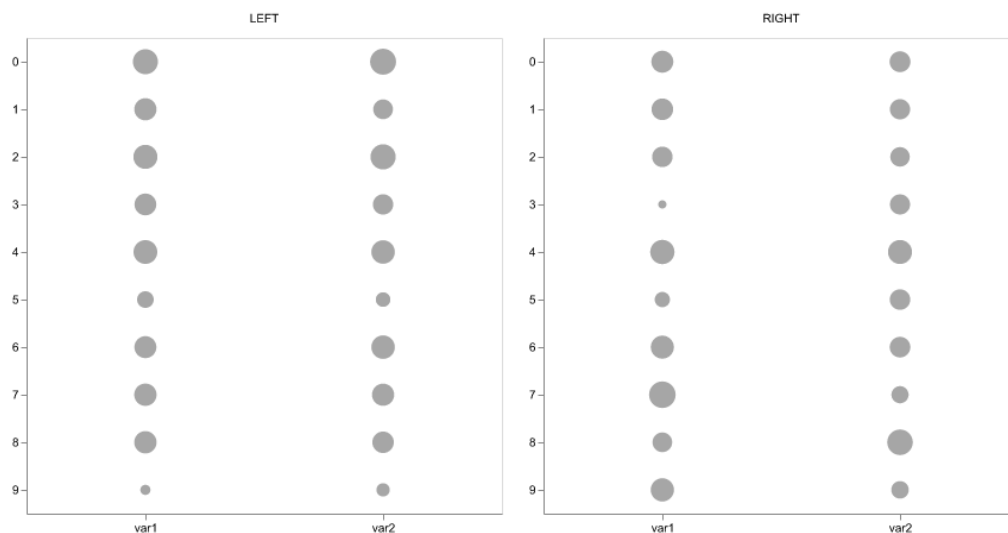


EncQA Question: In which chart are the areas of the circles for var1 and var2 more correlated?

Formatted Text Prompt: Answer using only a single word or letter from the options provided.

In which chart are the areas of the circles for var1 and var2 more correlated?

Options: RIGHT, LEFT

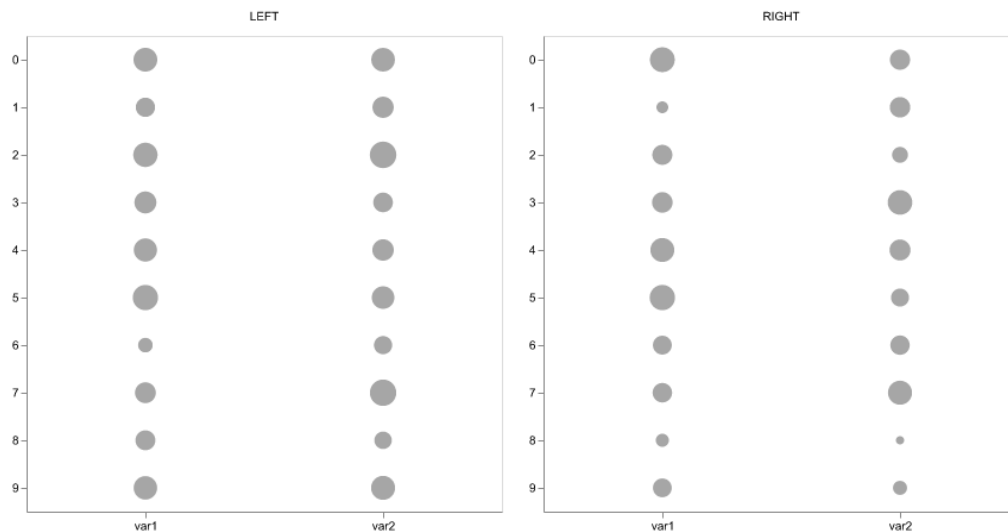


EncQA Question: In which chart are the areas of the circles for var1 and var2 more correlated?

Formatted Text Prompt: Answer using only a single word or letter from the options provided.

In which chart are the areas of the circles for var1 and var2 more correlated?

Options: RIGHT, LEFT




EncQA Question: In which chart are the areas of the circles for var1 and var2 more correlated?

Formatted Text Prompt: Answer using only a single word or letter from the options provided.

In which chart are the areas of the circles for var1 and var2 more correlated?

Options: RIGHT, LEFT

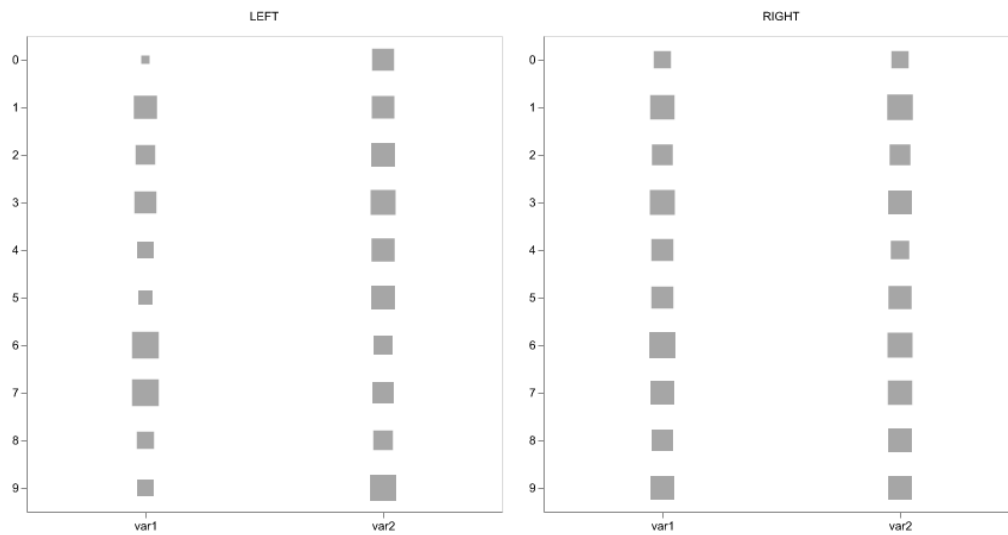


EncQA Question: In which chart are the areas of the squares for var1 and var2 more correlated?

Formatted Text Prompt: Answer using only a single word or letter from the options provided.

In which chart are the areas of the squares for var1 and var2 more correlated?

Options: RIGHT, LEFT



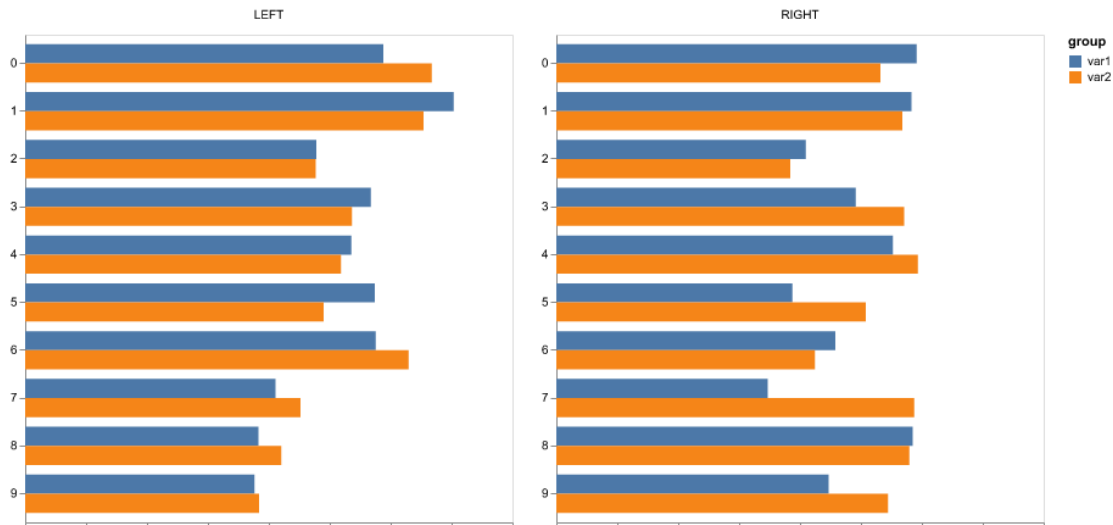
EncQA Question: In which chart are the areas of the squares for var1 and var2 more correlated?

Formatted Text Prompt: Answer using only a single word or letter from the options provided.

In which chart are the areas of the squares for var1 and var2 more correlated?

Options: RIGHT, LEFT

Task:correlate_values_relative Encoding:length

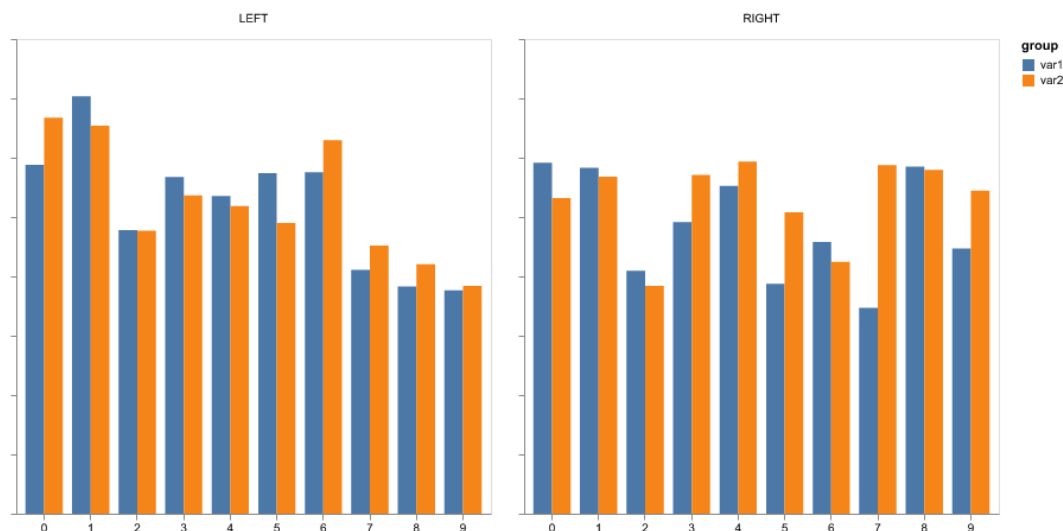


EncQA Question: In which chart are the lengths of the bars for var1 and var2 more correlated?

Formatted Text Prompt: Answer using only a single word or letter from the options provided.

In which chart are the lengths of the bars for var1 and var2 more correlated?

Options: RIGHT, LEFT

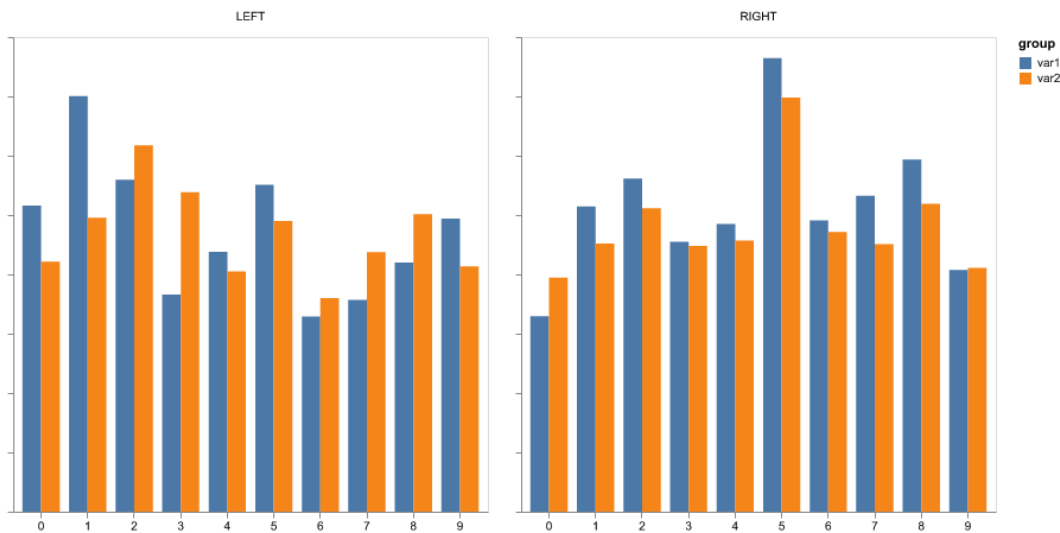


EncQA Question: In which chart are the lengths of the bars for var1 and var2 more correlated?

Formatted Text Prompt: Answer using only a single word or letter from the options provided.

In which chart are the lengths of the bars for var1 and var2 more correlated?

Options: LEFT, RIGHT



EncQA Question: In which chart are the lengths of the bars for var1 and var2 more correlated?

Formatted Text Prompt: Answer using only a single word or letter from the options provided.

In which chart are the lengths of the bars for var1 and var2 more correlated?

Options: LEFT, RIGHT

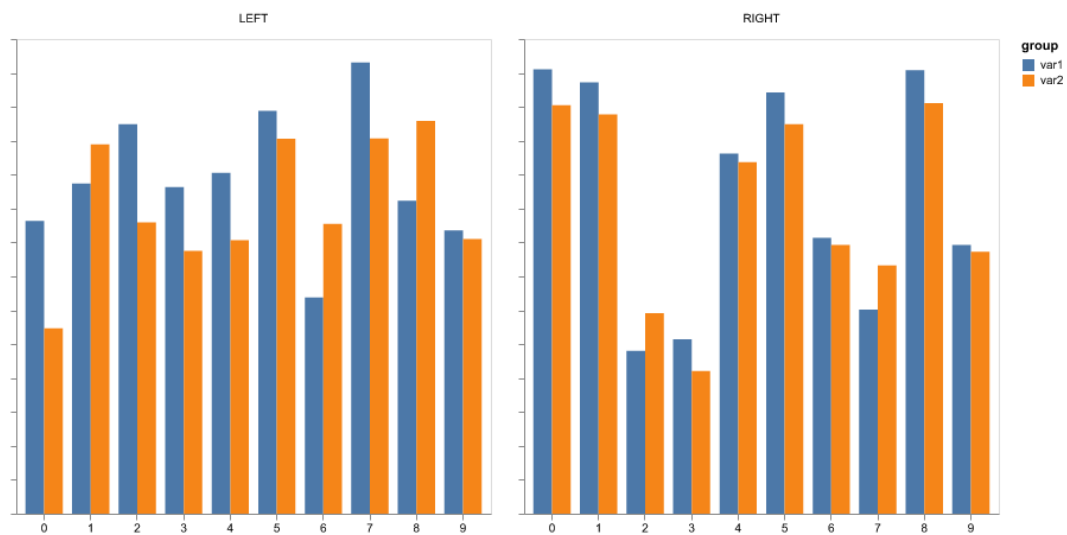


EncQA Question: In which chart are the lengths of the bars for var1 and var2 more correlated?

Formatted Text Prompt: Answer using only a single word or letter from the options provided.

In which chart are the lengths of the bars for var1 and var2 more correlated?

Options: RIGHT, LEFT



EncQA Question: In which chart are the lengths of the bars for var1 and var2 more correlated?

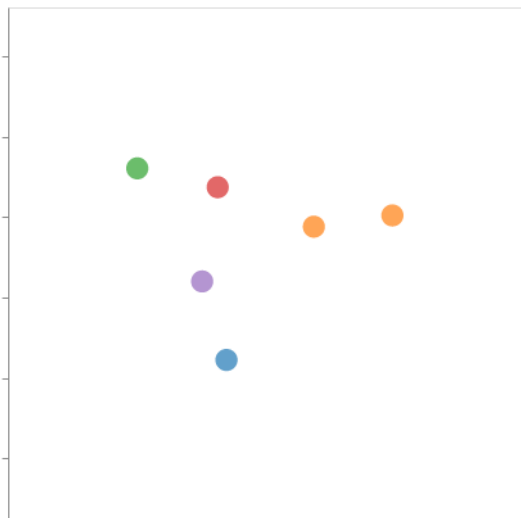
Formatted Text Prompt: Answer using only a single word or letter from the options provided.

In which chart are the lengths of the bars for var1 and var2 more correlated?

Options: RIGHT, LEFT

Task:compute_derived_value_exact

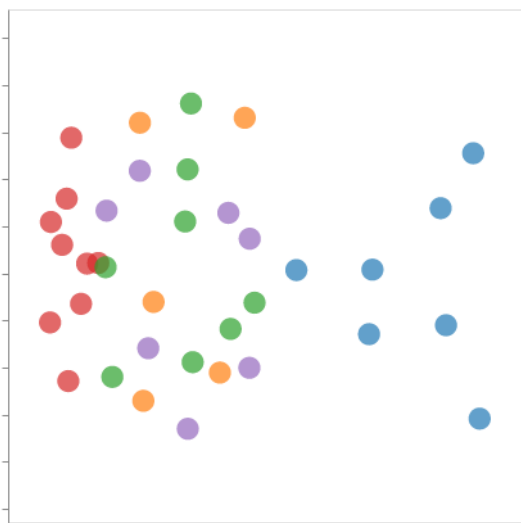
Encoding:color_nominal



EncQA Question: What is the average number of observations per color?

Formatted Text Prompt: Answer using only a single number.

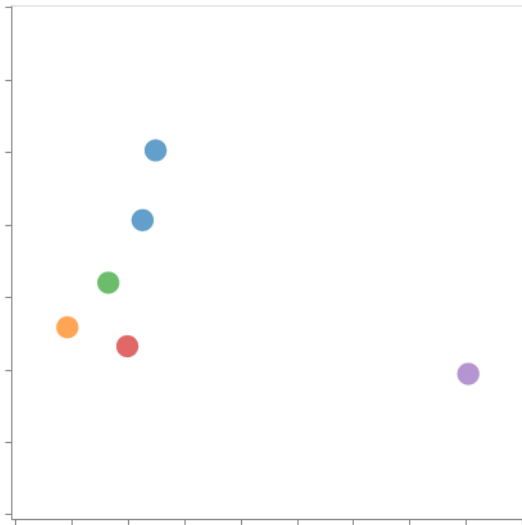
What is the average number of observations per color?



EncQA Question: What is the average number of observations per color?

Formatted Text Prompt: Answer using only a single number.

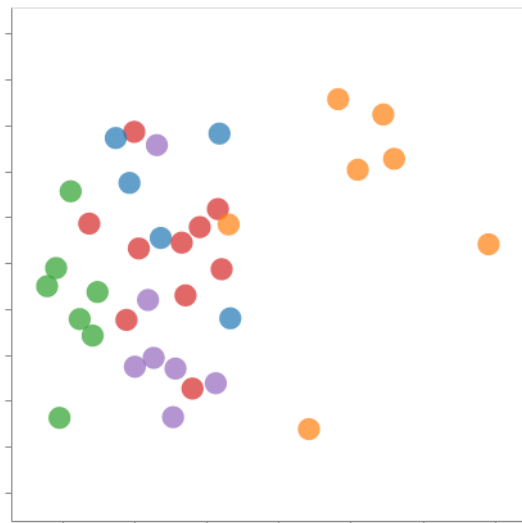
What is the average number of observations per color?



EncQA Question: What is the average number of observations per color?

Formatted Text Prompt: Answer using only a single number.

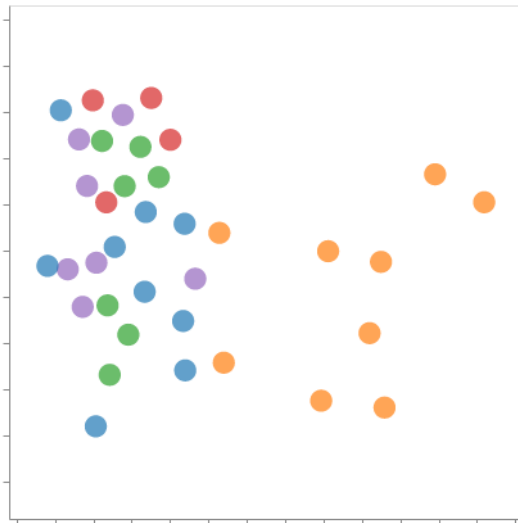
What is the average number of observations per color?



EncQA Question: What is the average number of observations per color?

Formatted Text Prompt: Answer using only a single number.

What is the average number of observations per color?



EncQA Question: What is the average number of observations per color?

Formatted Text Prompt: Answer using only a single number.

What is the average number of observations per color?

Task:compute_derived_value_exact

Encoding:color_quantitative



EncQA Question: What is the average value of Var?

Formatted Text Prompt: Answer using only a single number.


What is the average value of Var?



EncQA Question: What is the average value of Var?


Formatted Text Prompt: Answer using only a single number.

What is the average value of Var?



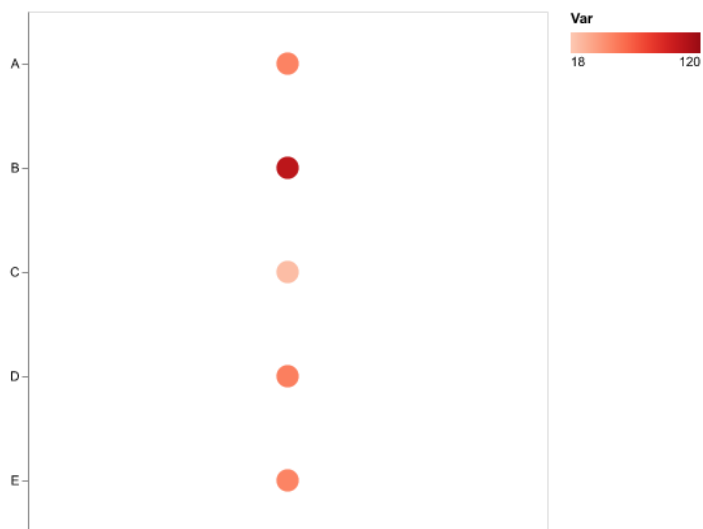
EncQA Question: What is the average value of Var?

Formatted Text Prompt: Answer using only a single number.
What is the average value of Var?



EncQA Question: What is the average value of Var?

Formatted Text Prompt: Answer using only a single number.
What is the average value of Var?

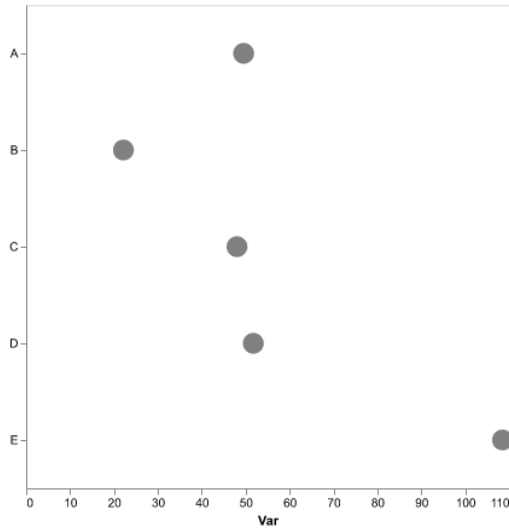


EncQA Question: What is the average value of Var?

Formatted Text Prompt: Answer using only a single number.

What is the average value of Var?

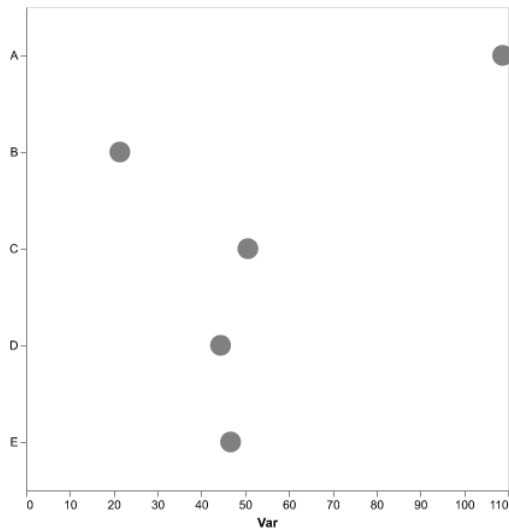
Task:compute_derived_value_exact Encoding:position



EncQA Question: What is the average value of Var?

Formatted Text Prompt: Answer using only a single number.

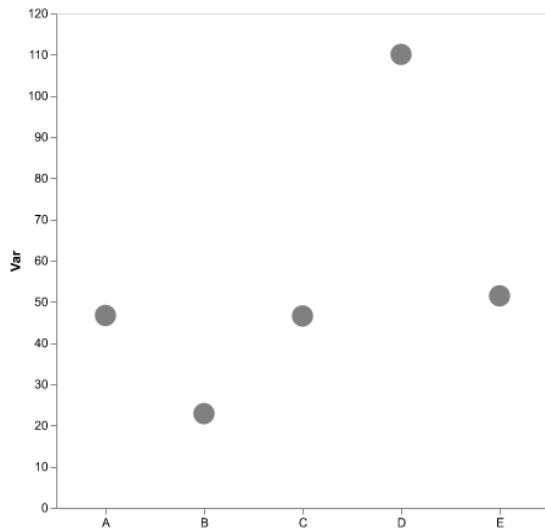
What is the average value of Var?



EncQA Question: What is the average value of Var?

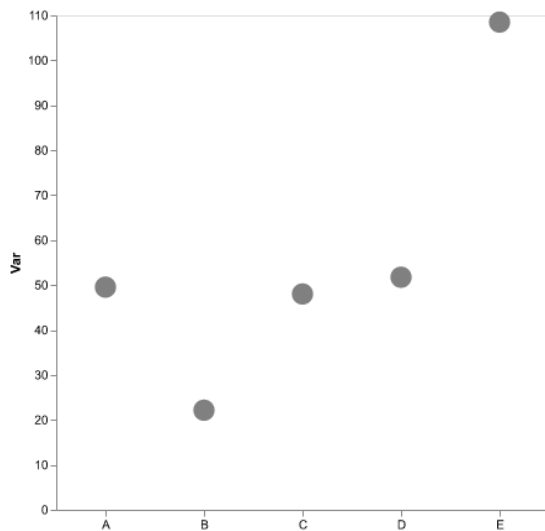
Formatted Text Prompt: Answer using only a single number.

What is the average value of Var?



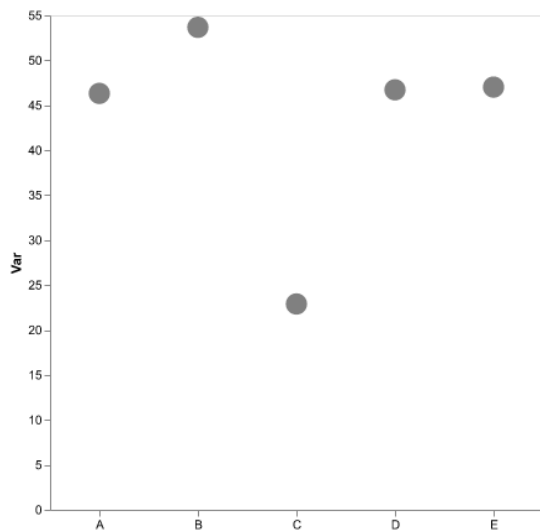
EncQA Question: What is the average value of Var?

Formatted Text Prompt: Answer using only a single number.
What is the average value of Var?



EncQA Question: What is the average value of Var?

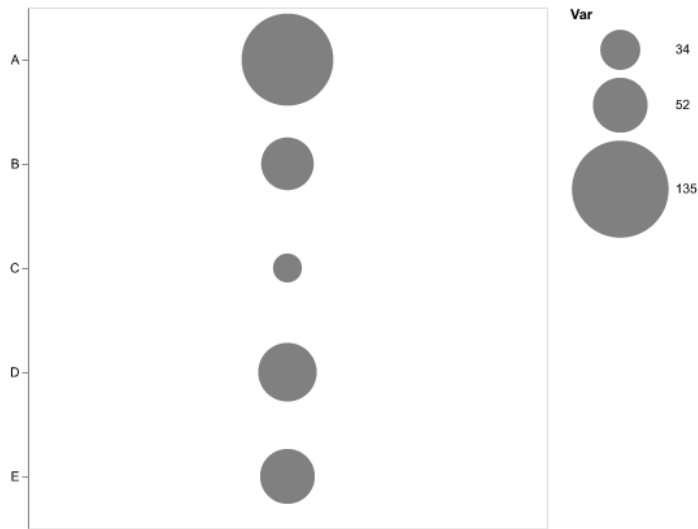
Formatted Text Prompt: Answer using only a single number.
What is the average value of Var?



EncQA Question: What is the average value of Var?

Formatted Text Prompt: Answer using only a single number.
What is the average value of Var?


Task:compute_derived_value_exact Encoding:area



EncQA Question: What is the average value of Var?

Formatted Text Prompt: Answer using only a single number.


What is the average value of Var?



EncQA Question: What is the average value of Var?


Formatted Text Prompt: Answer using only a single number.

What is the average value of Var?




EncQA Question: What is the average value of Var?

Formatted Text Prompt: Answer using only a single number.
What is the average value of Var?



EncQA Question: What is the average value of Var?

Formatted Text Prompt: Answer using only a single number.
What is the average value of Var?



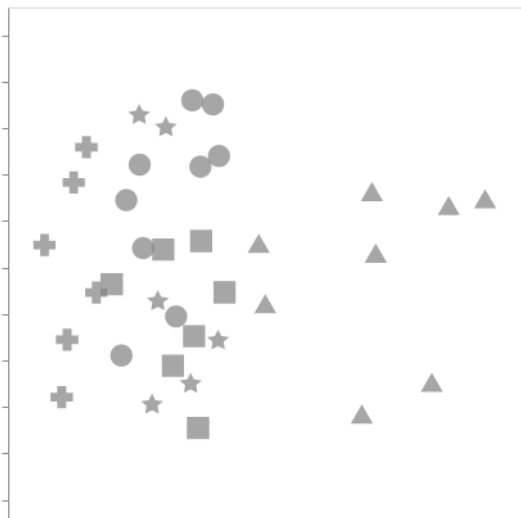
EncQA Question: What is the average value of Var?

Formatted Text Prompt: Answer using only a single number.

What is the average value of Var?

Task:compute_derived_value_exact

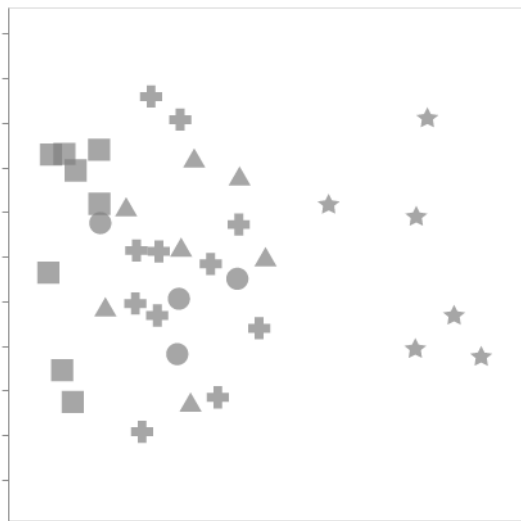
Encoding:shape



EncQA Question: What is the average number of observations per shape?

Formatted Text Prompt: Answer using only a single number.

What is the average number of observations per shape?



EncQA Question: What is the average number of observations per shape?

Formatted Text Prompt: Answer using only a single number.

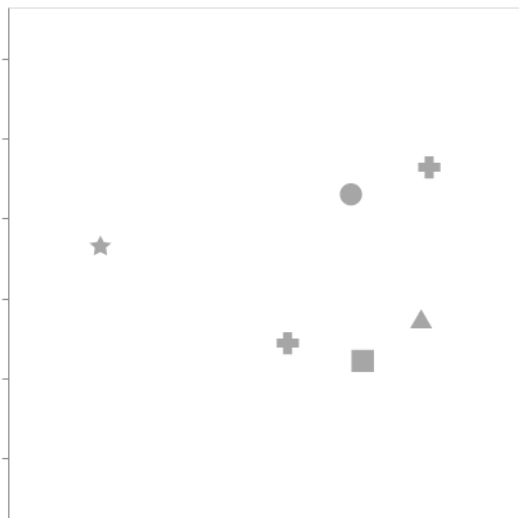
What is the average number of observations per shape?



EncQA Question: What is the average number of observations per shape?

Formatted Text Prompt: Answer using only a single number.

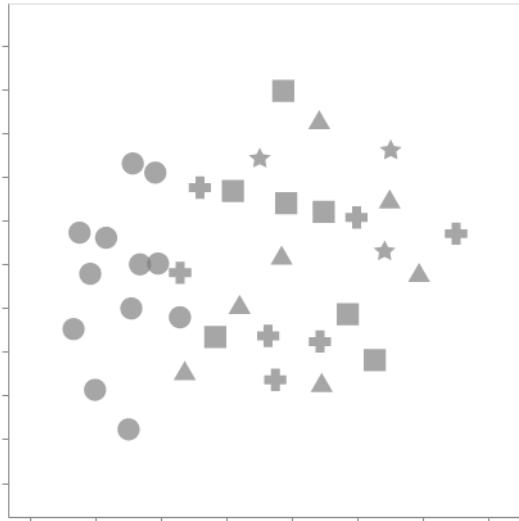
What is the average number of observations per shape?



EncQA Question: What is the average number of observations per shape?

Formatted Text Prompt: Answer using only a single number.

What is the average number of observations per shape?



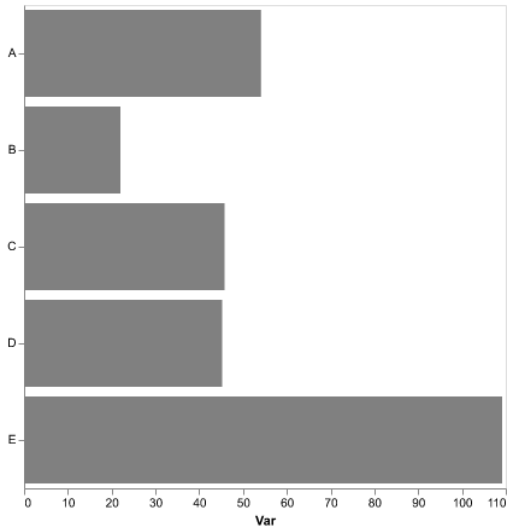
EncQA Question: What is the average number of observations per shape?

Formatted Text Prompt: Answer using only a single number.

What is the average number of observations per shape?

Task:compute_derived_value_exact

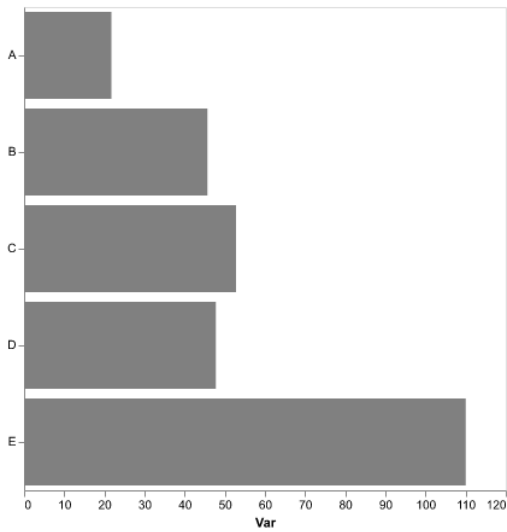
Encoding:length



EncQA Question: What is the average value of Var?

Formatted Text Prompt: Answer using only a single number.

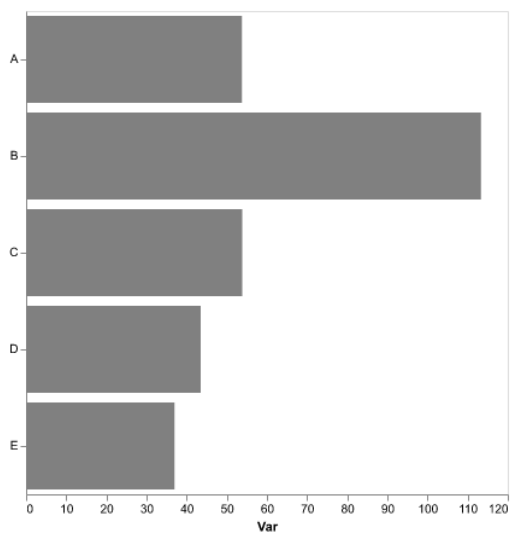
What is the average value of Var?



EncQA Question: What is the average value of Var?

Formatted Text Prompt: Answer using only a single number.

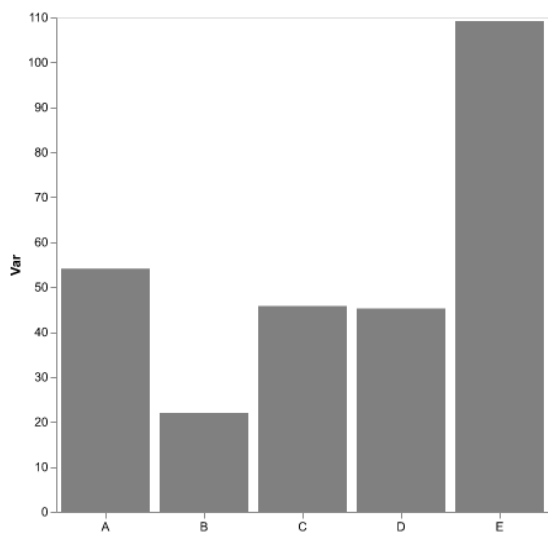
What is the average value of Var?



EncQA Question: What is the average value of Var?

Formatted Text Prompt: Answer using only a single number.

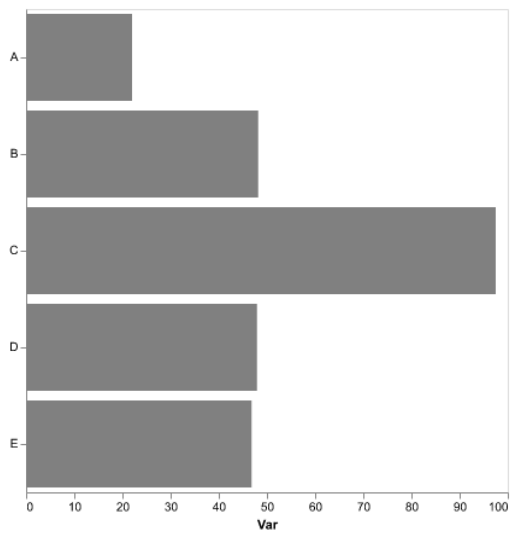
What is the average value of Var?



EncQA Question: What is the average value of Var?

Formatted Text Prompt: Answer using only a single number.

What is the average value of Var?



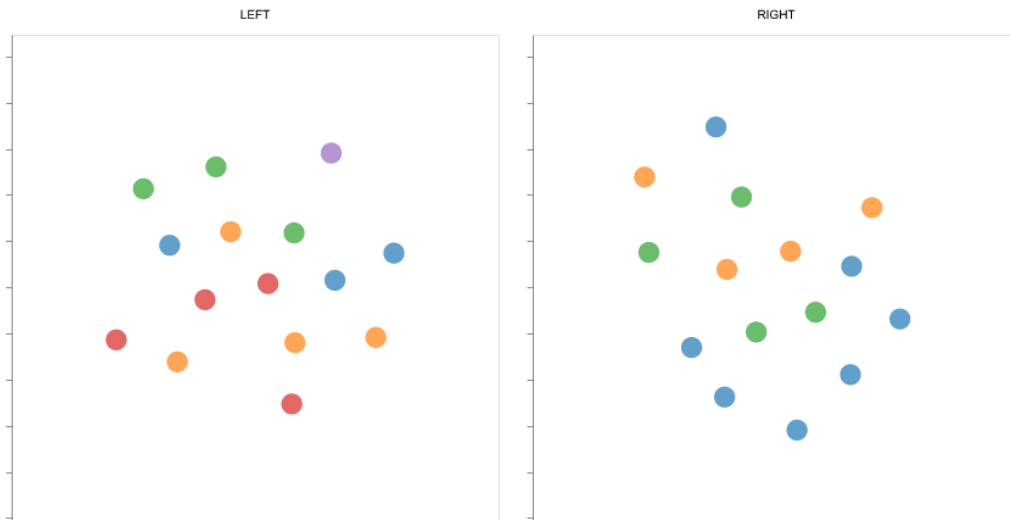
EncQA Question: What is the average value of Var?

Formatted Text Prompt: Answer using only a single number.

What is the average value of Var?

Task:compute_derived_value_relative

Encoding:color_nominal

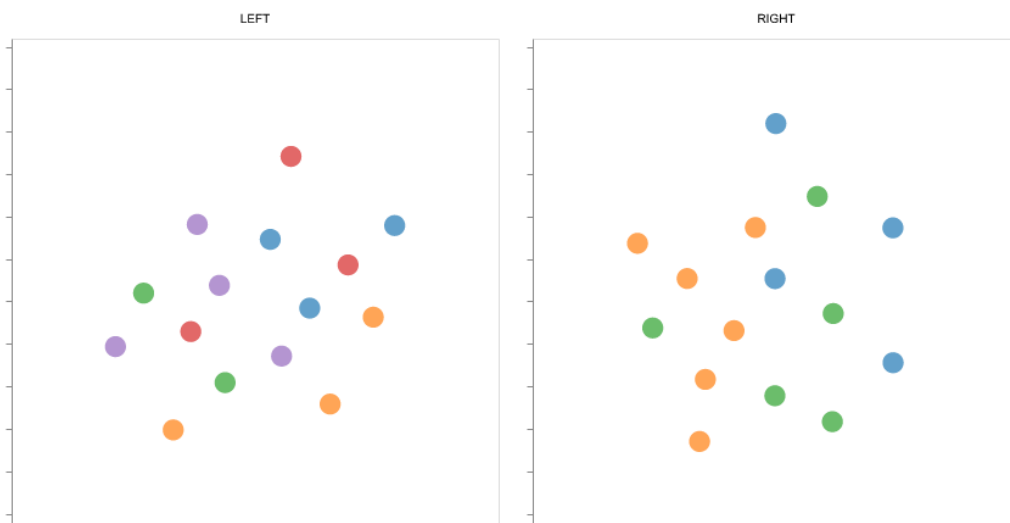


EncQA Question: Which chart has a higher average number of observations per colors

Formatted Text Prompt: Answer using only a single word or letter from the options provided.

Which chart has a higher average number of observations per colors

Options: LEFT, RIGHT

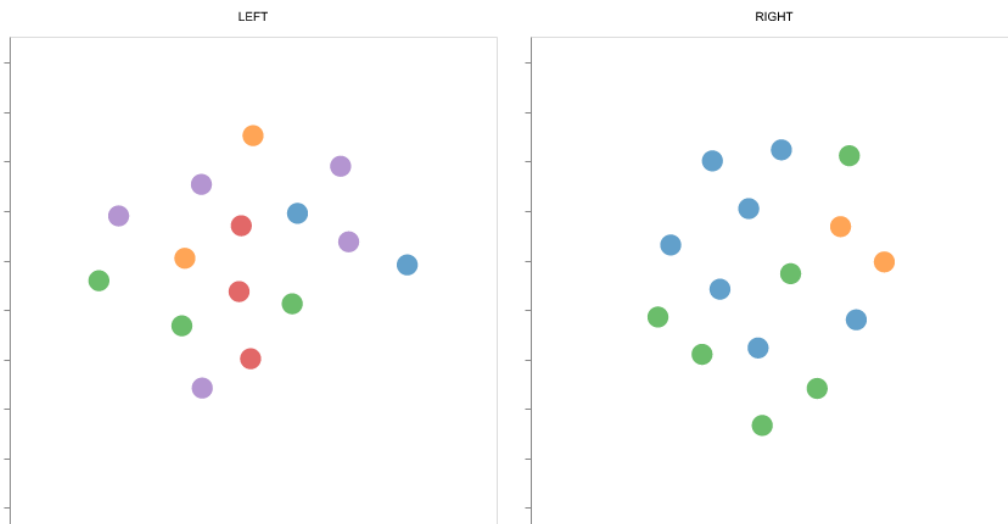


EncQA Question: Which chart has a higher average number of observations per colors

Formatted Text Prompt: Answer using only a single word or letter from the options provided.

Which chart has a higher average number of observations per colors

Options: RIGHT, LEFT

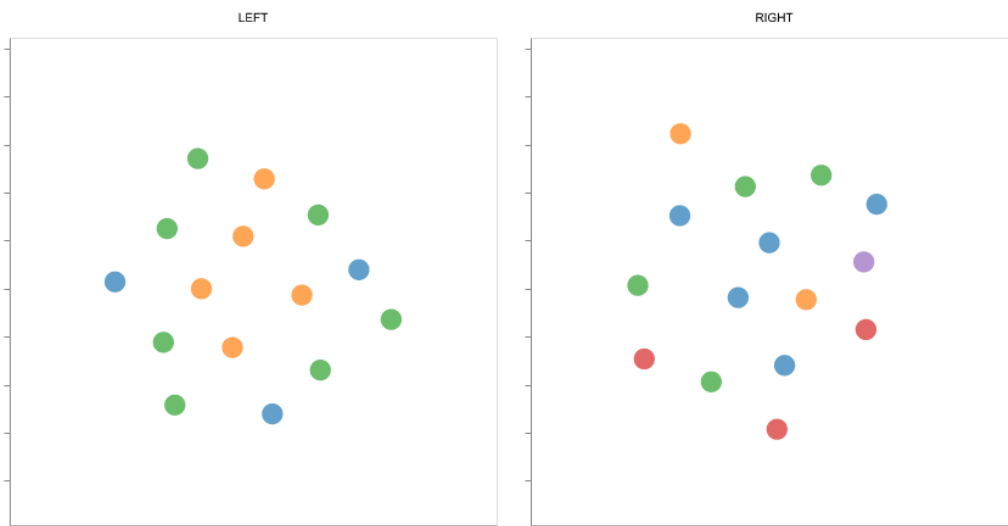


EncQA Question: Which chart has a higher average number of observations per colors

Formatted Text Prompt: Answer using only a single word or letter from the options provided.

Which chart has a higher average number of observations per colors

Options: LEFT, RIGHT

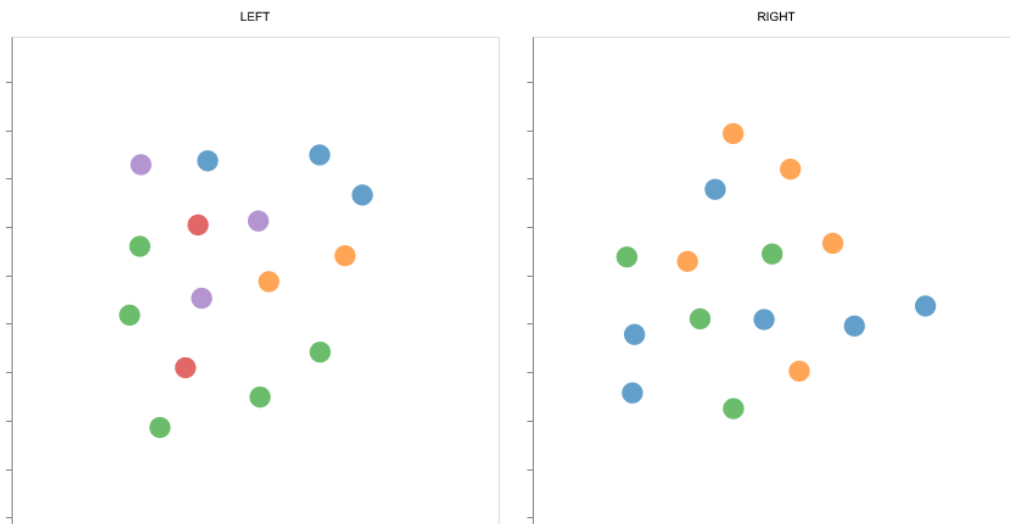


EncQA Question: Which chart has a higher average number of observations per colors

Formatted Text Prompt: Answer using only a single word or letter from the options provided.

Which chart has a higher average number of observations per colors

Options: RIGHT, LEFT



EncQA Question: Which chart has a higher average number of observations per colors

Formatted Text Prompt: Answer using only a single word or letter from the options provided.

Which chart has a higher average number of observations per colors

Options: LEFT, RIGHT

Task:compute_derived_value_relative

Encoding:color_quantitative




EncQA Question: In which chart are the circles darker on average?

Formatted Text Prompt: Answer using only a single word or letter from the options provided.

In which chart are the circles darker on average?

Options: RIGHT, LEFT




EncQA Question: In which chart are the circles darker on average?

Formatted Text Prompt: Answer using only a single word or letter from the options provided.

In which chart are the circles darker on average?

Options: LEFT, RIGHT

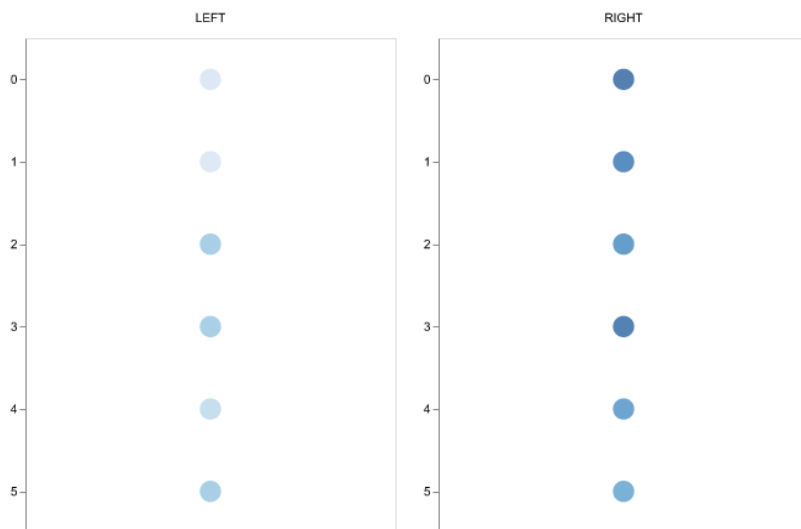


EncQA Question: In which chart are the circles darker on average?

Formatted Text Prompt: Answer using only a single word or letter from the options provided.

In which chart are the circles darker on average?

Options: LEFT, RIGHT



EncQA Question: In which chart are the circles darker on average?

Formatted Text Prompt: Answer using only a single word or letter from the options provided.

In which chart are the circles darker on average?

Options: LEFT, RIGHT



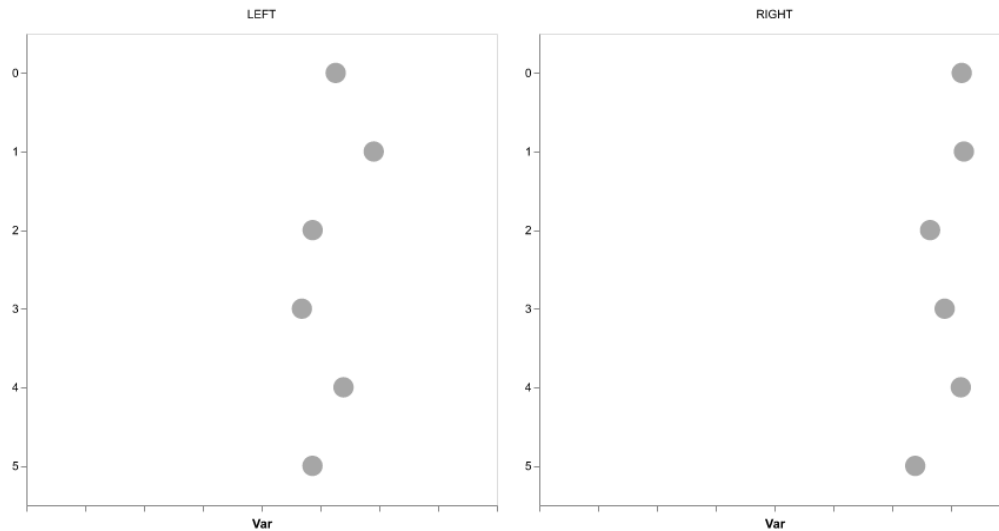
EncQA Question: In which chart are the circles darker on average?

Formatted Text Prompt: Answer using only a single word or letter from the options provided.

In which chart are the circles darker on average?

Options: RIGHT, LEFT

Task:compute_derived_value_relative Encoding:position

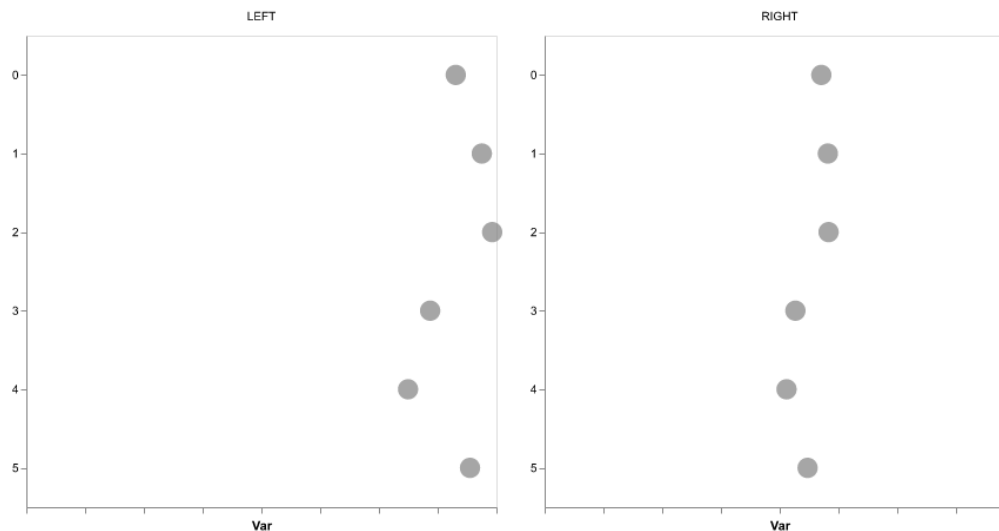


EncQA Question: In which chart are the circles further to the right on average?

Formatted Text Prompt: Answer using only a single word or letter from the options provided.

In which chart are the circles further to the right on average?

Options: RIGHT, LEFT

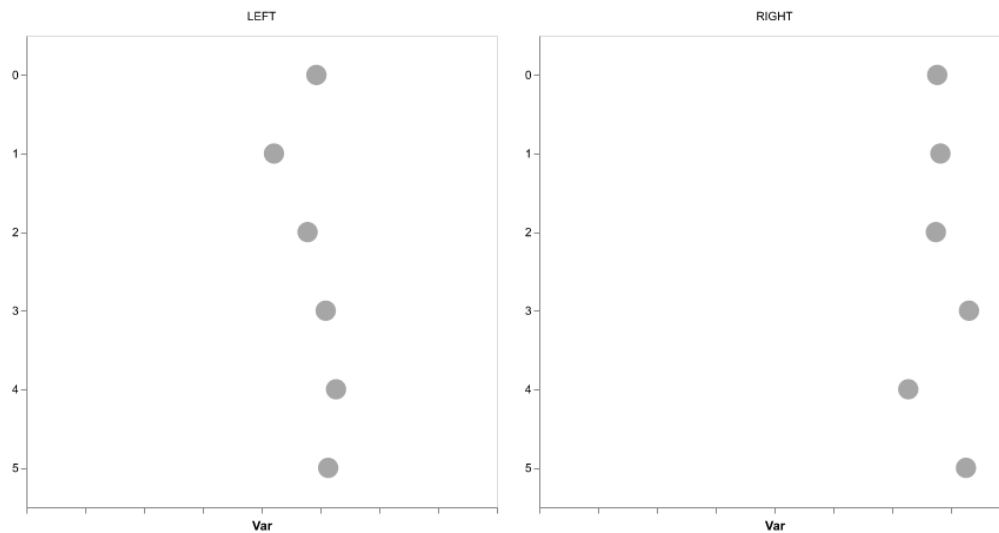


EncQA Question: In which chart are the circles further to the right on average?

Formatted Text Prompt: Answer using only a single word or letter from the options provided.

In which chart are the circles further to the right on average?

Options: RIGHT, LEFT

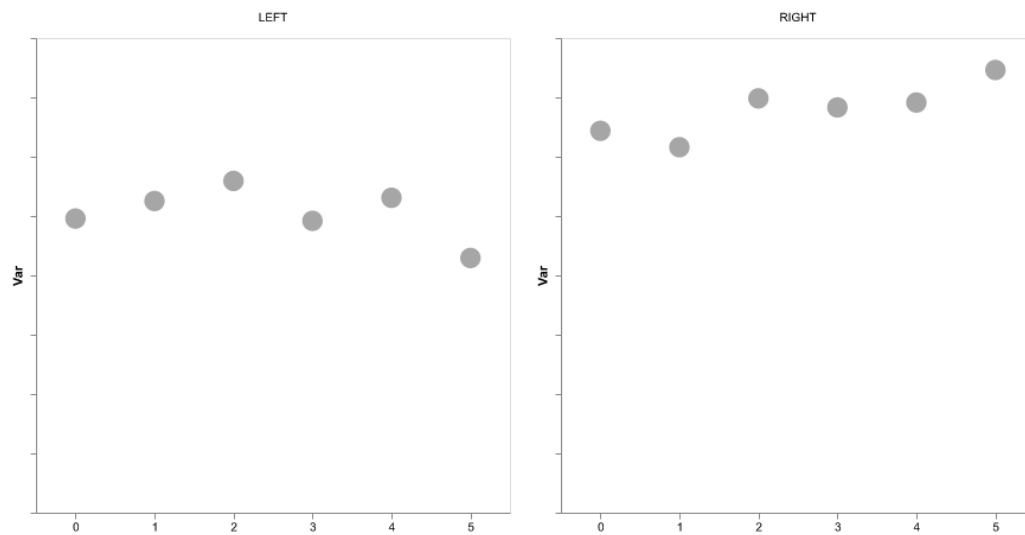


EncQA Question: In which chart are the circles further to the right on average?

Formatted Text Prompt: Answer using only a single word or letter from the options provided.

In which chart are the circles further to the right on average?

Options: LEFT, RIGHT

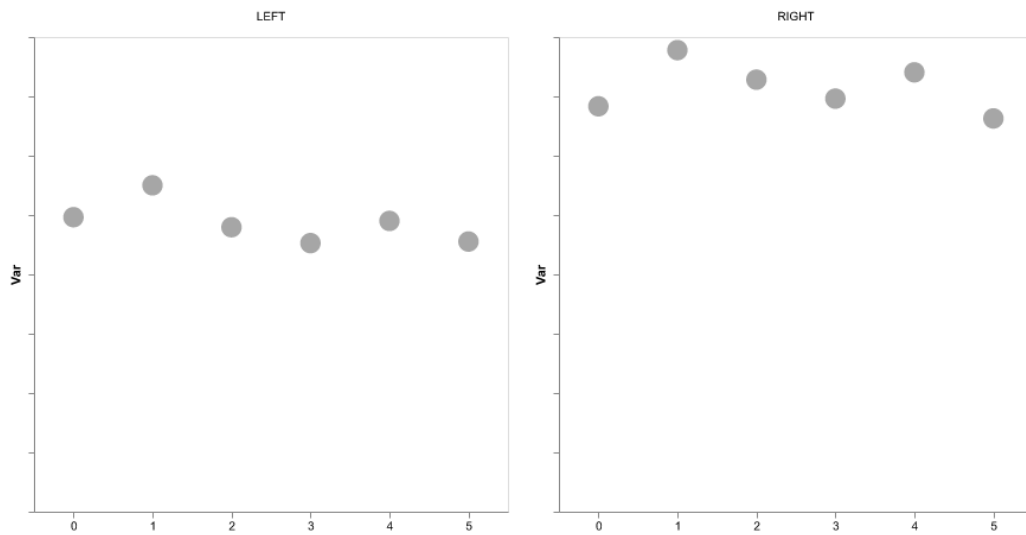


EncQA Question: In which chart are the circles further to the top on average?

Formatted Text Prompt: Answer using only a single word or letter from the options provided.

In which chart are the circles further to the top on average?

Options: RIGHT, LEFT




EncQA Question: In which chart are the circles further to the top on average?

Formatted Text Prompt: Answer using only a single word or letter from the options provided.

In which chart are the circles further to the top on average?

Options: RIGHT, LEFT

Task:compute_derived_value_relative Encoding:area



EncQA Question: In which chart are the areas of the squares larger on average?

Formatted Text Prompt: Answer using only a single word or letter from the options provided.

In which chart are the areas of the squares larger on average?

Options: RIGHT, LEFT



EncQA Question: In which chart are the areas of the squares larger on average?

Formatted Text Prompt: Answer using only a single word or letter from the options provided.

In which chart are the areas of the squares larger on average?

Options: LEFT, RIGHT

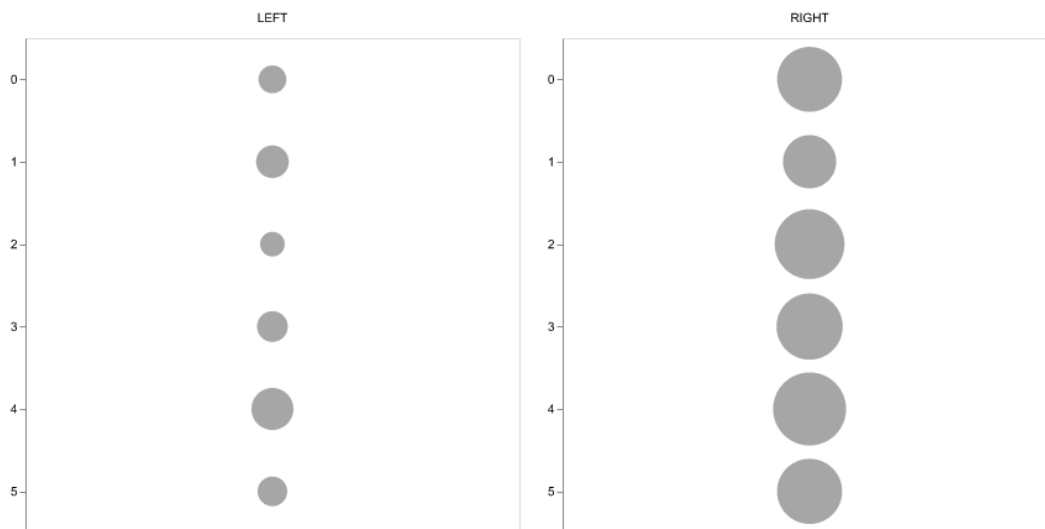


EncQA Question: In which chart are the areas of the circles larger on average?

Formatted Text Prompt: Answer using only a single word or letter from the options provided.

In which chart are the areas of the circles larger on average?

Options: RIGHT, LEFT




EncQA Question: In which chart are the areas of the circles larger on average?

Formatted Text Prompt: Answer using only a single word or letter from the options provided.

In which chart are the areas of the circles larger on average?

Options: RIGHT, LEFT



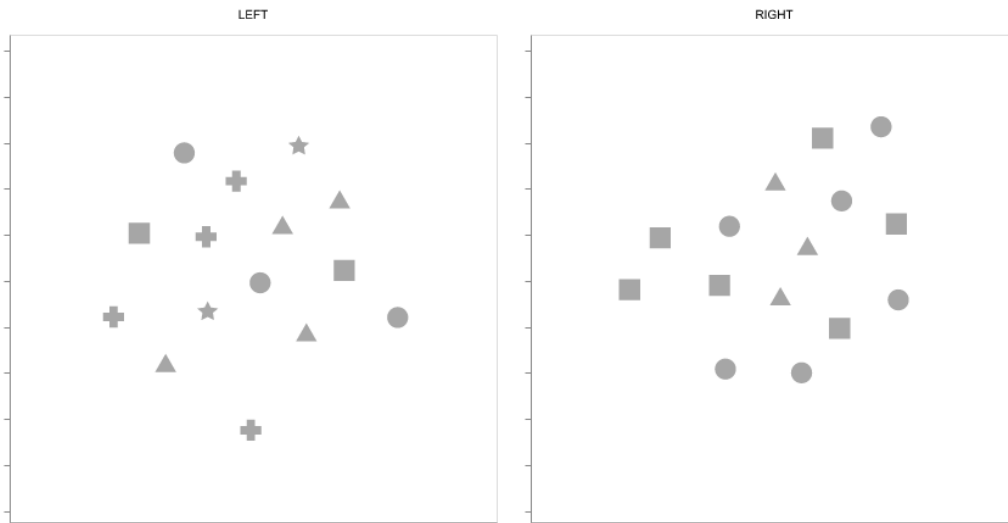
EncQA Question: In which chart are the areas of the squares larger on average?

Formatted Text Prompt: Answer using only a single word or letter from the options provided.

In which chart are the areas of the squares larger on average?

Options: RIGHT, LEFT

Task:compute_derived_value_relative Encoding:shape




EncQA Question: Which chart has a higher average number of observations per shape?

Formatted Text Prompt: Answer using only a single word or letter from the options provided.

Which chart has a higher average number of observations per shape?

Options: RIGHT, LEFT

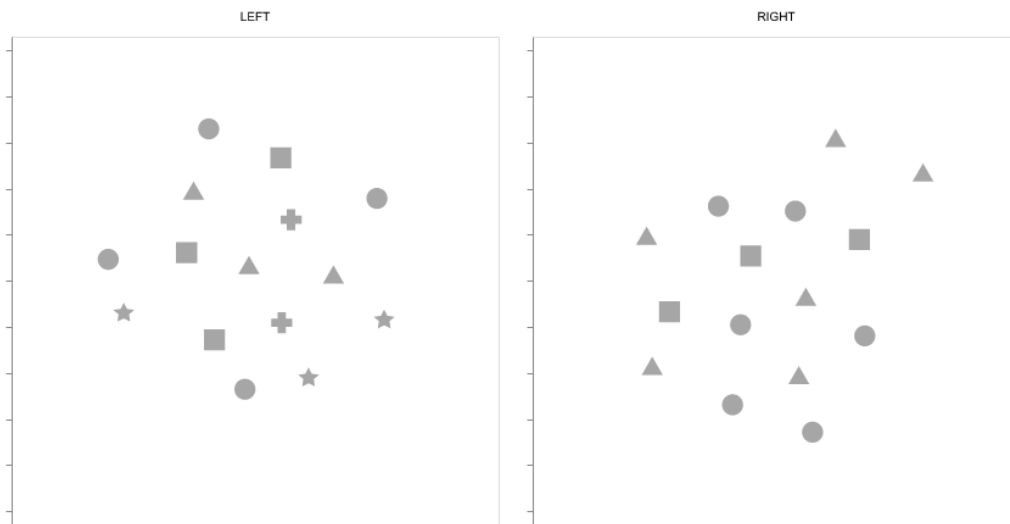


EncQA Question: Which chart has a higher average number of observations per shape?

Formatted Text Prompt: Answer using only a single word or letter from the options provided.

Which chart has a higher average number of observations per shape?

Options: RIGHT, LEFT

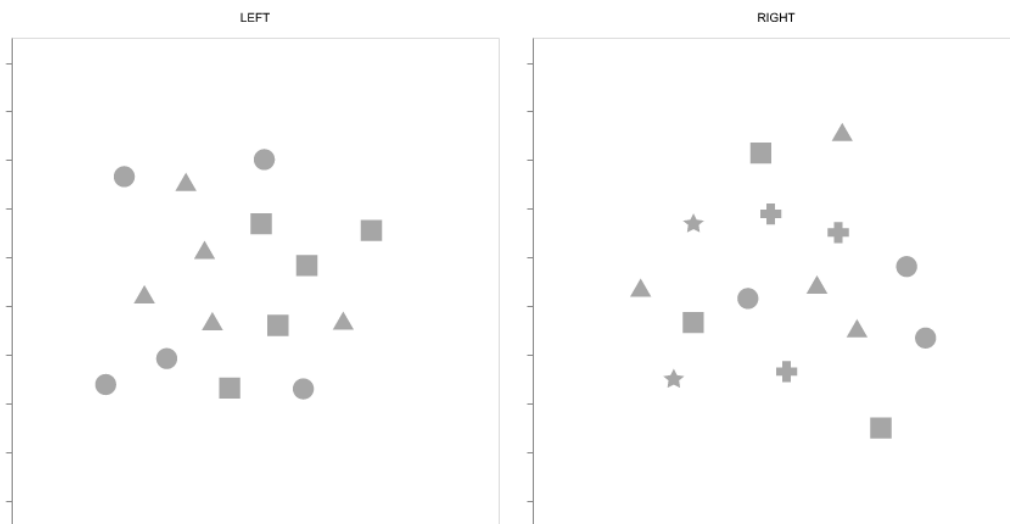


EncQA Question: Which chart has a higher average number of observations per shape?

Formatted Text Prompt: Answer using only a single word or letter from the options provided.

Which chart has a higher average number of observations per shape?

Options: RIGHT, LEFT

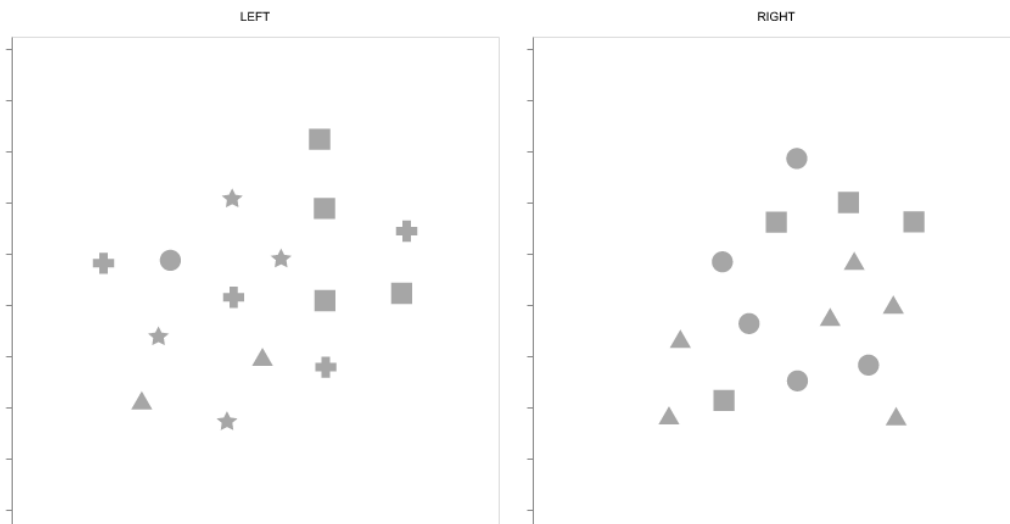


EncQA Question: Which chart has a higher average number of observations per shape?

Formatted Text Prompt: Answer using only a single word or letter from the options provided.

Which chart has a higher average number of observations per shape?

Options: RIGHT, LEFT



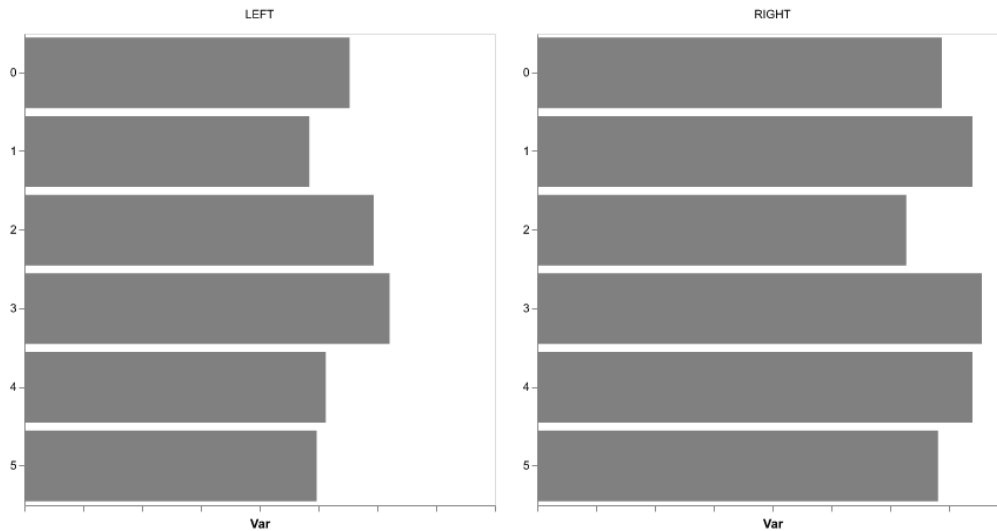
EncQA Question: Which chart has a higher average number of observations per shape?

Formatted Text Prompt: Answer using only a single word or letter from the options provided.

Which chart has a higher average number of observations per shape?

Options: LEFT, RIGHT

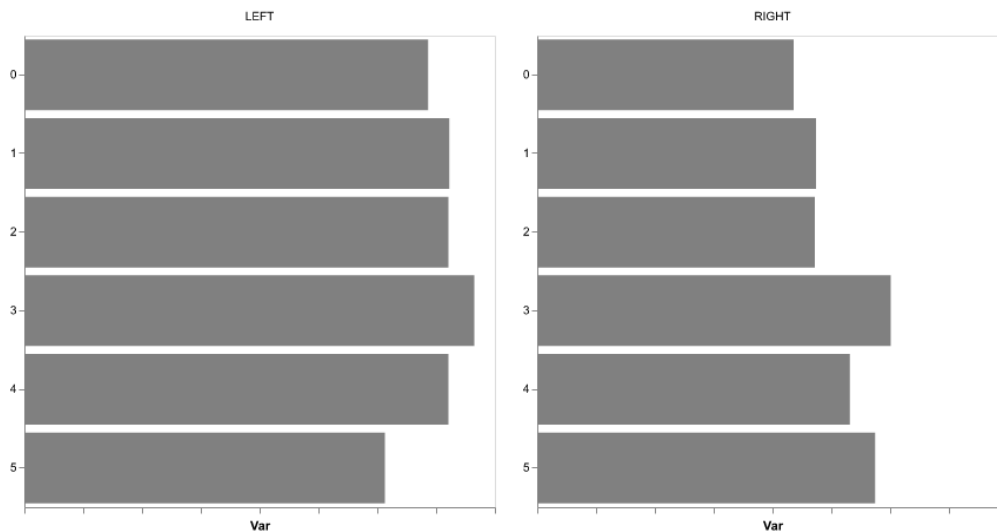
Task:compute_derived_value_relative Encoding:length



EncQA Question: In which chart are the bars longer on average?

Formatted Text Prompt: Answer using only a single word or letter from the options provided.
In which chart are the bars longer on average?

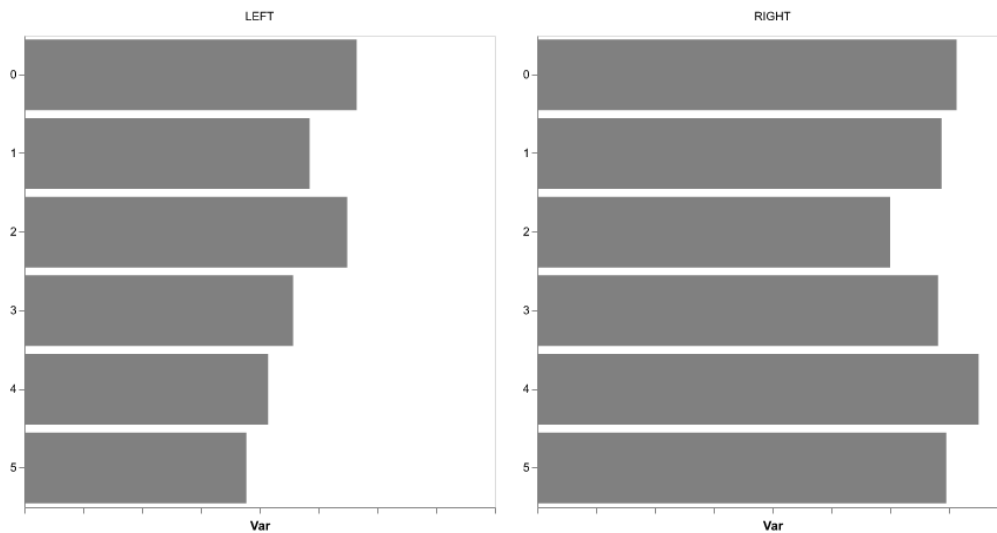
Options: LEFT, RIGHT



EncQA Question: In which chart are the bars longer on average?

Formatted Text Prompt: Answer using only a single word or letter from the options provided.
In which chart are the bars longer on average?

Options: RIGHT, LEFT

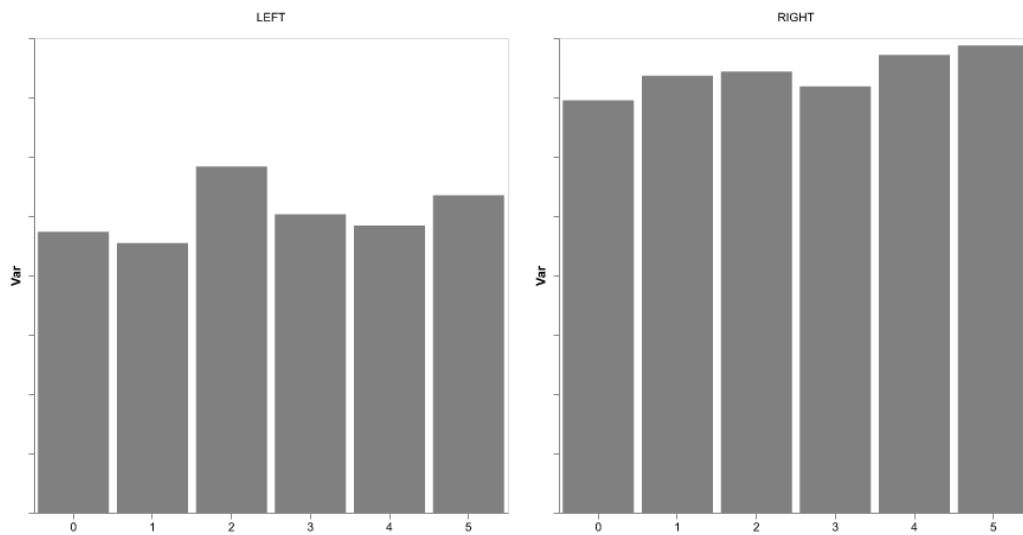


EncQA Question: In which chart are the bars longer on average?

Formatted Text Prompt: Answer using only a single word or letter from the options provided.

In which chart are the bars longer on average?

Options: RIGHT, LEFT

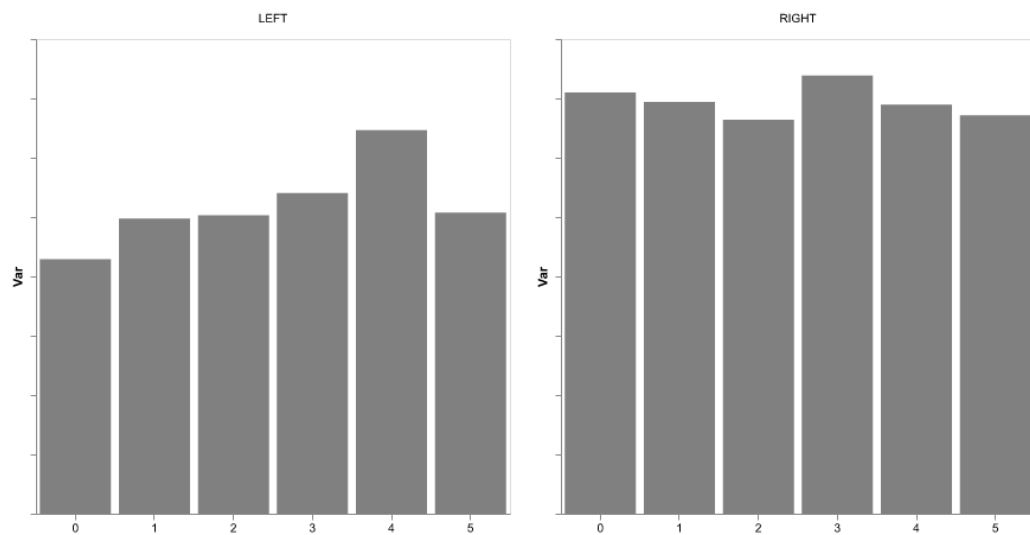


EncQA Question: In which chart are the bars longer on average?

Formatted Text Prompt: Answer using only a single word or letter from the options provided.

In which chart are the bars longer on average?

Options: RIGHT, LEFT



EncQA Question: In which chart are the bars longer on average?

Formatted Text Prompt: Answer using only a single word or letter from the options provided.

In which chart are the bars longer on average?

Options: RIGHT, LEFT