



COVID cases Analysis


Last update as on 06/July/2022 IST 3 pm




Overall Cases



Overall Recovered



Overall Death



Overall Test

Total Covid cases

556,488,743

Total New covid cases

132,143

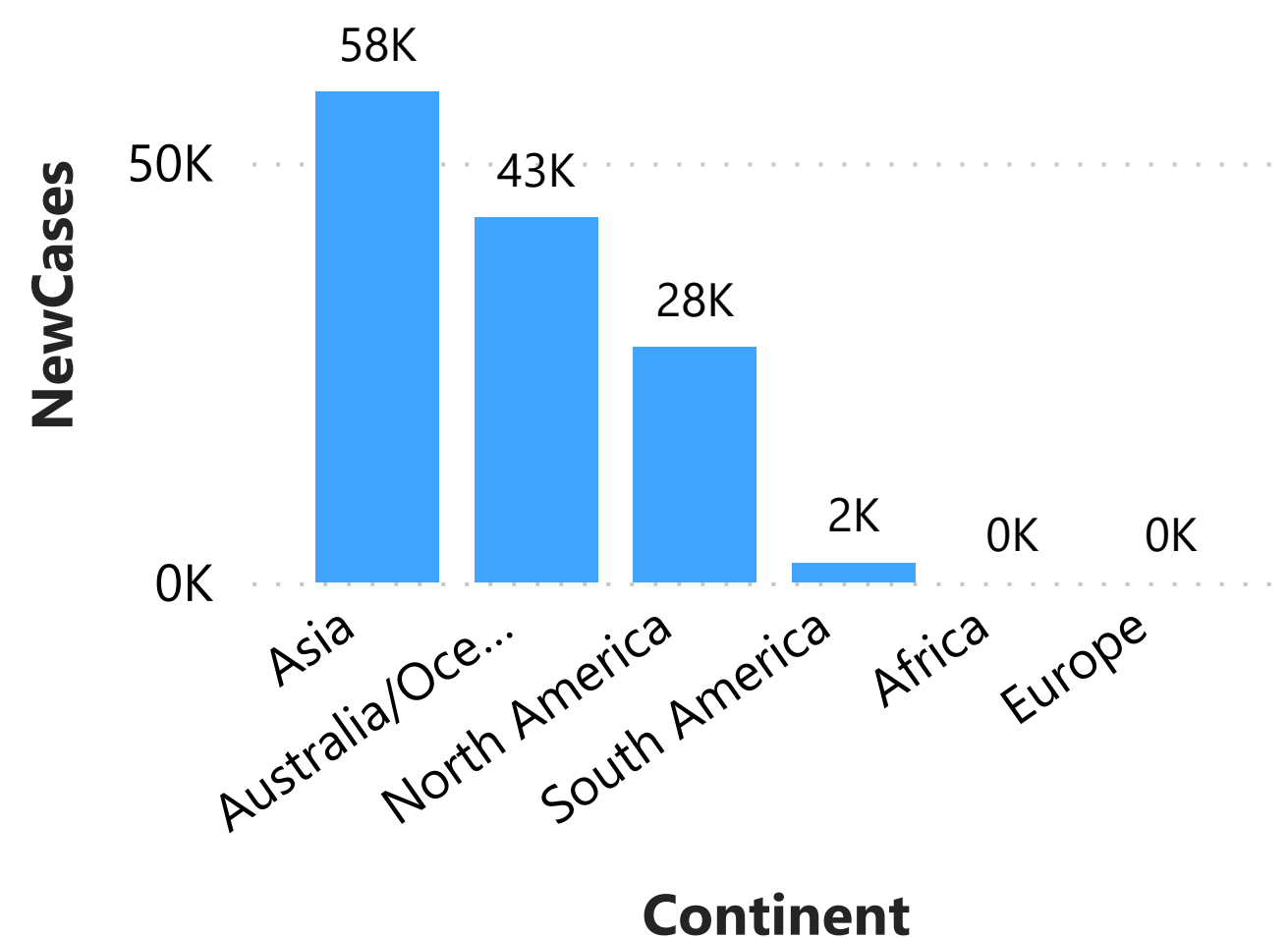
Total Newly recovered cases

60,404

Total New death cases

167

NewCases by Continent



Top 5 Continent Covid Cases (in million)

Europe

275,022.71

Australia/Oceania

230,290.27

North America

177,275.44

TotalCases by Country



Microsoft Bing

© 2023 TomTom, © 2023 Microsoft Corporation, © OpenStreetMap



Overall Recovered Analysis


Last update as on 06/July/2022 IST 3 pm



Overall Cases



Overall Recovered



Overall Death



Overall Test

% of Recovered cases by population

Country	TotalRecovered	% of Recovered cases
Afghanistan	164,825	0.41%
Albania	275,252	9.59%
Algeria	178,592	0.39%
Andorra	43,448	56.05%
Angola	97,149	0.28%
Anguilla	3,446	22.57%
Antigua and Barbuda	8,486	8.52%
Argentina	9,188,350	19.96%
Armenia	412,661	13.87%
Aruba	40,451	37.57%
Australia	8,012,561	30.71%
Austria	4,345,393	47.70%
Azerbaijan	783,453	7.59%
Bahamas	34,553	8.62%
Bahrain	619,023	34.01%
Bangladesh	1,909,273	1.14%
Barbados	83,287	28.91%
Belarus	0	0.00%
Belgium	4,130,518	35.33%
Belize	63,086	15.31%
Benin	25,506	0.20%
Total	528,190,978	6.66%

Total Recovered cases

528,190,978

Total Recovered cases (Millions)

66,551.76

Top 3 Country Covid Recovered Cases (in million)

Andorra

560,525.33

San Marino

519,692.43

Denmark

513,426.78

TotalRecovered by Continent

South Asia Oceania Europe Australia Africa America North



Overall Death Analysis


Last update as on 06/July/2022 IST 3 pm




Overall Cases



Overall Recovered



Overall Death



Overall Test

Total Death cases

6,364,551

Total Death cases (Millions)

801.93

New Death cases

167

Top 3 Country Death Cases (in million)

Peru

6,302.08

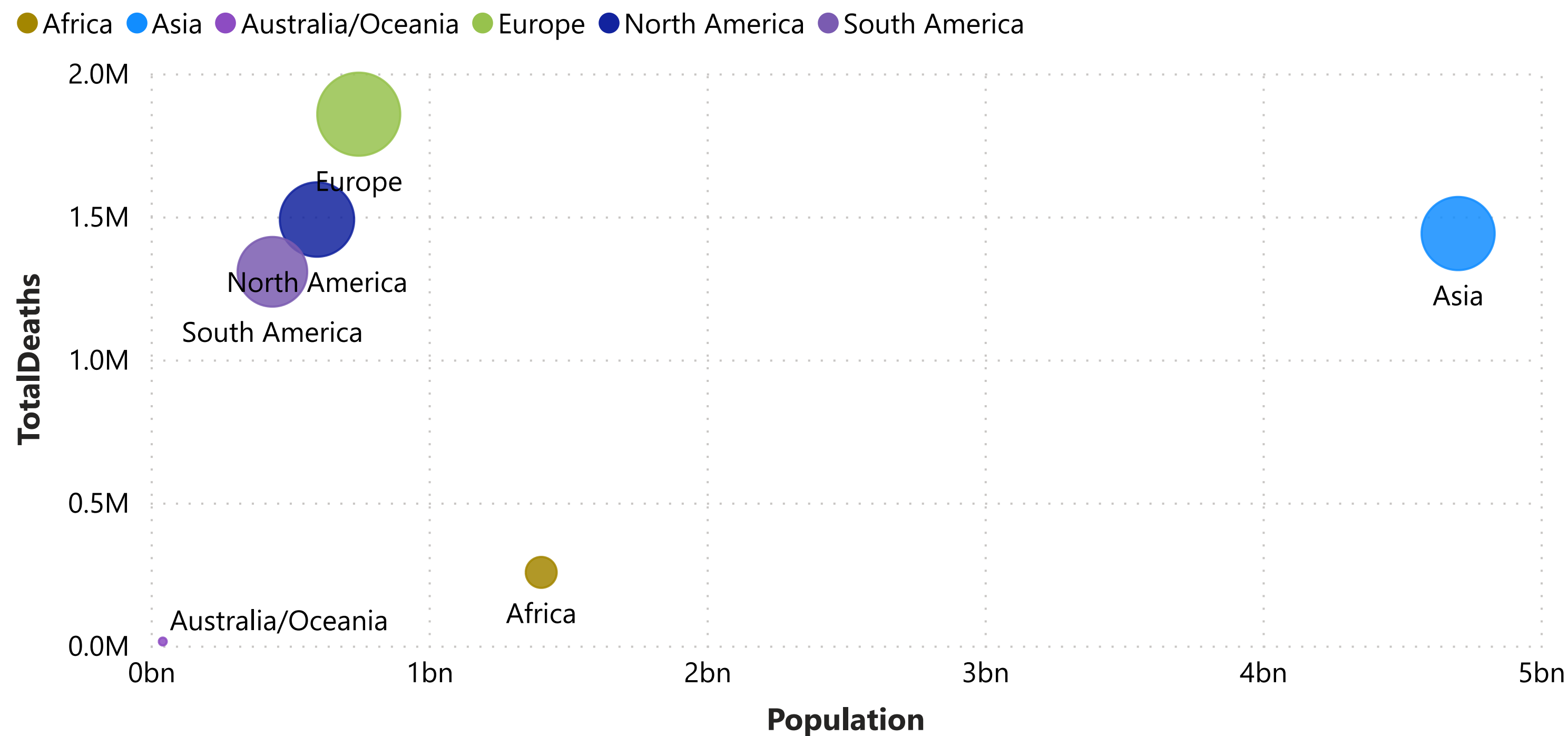
Bulgaria

5,444.59

Bosnia and Herzegovina


4,879.10

Population, TotalDeaths and TotalDeaths by Continent and Continent



% of Death cases by population

Continent	TotalDeaths	% of Death cases
Africa	256,048	0.02%
Asia	1,440,459	0.03%
Australia/Oceania	14,386	0.03%
Europe	1,857,548	0.25%
North America	1,489,394	0.25%
South America	1,306,716	0.30%
Total	6,364,551	0.08%



Overall Test Analysis


Last update as on 06/July/2022 IST 3 pm



Overall Cases



Overall Recovered



Overall Death



Overall Test

Total Tests by Country

USA ▲ 1,054,100,246

India ▲ 864,451,219

Total Population

7,936,543,911

Total Test

6,483,133,847

Total Test (Millions)

816,871.16

Total Tests by Continent

Europe

North America

Asia

South America

Africa

% of Test by population

Continent	TotalTests	% of Test by population
Africa	105,488,084	7.51%
Asia	2,181,956,138	46.39%
Australia/Oceania	83,489,030	191.53%
Europe	2,706,043,778	361.51%
North America	1,179,842,241	197.18%
South America	226,314,576	51.68%
Total	6,483,133,847	81.69%

Top 3 Country Test (in million)

Bosnia and Herzegovina

553,963.52

Bulgaria

1,479,570.69

Peru

934,986.79