



# Pizza's Sales Analysis Dashboard

818K

Total Revenue

21K

Total No. of Orders

38

Average Order Value

50K

Total Pizza Sold

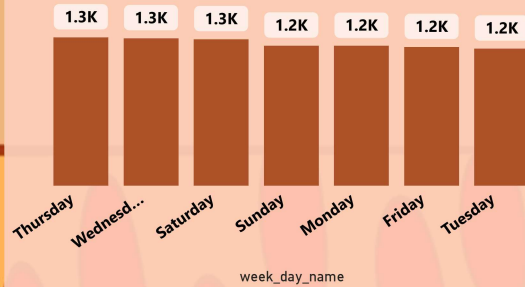
2

Average Pizza Per Order

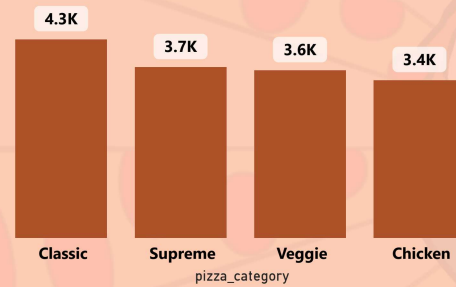
pizza\_category

All

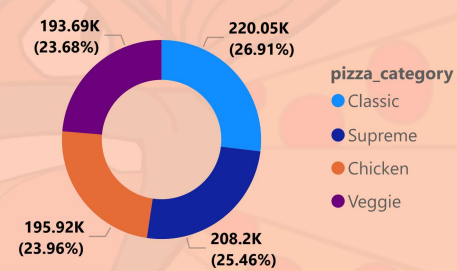
Total No. of Orders by week\_day\_name



Total No. of Orders by pizza\_category



Total Revenue by pizza\_category



## The Brie Carre Pizza

11,588.50

Total Revenue

## The Green Garden Pizza

13,955.75

Total Revenue

## The Mediterranean Pizza

15,360.50

Total Revenue

## The Barbecue Chicken Pizza

42,768.00

Total Revenue

## The California Chicken Pizza

41,409.50

Total Revenue

## The Classic Deluxe Pizza

38,180.50

Total Revenue

Total No. of Orders by pizza\_size

