

GROWTH / EQUITY ORIENTED SCHEMES Analysis Dashboard

A complete analysis on GROWTH / EQUITY ORIENTED SCHEMES

GROWTH / EQUITY ORIENTED SCHEMES Analysis Dashboard

(in Crs)

GROWTH / EQUITY ORIENTED SCHEMES Distinct Count

37

Total GROWTH / EQUITY ORIENTED SCHEMES

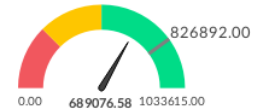
6.89L

State/ UT max GROWTH / EQU... (Maharashtra):2.13L

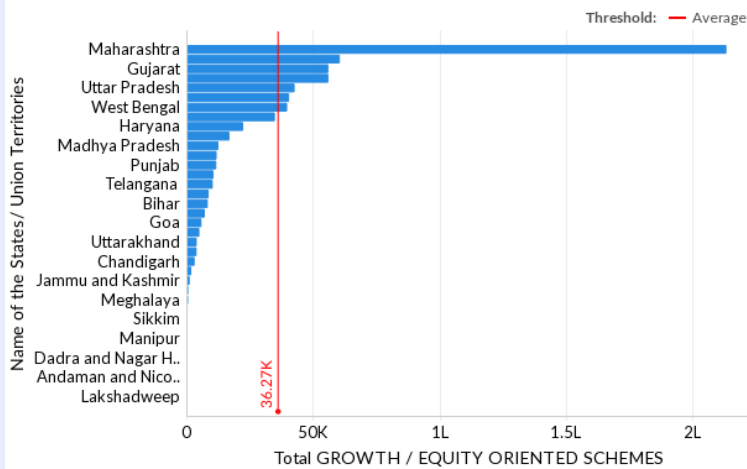
State/ UT



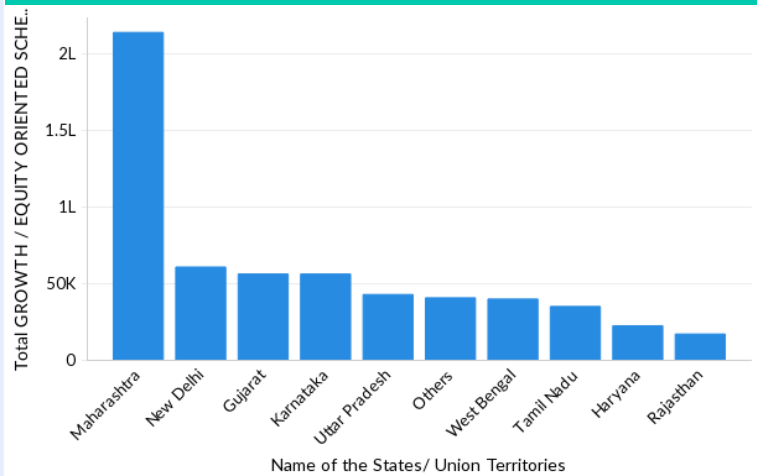
Total GROWTH / EQUITY ORIENTED SCHEMES



State/UT



State/ UT Top 10



State/UT

