

# Credit Card Transaction Report

Total Revenue  
55M

Total interest  
8M

amount  
45M

count  
656K

Add visual title

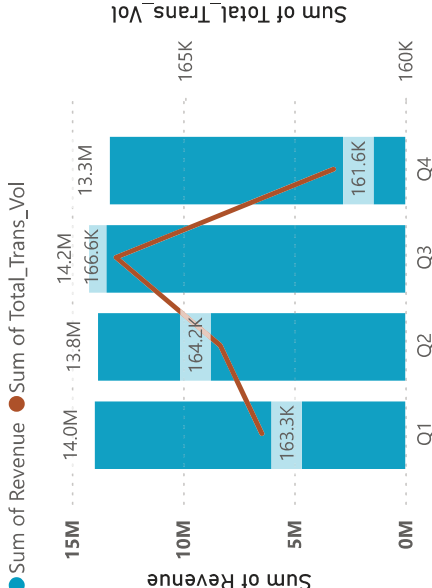
Week\_Start\_Date

All

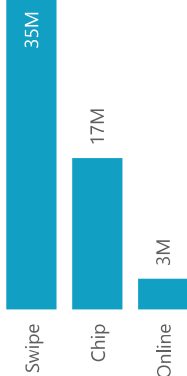
SilverBlueGoldPlatin...

| Card_Category | Sum of Revenue | Sum of Total_Trans_Amt | Sum of Interest_Earned |
|---------------|----------------|------------------------|------------------------|
| Blue          | 4,61,39,397.74 | 36957875               | 64,95,887.74           |
| Gold          | 24,54,072.16   | 2024078                | 3,73,784.16            |
| Platinum      | 11,35,608.05   | 953314                 | 1,61,629.05            |
| Silver        | 55,86,332.28   | 4586746                | 8,12,081.28            |
| Total         | 5,53,15,410.23 | 44522013               | 78,43,382.23           |

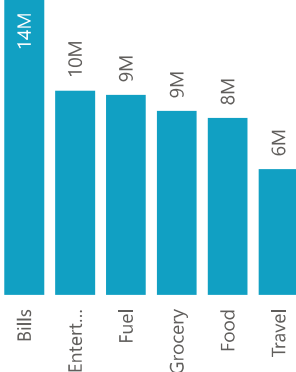
Qtr revenue and total transaction count



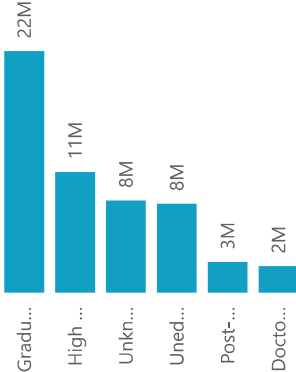
Revenue by use type



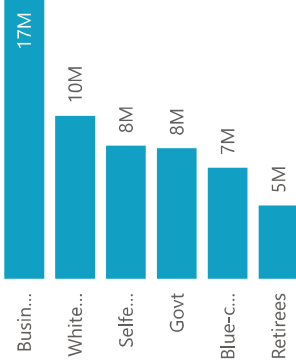
Revenue by Expenditure type



Revenue by Education



Revenue by Customer Job



Revenue by Card category

