

City

All

Status

All

Room type

All

May 2023

June 2023

July 2023

W 19

W 20

W 21

W 22

W 23

W 24

W 25

W 26

W 27

W 28

W 29

W 30

W 31

W 32

Revenue

1.71bn

↓ -0.82

RevPAR

7.35K

↑ 0.28

DSRN

2.53K

↑ 0.00

Occupancy %

57.87%

↑ 0.28

ADR

12.70K

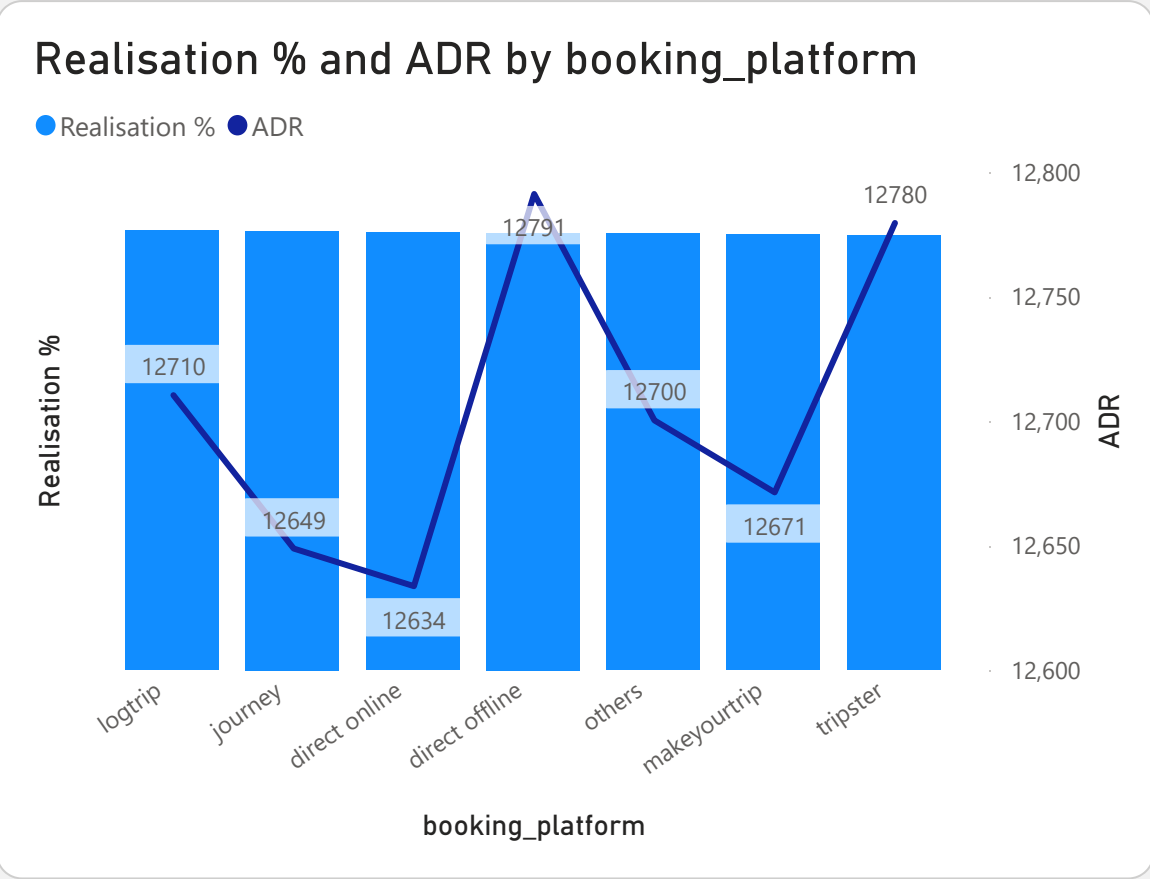
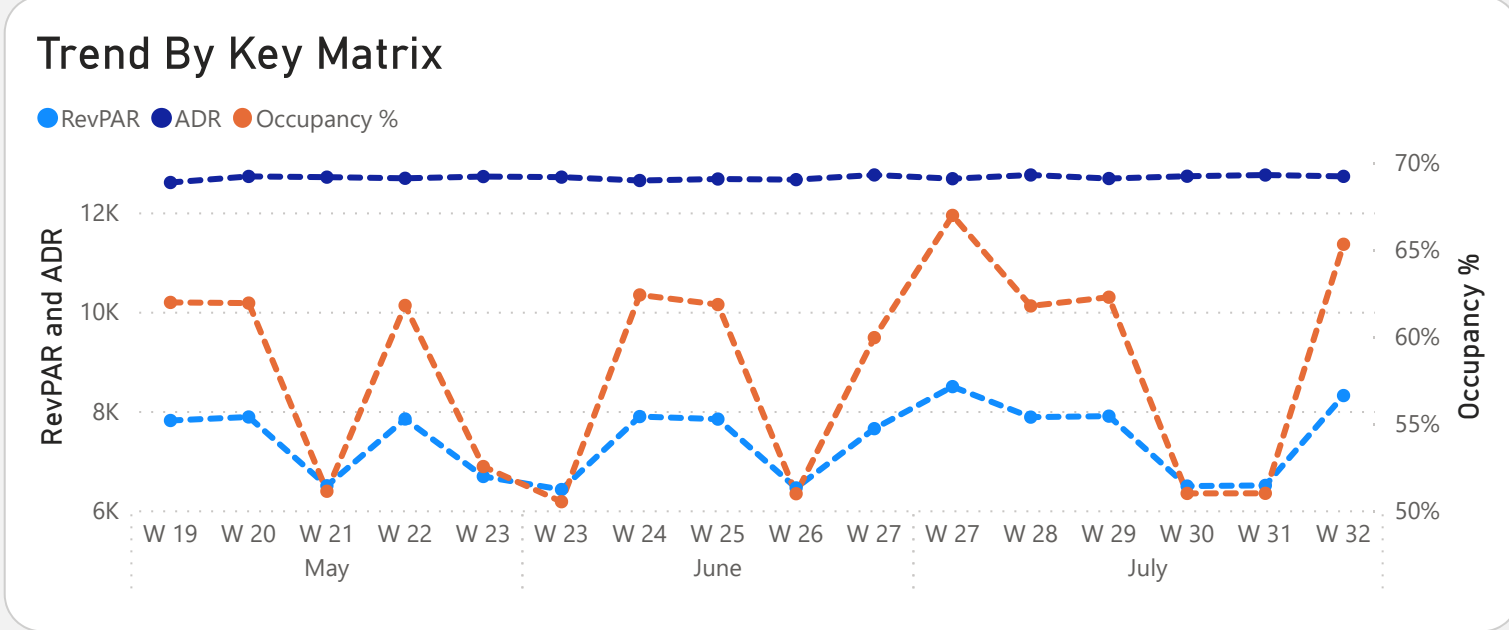
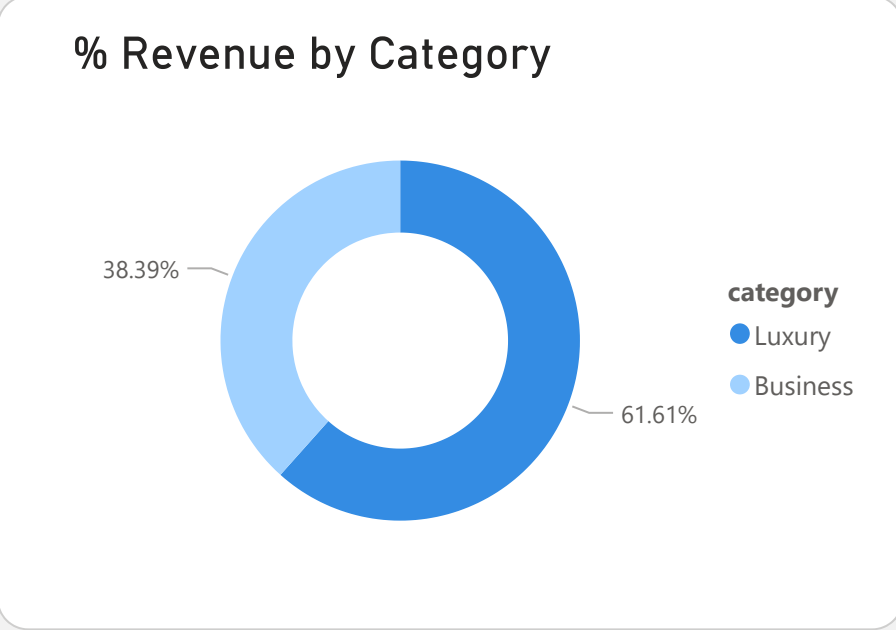
↓ 0.00

Realisation %


70.15%

→ 0.01

.	RevPAR	Occupancy %	ADR	Realisation %
Weekday	7,101	55.99%	12,683	69.95%
Weekend	7,972	62.64%	12,725	70.59%
Total	7,347	57.87%	12,696	70.15%



property_id	property_name	city	Revenue	RevPAR	Occupancy %	ADR	DBRN	DSRN	DURN	Realisation %	Cancellation %	Average Rating
16559	Atliq Exotica	Mumbai	118M	10,640	65.92%	16,142	79.76	121.00	56.13	70.37%	24.61%	4.32
17558	Atliq Grands	Mumbai	75M	7,964	53.67%	14,839	54.74	102.00	38.27	69.92%	25.66%	3.05
17559	Atliq Exotica	Mumbai	94M	10,116	66.10%	15,304	66.76	101.00	47.27	70.81%	24.01%	4.32
17560	Atliq City	Mumbai	88M	7,776	53.14%	14,634	65.36	123.00	45.46	69.55%	25.06%	3.04
17561	Atliq Blu	Mumbai	74M	9,452	66.28%	14,262	56.34	85.00	39.42	69.98%	24.52%	4.30
17562	Atliq Bay	Mumbai	52M	6,799	44.84%	15,162	37.22	83.00	25.91	69.63%	25.44%	2.36
17563	Atliq Palace	Mumbai	102M	10,609	66.23%	16,019	68.88	104.00	48.67	70.66%	24.38%	4.29
17564	Atliq Seasons	Mumbai	66M	7,410	44.62%	16,606	43.28	97.00	30.55	70.59%	24.79%	2.29
18558	Atliq Grands	Hyderabad	46M	5,524	53.45%	10,334	48.64	91.00	33.96	69.81%	24.98%	3.07
18559	Atliq Exotica	Hyderabad	48M	4,063	44.63%	9,103	57.13	128.00	40.34	70.61%	24.35%	2.33
18560	Atliq City	Hyderabad	61M	6,084	66.19%	9,191	72.15	109.00	51.22	70.99%	24.03%	4.26
18561	Atliq Blu	Hyderabad	56M	5,693	65.60%	8,678	70.20	107.00	49.46	70.46%	24.17%	4.25
18562	Atliq Bay	Hyderabad	69M	6,221	65.87%	9,444	79.71	121.00	55.93	70.18%	24.70%	4.30
18563	Atliq Palace	Hyderabad	45M	5,025	52.98%	9,484	51.39	97.00	35.78	69.63%	25.95%	3.07
16558	Atliq Grands	Delhi	36M	7,538	65.91%	11,437	34.27	52.00	24.00	70.03%	25.06%	4.25
16560	Atliq City	Delhi	55M	6,285	53.70%	11,705	51.01	95.00	36.28	71.13%	24.12%	3.01
16561	Atliq Blu	Delhi	58M	8,626	65.78%	13,113	48.02	73.00	33.55	69.87%	25.51%	4.28
16562	Atliq Bay	Delhi	56M	6,260	53.46%	11,709	52.39	98.00	36.30	69.29%	25.27%	3.07
16563	Atliq Palace	Delhi	89M	8,281	66.40%	12,472	77.68	117.00	54.37	69.99%	25.26%	4.27
Total			1709M	7,347	57.87%	12,696	1,462.93	2,528.00	1,026.21	70.15%	24.83%	3.62

 **Tip:** To mak... [Learn more](#) Pause visuals Don't show again ✕

**category** ● Business ● Luxury

