

Senior	Under 30	Churn Rate
No	No	24,54 %
No	Yes	23,00 %
Yes	No	38,46 %
Total		26,86 %

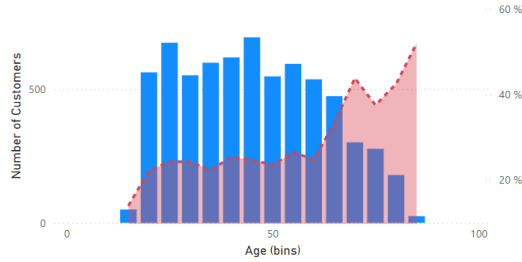
6687
Nombre de Customer ID

26,86 %
Churn Rate

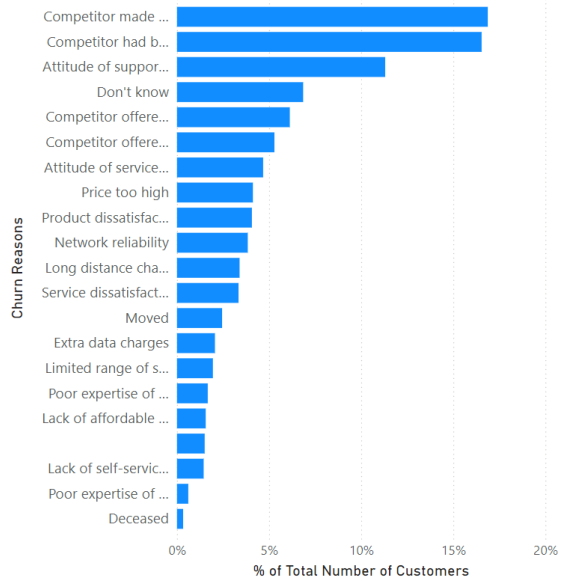
1796
Churned

Number of Customers et Churn Rate par Age (bins)

Number of Customers Churn Rate

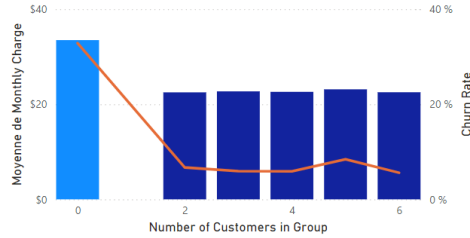


Churn Reasons



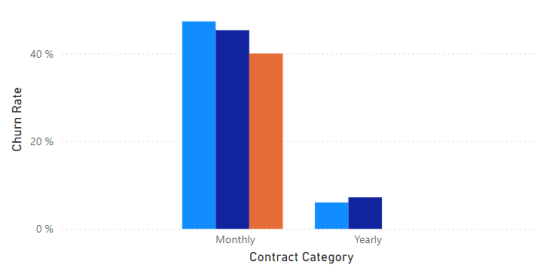
Moyenne de Monthly Charge et Churn Rate par Number of Customers in Group et Group

Group No Yes Churn Rate

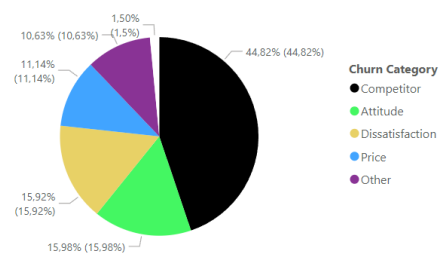


Churn Rate par Contract Category et Gender

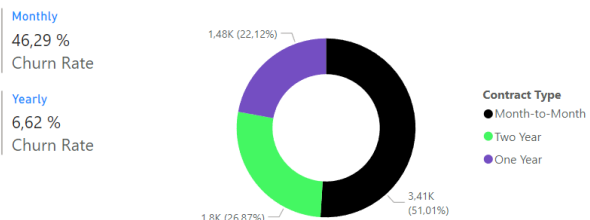
Gender Female Male Prefer not to say



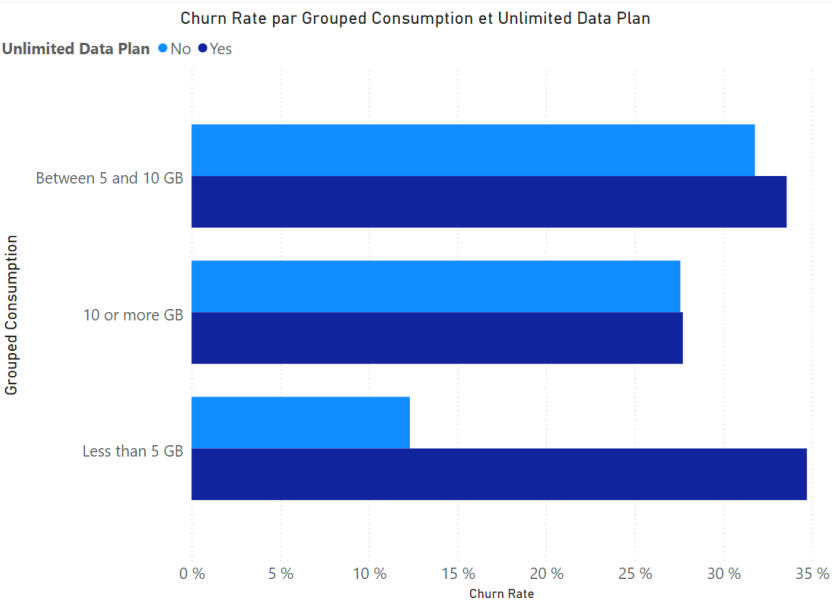
Churn by category



Customers by Contract type



Churn Rate	Number of Customers	Unlimited Data Plan
16,10 %	2193	No
32,11 %	4494	Yes
26,86 %	6687	



Intl Active	no	yes	Total
No	20,01 %	71,19 %	22,21 %
Yes	40,34 %	7,59 %	34,31 %
Total	27,07 %	24,88 %	26,86 %

