

# CREDIT CARD TRANSACTION REPORT

Week\_Start\_Date

All

Sum of Revenue

55M

Sum Of Total Trans...

45M

Sum Of Interest Ea...

7.84M

Total Trans\_Vol

656K

Client\_Num by Qtr

Q4	Q3	Q2	Q1
796.68M	734.04M	715.38M	710.63M

Client\_Num by Card\_Category

Silver	Blue	Gold	Platinum
740.41M	738.99M	738.42M	729.88M

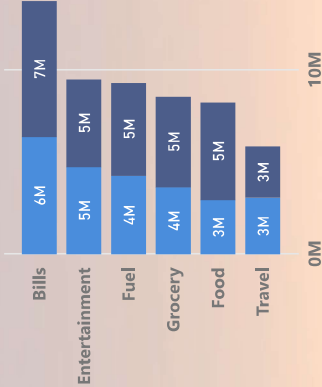
Client\_Num by Gender

F	M
739.07M	738.93M

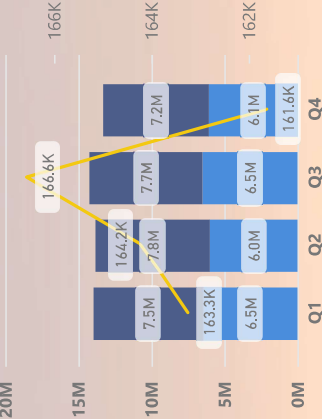
Client\_Num by InomeGroup

Middle Income	Low Income	High Income
739.67M	739.10M	738.20M

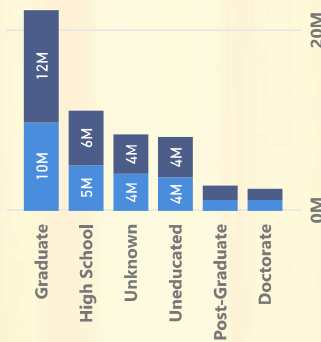
Revenue by Exp Type



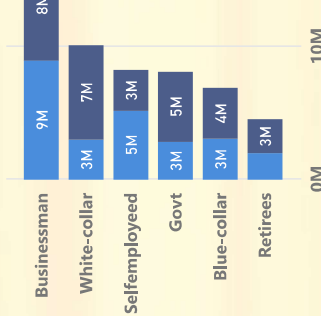
Revenue and Sum of Total\_Tra...



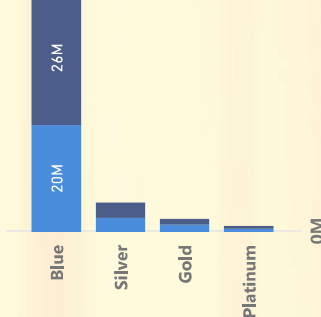
Education by Exp Type



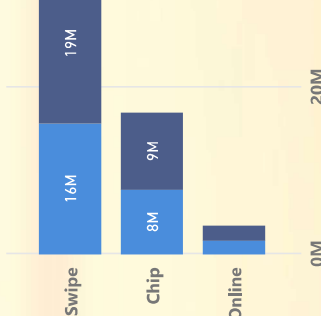
Job by Exp Type



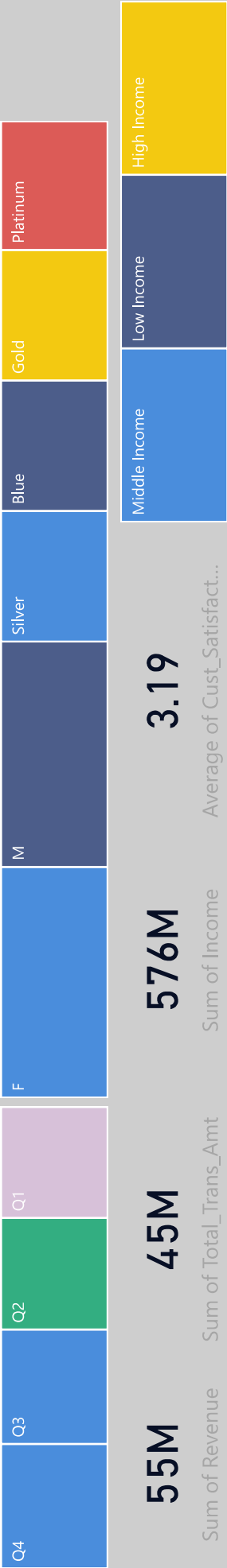
Card by Exp Type



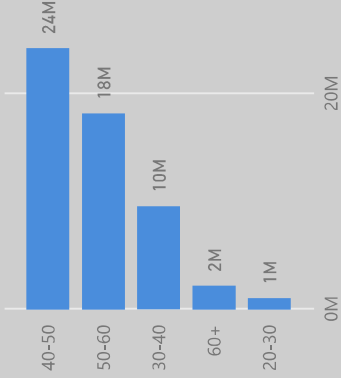
Card by Exp Type



Card_Category	Sum of Revenue	Sum of Total_Trans_Amt	Sum of Interest_Earned
Blue	46139398	36957875	64,95,887.74
Silver	5586332	4586746	8,12,081.28
Gold	2454072	2024078	3,73,784.16
Total	55315410	44522013	78,43,382.23



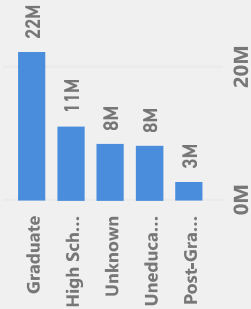
Sum of Revenue by Age Group



Sum of Revenue by Month and Day



Education by Exp Type



Card_Category	Sum of Revenue	Sum of Total_Trans_Amt	Sum of Interest_Earned
Blue	46139398	36957875	64,95,887.74
Silver	5586332	4586746	8,12,081.28
Gold	2454072	2024078	3,73,784.16
Platinum	1135608	953314	1,61,629.05
Total	55315410	44522013	78,43,382.23

