

HR Analysis Dashboard

Hire Date

30-04-1993

25-12-2022



1000



485

49%



52%

515

Business Unit

- ☐ (Blank)
- ☐ Corporate
- ☐ Manufacturing
- ☐ Research & Develop...
- ☐ Research & Develop...
- ☐ Specialty Products

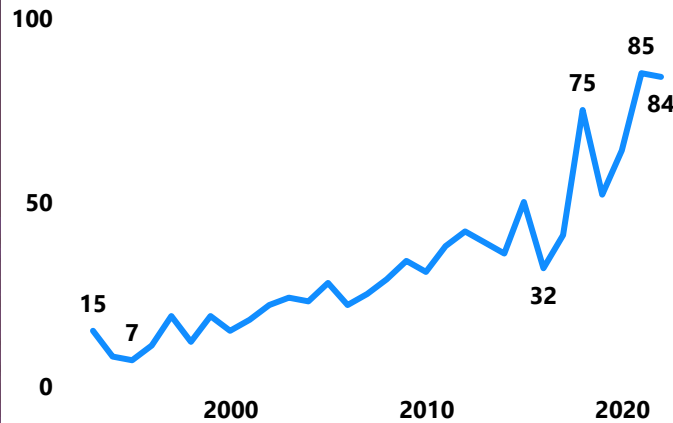
Country

- ☐ (Blank)
- ☐ Brazil
- ☐ China
- ☐ United States

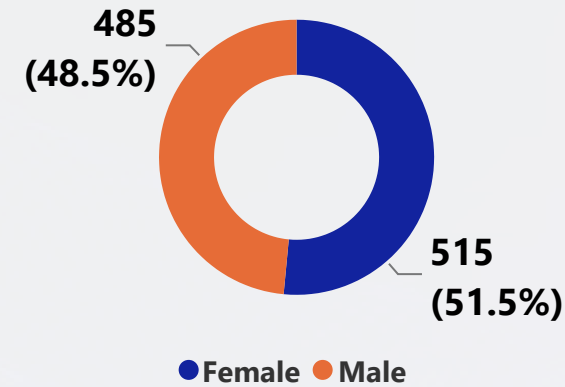
Job Title

All

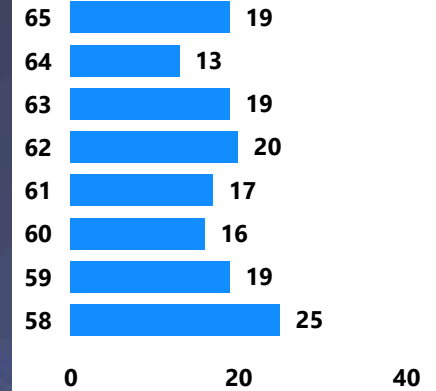
Employee Headcount volume Trend



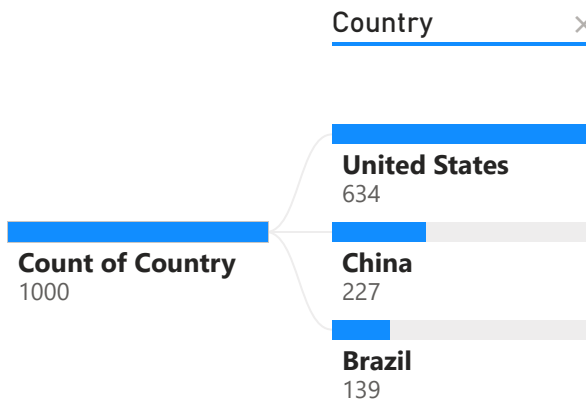
Employee Headcount volume by Gender



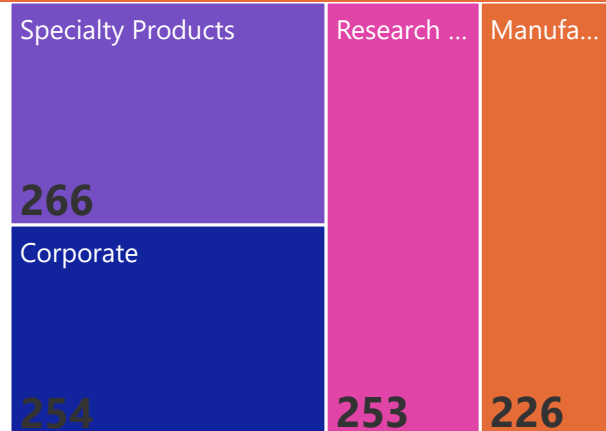
Employee Headcount by Age Group



Employee Headcount by Country



Employee Headcount by Business unit



Employee Headcount by Business unit

