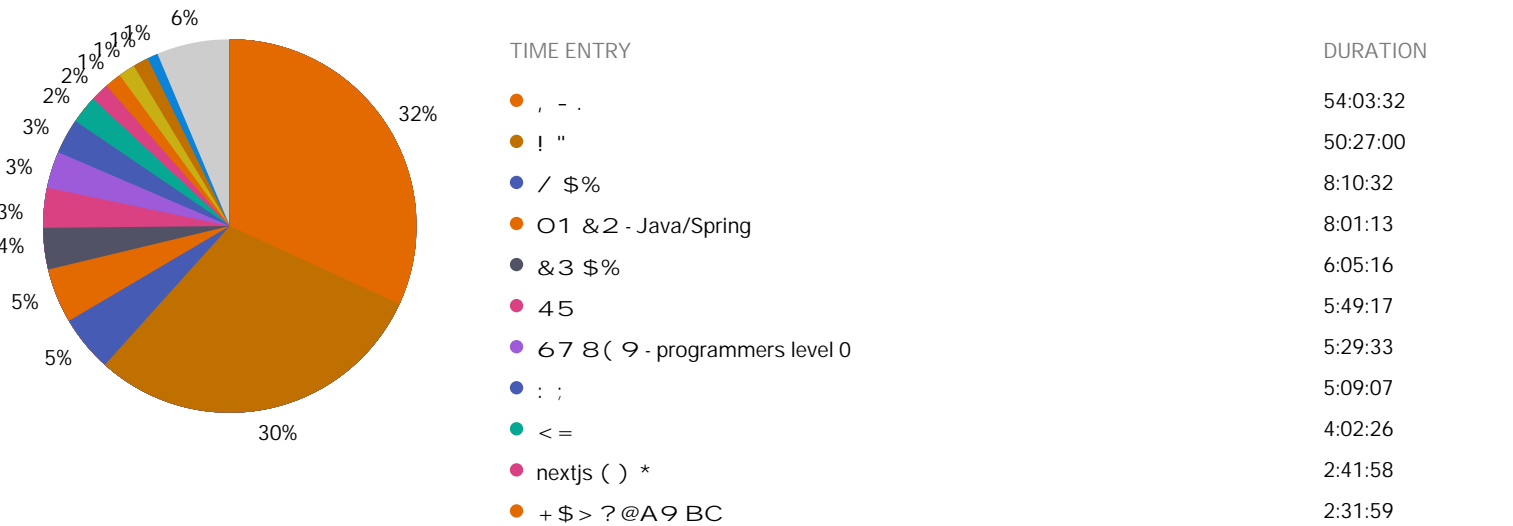
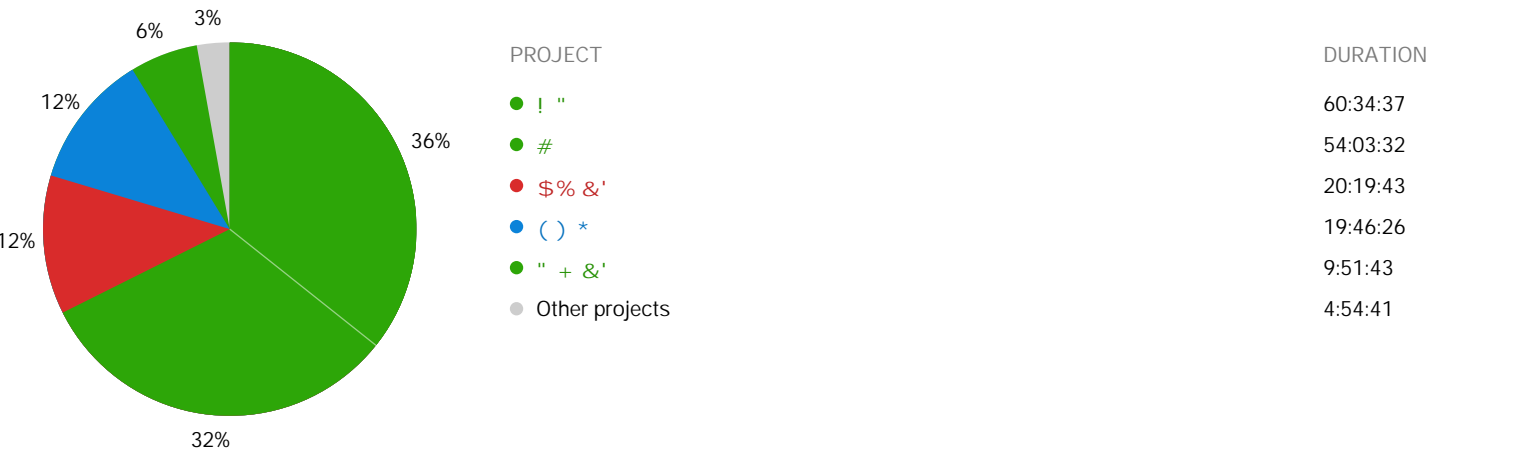
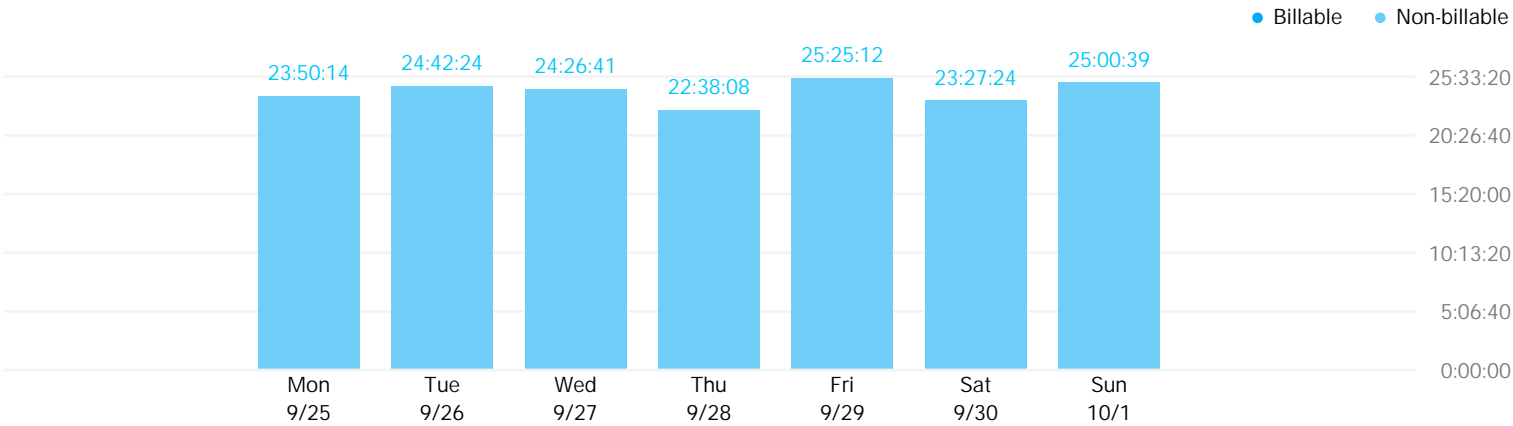


# Summary Report

09/25/2023 - 10/01/2023

TOTAL HOURS

169:30:42



● D+	2:20:00
● EF \$%	2:15:22
● \$% GH	1:46:22
● Other time entries	10:37:05

PROJECT - TIME ENTRY	DURATION	PERCENTAGE
● I J KL	0:18:48	0.18%
6 > ( 8 \$ M NO PQ	0:18:48	0.18%
● ( ) *	19:46:26	11.67%
nextjs ( ) *	2:41:58	1.59%
O1 & 2 - Java/Spring	8:01:13	4.73%
6 7 8 ( 9 - programmers level 0	5:29:33	3.24%
6 7 8 ( 9 - RG 1240	0:35:15	0.35%
6 7 8 ( 9 - RG 1389	0:17:55	0.18%
6 7 8 ( 9 - RG 18404	0:19:33	0.19%
6 7 8 ( 9 - RG 2644	0:29:55	0.29%
6 7 8 ( 9 - RG 3584	0:13:57	0.14%
6 7 8 ( 9 - RG 7562	0:50:49	0.5%
6 7 8 ( 9 - RG 9470	0:46:18	0.46%
● " + &'	9:51:43	5.82%

PROJECT - TIME ENTRY	DURATION	PERCENTAGE
< =	4:02:26	2.38%
45	5:49:17	3.43%
● \$% &'	20:19:43	11.99%
ST \$%	0:57:28	0.57%
FN \$%	1:39:08	0.97%
&3 \$%	6:05:16	3.59%
EF \$%	2:15:22	1.33%
UF \$%	0:37:22	0.37%
/ \$%	8:10:32	4.82%
VW% \$%	0:34:35	0.34%
● #	54:03:32	31.89%
, - .	54:03:32	31.89%
● 67	4:35:53	2.71%
item2 XY	0:43:43	0.43%
velog Z [ &BC	0:49:09	0.48%
+\$> ?@A9	0:31:02	0.31%
+\$> ?@A9 BC	2:31:59	1.49%

PROJECT - TIME ENTRY	DURATION	PERCENTAGE
● ! "	60:34:37	35.74%
\ ] ^	0:52:08	0.51%
\$% GH	1:46:22	1.05%
D+	2:20:00	1.38%
: ;	5:09:07	3.04%
! "	50:27:00	29.76%