

DASHBOARD PERFORMANCE ANALYTICS

BUSINESS YEAR 2020-2023

Kimia Farma

SELECT BY CITY

SELECT BY PROVINCE

1 Jan 2023 - 31 Dec 2023



NETT PROFIT

24.6B

↓ -0.6%



NETT SAL...

86.5B

↓ -0.6%



TRANSACTION

167.5K

↓ -0.7%



RATING

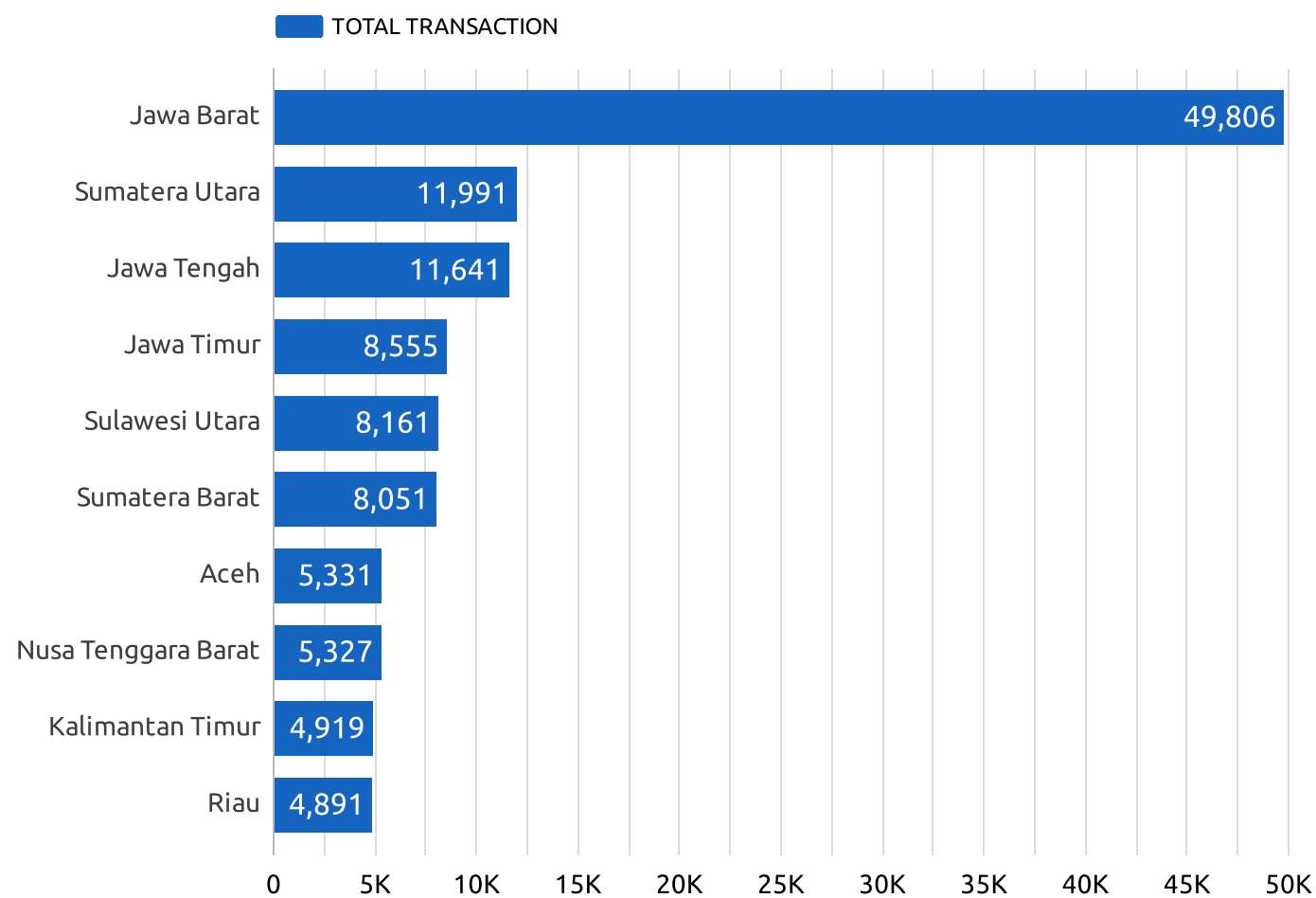
4.0



TOTAL CUSTOMERS

264.6K

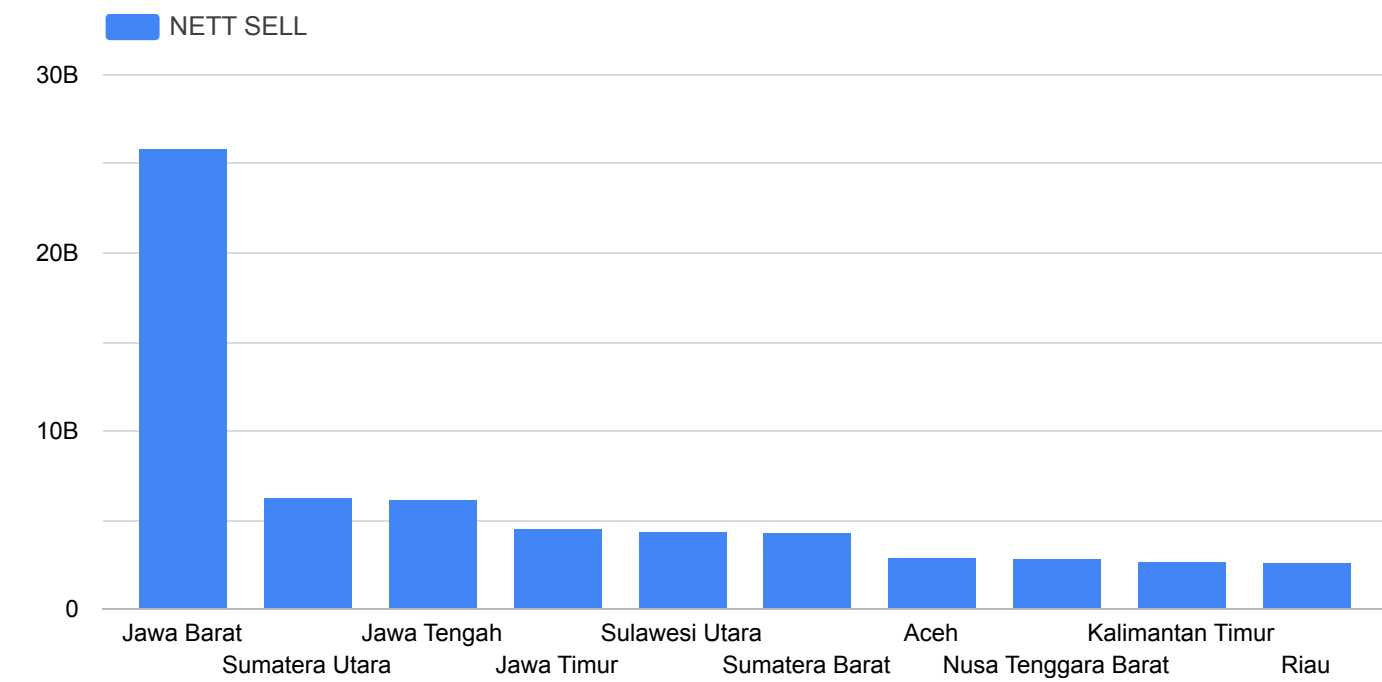
TOP 10 TRANSACTION BY PROVINCE



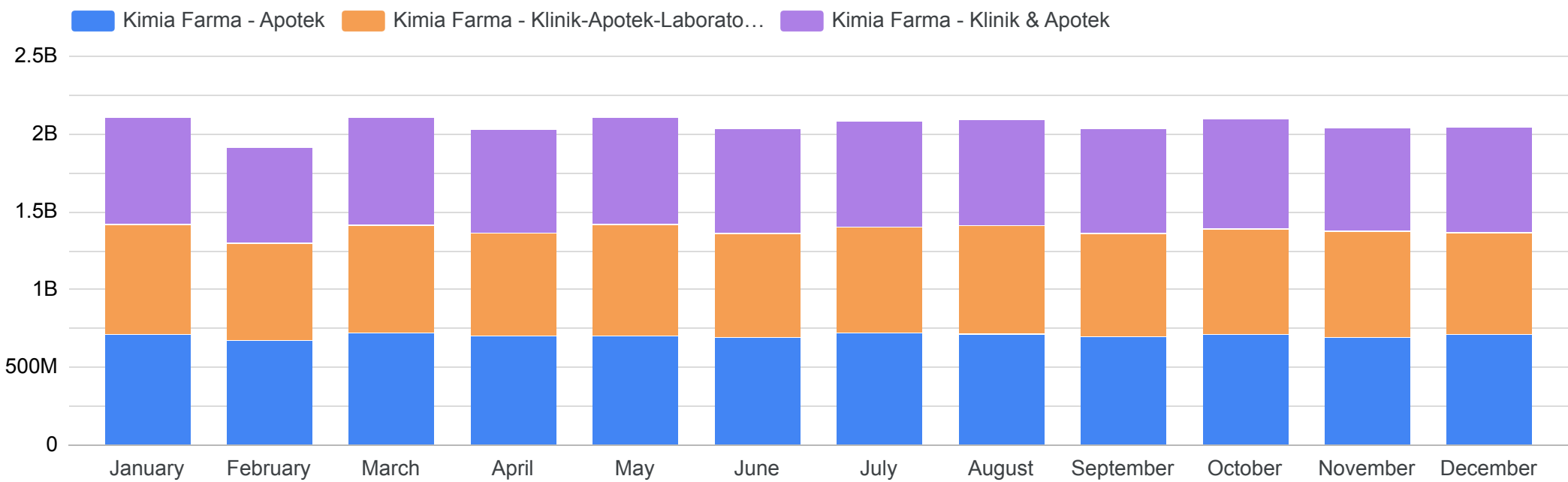
TOTAL PROFIT OF EACH PROVINCE



TOP 10 NETT SELL BY PROVINCE



BRANCH PROFIT BY MONTH



TOP 5 BRANCHES WITH HIGHEST RATINGS & LOWEST TRANSACTION RATINGS

BRANCH NAME	PROVINCE	CITY	TOP BRANCH R... ① ▾	LOWEST TRANSACTI... ② ▲
Kimia Farma - Klinik-Apotek-Laboratorium	Sumatera Utara	Pematangsian...	4.83	3.99
Kimia Farma - Klinik & Apotek	Jambi	Jambi	4.78	4.04
Kimia Farma - Klinik-Apotek-Laboratorium	Kepulauan Riau	Batam	4.74	4.04
Kimia Farma - Klinik-Apotek-Laboratorium	Jawa Timur	Malang	4.72	4.01
Kimia Farma - Apotek	Papua Barat	Sorong	4.72	4

TOP 5 MOST TRANSACTION BY CUSTOMERS

