




	1	2	3	4	5	6	7	8
A	SAO.69 AREA 3001 Large Ring PCB						Rev. 00 : Initial release	
B								
C								
D								
	1	2	3	4	5	6	7	8


Phyx	Title SAO.69 AREA 3001 Large	
	Date 24/06/2019	Size A3
	Revision 00	Drawn By Wim Van Gool
	Sheet 1 of 1	

	Title SAO.69 AREA 3001 Large	
	Date 24/06/2019	Size A3
Revision 00	Dranw By Wim Van Gool	
	Sheet 1	of 1



	Document	
	SA0 AREA 3001 L RING	
	Layer Name	
	Top Layer	
	Date	Rev
	17/08/2019	00
Designer		Document
WimVG		SA0_Area3001_L_RING_00.PcbDoc




	Document	
	SA0 AREA 3001 L RING	
	Layer Name	
	Bottom Layer	
	Date	Rev
	17/08/2019	00
Designer		Document
WimVG		SA0_Area3001_L_RING_00.PcbDoc




Designer
WimVG

Document	
SA0 AREA 3001 L RING	
Layer Name	
Bottom Overlay	
Date	Rev
17/08/2019	00
Document	
SA0_Area3001_L_RING_00.PcbDoc	



Designer
WimVG

Document	
SA0 AREA 3001 L RING	
Layer Name	
Assembly Top	
Date	Rev
17/08/2019	00
Document	
SA0_Area3001_L_RING_00.PcbDoc	



Designer
WimVG

Document	
SA0 AREA 3001 L RING	
Layer Name	
Assembly Bottom	
Date	Rev
17/08/2019	00
Document	
SA0_Area3001_L_RING_00.PcbDoc	

SAO AREA 3001 L RING

Rev. 00

Phyx

AREA 3001



AREA 3001