


Aplikasi Forum Diskusi Pelajar



Mata Kuliah: Mobile Programming

Start!





Anggota Kelompok 5

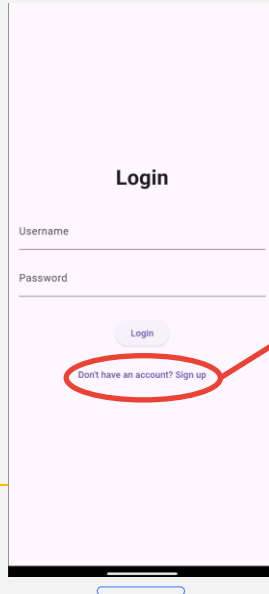


- **1. Ahmad Rory**
825220167
- **2. Reinerius Sukma Dimas Kristiantoro**
825220097
- **3. Yudhistira Wijaya Kesuma**
825220098

🔍 Halaman Awal

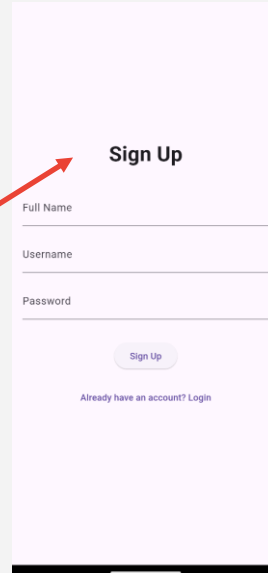


Ketika run aplikasi 505, akan langsung muncul halaman login



A mobile app login screen with a light pink background. At the top, the word "Login" is centered in bold. Below it are two input fields labeled "Username" and "Password". A "Login" button is centered below the fields. At the bottom, there is a link that says "Don't have an account? Sign up". A red circle highlights this link, and a red arrow points from it to the "Sign Up" button on the next screen.

Namun jika belum mempunyai akun, bisa klik tulisan "Sign Up" di bawah agar pindah ke halaman Sign Up



A mobile app sign-up screen with a light pink background. At the top, the words "Sign Up" are centered in bold. Below them are three input fields labeled "Full Name", "Username", and "Password". A "Sign Up" button is centered below the fields. At the bottom, there is a link that says "Already have an account? Login".

Q Halaman Awal



Ketika memencet
button Sign Up, akan
kembali ke page Login

Sign Up

Full Name
ry

Username
ry

Password
..

Sign Up

Already have an account? Login

1 2 3 4 5 6 7 8 9 0
q w e r t y u i o p
a s d f g h j k l
z x c v b n m

Jika username dan password
sudah sesuai, page akan
berganti ke Home Screen

Login

Username
ry

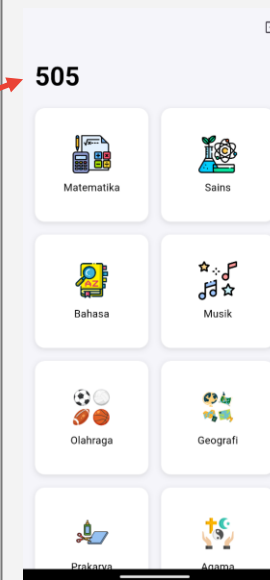
Password
..

Login

Don't have an account? Sign up

1 2 3 4 5 6 7 8 9 0
q w e r t y u i o p
a s d f g h j k l
z x c v b n m

Berikut adalah page
Home Screen nya



Q Halaman Awal



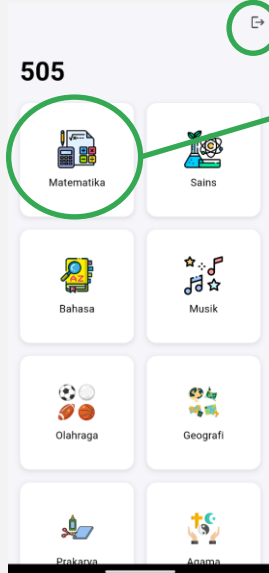
Contoh error bila memasukkan username yang telah ada

The image shows a mobile app interface for a 'Sign Up' screen. It has a light purple background. At the top, the title 'Sign Up' is centered. Below it are four input fields: 'Full Name' (containing 'f'), 'Username' (containing 'f'), 'Password' (containing '•'), and another 'Password' field (containing '•'). A 'Sign Up' button is at the bottom. Below the button is a link: 'Already have an account? Login'. At the very bottom, a dark grey error banner displays the text 'Username already exists!'. Below the banner is a virtual keyboard with a numeric row (1-0), a QWERTY row, an ASDFGHJKL row, a ZXCVBNM row, and a bottom row with a shift key, a spacebar, a comma/semicolon key, and a checkmark key.

Contoh error ketika salah memasukkan username atau password

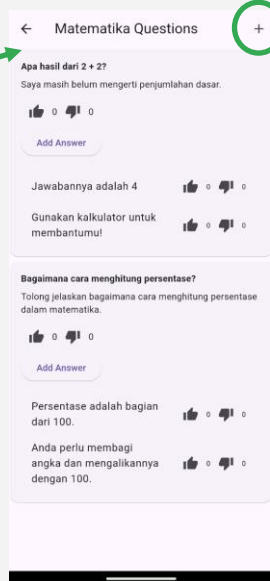
The image shows a mobile app interface for a 'Login' screen. It has a light purple background. At the top, the title 'Login' is centered. Below it are two input fields: 'Username' (containing 'ff') and 'Password' (containing 'f'). A 'Login' button is at the bottom. Below the button is a link: 'Don't have an account? Sign up'. At the very bottom, a dark grey error banner displays the text 'Invalid username or password'. Below the banner is a virtual keyboard identical to the one in the previous mockup.

Tampilan awal Home Screen

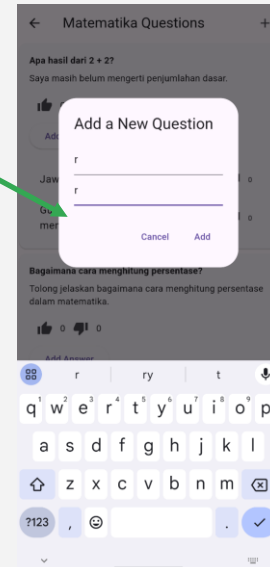


Button
untuk
Logout

Contoh isi page dari salah satu subjek ketika dipencet



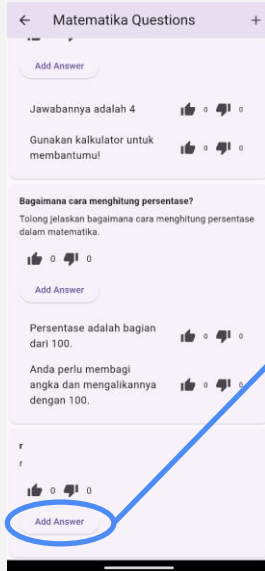
Menekan tombol + untuk menambahkan pertanyaan



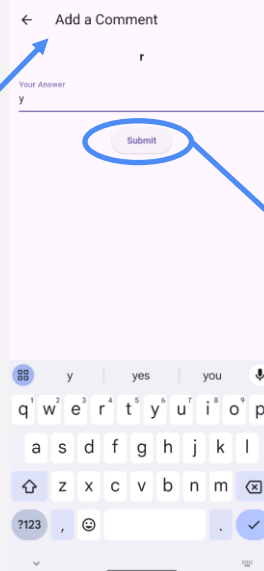
Forum



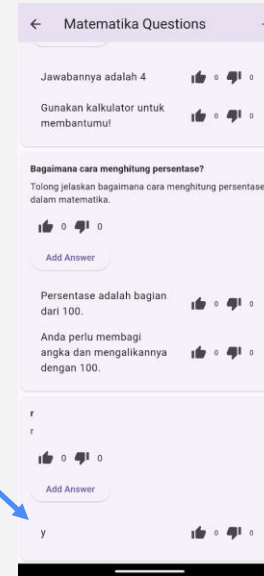
Ini tampilan ketika sudah submit pertanyaan



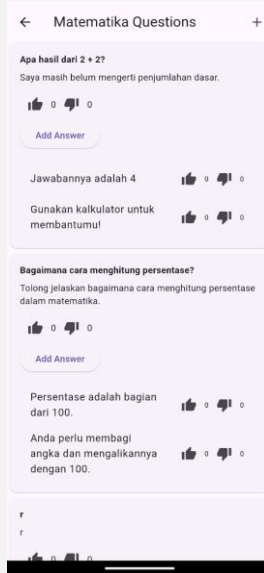
Page untuk memasukkan jawaban



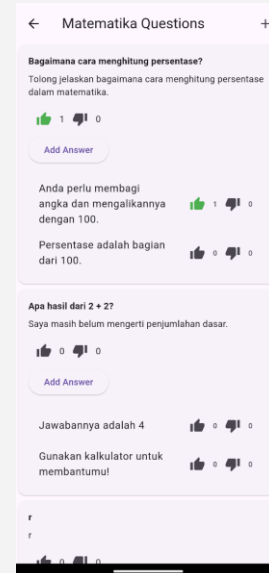
Berikut jika jawabannya sudah tersubmit



Bisa menaikkan pertanyaan atau jawaban dengan upvote



BEFORE

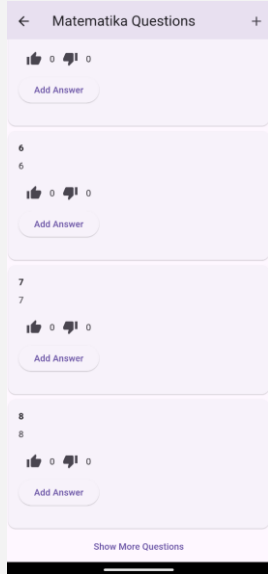


AFTER

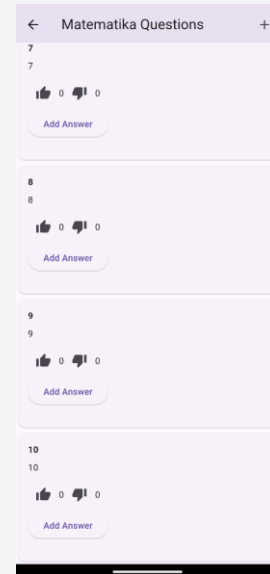
Forum



Terdapat tulisan Show More Questions jika pertanyaan di page Question sudah lebih dari 10. Jika dipencet baru akan menampilkan pertanyaan-pertanyaan selanjutnya.



BEFORE



AFTER



Terima Kasih



Thanks



Do you have any questions?

youremail@freepik.com
+91 620 421 838
yourcompany.com



CREDITS: This presentation template was created by **Slidesgo**, including icons by **Flaticon**, and infographics & images by **Freepik**.

Please keep this slide for attribution.

