

Fix-it

By
Group no 16
Ariful Islam Saikat
Sakibur Rahman CHowdhury

Background

- ▶ Mobile has become an inseparable part of our life. It is enriching our life day by day with new possibilities. Android is a platform to level up our expectations to a new horizon. Fix-it is a utility android application that provides a platform to eradicate our daily difficulties in a hazardless way.

Sample Case Analysis

- ▶ Suppose you are in a trip to Dhaka for some days. One fine morning you discovered, your mobile display is broken. What would you do?
- ▶ The approximate solution is to reach nearby mobile center and solve your problem.
- ▶ Where to find such a place?
- ▶ Whom would you trust?
- ▶ Can you solve the problem yourself?

Fix-it: A new platform

- ▶ Fix-it develops a platform between customer and the various solution center or persons who are always ready to give you the required service. It is the platform where people will get to know the fixers in a more feasible, easy and efficient way.

Privileges

- ▶ User friendly – Easy to use application.
- ▶ Trustworthy – Find the best fixer who is trustworthy.
- ▶ Location based – Search by location and map.
- ▶ Portability – Super portable, just carry it in your android phone.
- ▶ Make easy lifestyle – Lifestyle will never be such easier.

Overview

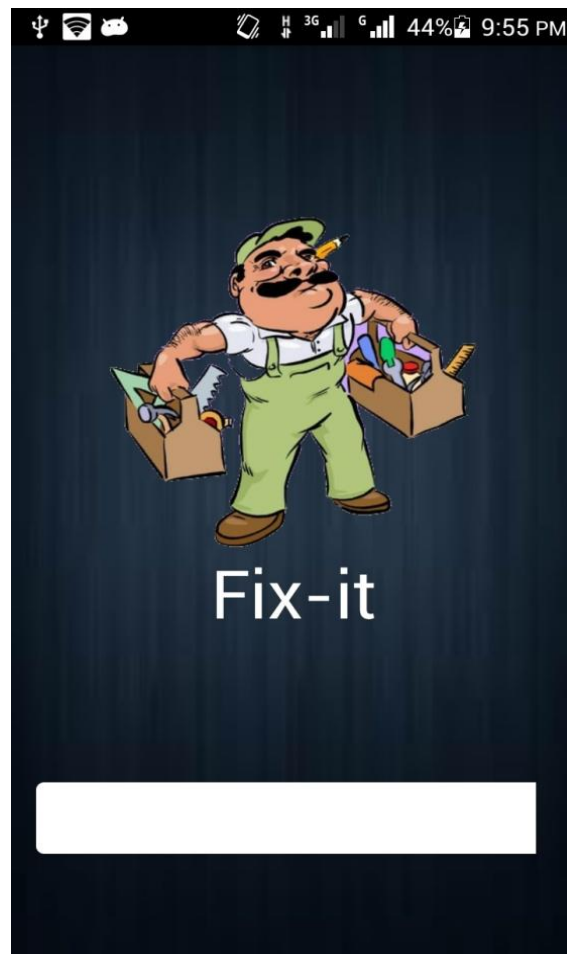
- ▶ Customer registration
- ▶ Fixer registration
- ▶ Login page
- ▶ Fixer profile
- ▶ Searching
- ▶ Location
- ▶ Map
- ▶ Fixer rating
- ▶ Database

How-to-use

- ▶ The next steps will give you a guide by guide description to be able to use this app.

Install the app

- ▶ First step of using the app is to install the app. Once it is installed in your phone, run it from your menu.
- ▶ The splash screen will load.



Register/Login

- ▶ If you registered before login with your username and password. If not, go to the registration page.

The image displays two side-by-side screenshots of the 'Fix-It' mobile application interface, showing the login and registration screens.

Left Screenshot (Login Screen):

- Header: Fix-It
- Fields: User name, Password
- Button: Login!
- Text: Not yet registered? Click here.
- Footer: about us (with an information icon)

Right Screenshot (Registration Screen):

- Header: Fix-It
- Text: Register
- Fields: Name, Password, Confirm Password
- Dropdown menu: (with a downward arrow icon)
- Button: Register

Profile Create

- ▶ After you are registered, you have to give some proper information to make yourself acquainted with the world.

The image displays three sequential screenshots of a mobile application interface for creating a profile. Each screen has a dark blue background with white text and a 'Fix-It' header with a small icon.

Personal Information

Give us a brief information about yourself!

Ariful Islam

23

>

Contact Information

How can someone find you?

01675908553

arifulcuet52@gmail.com

>

Address

Where do you belong?

Comilla

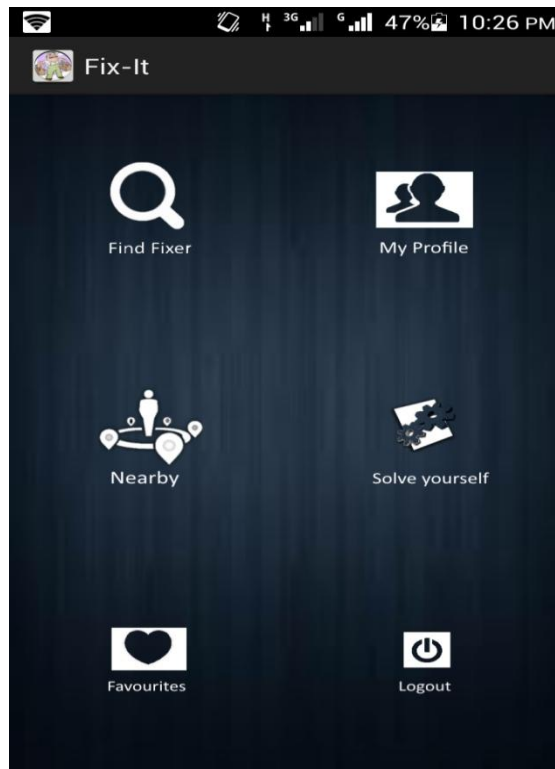
Debidwar

baniapara

Submit!

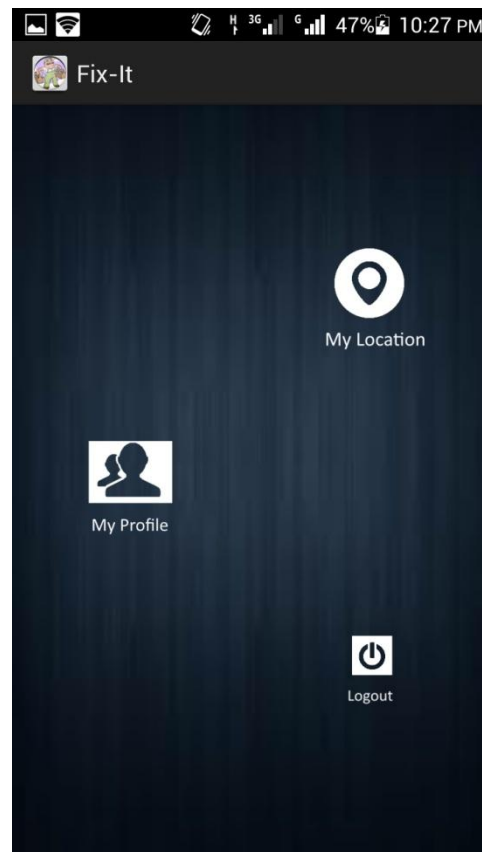
Client UI

- ▶ If you login as a customer, your dashboard may look like this.
- ▶ Find can be used to find fixers according to category.
- ▶ To customize profile, my profile can be accessed.
- ▶ Nearby is used to search nearby fixers by map.
- ▶ Solve yourself will redirect you to the apps website.
- ▶ Favorites will show all the favorite fixers.
- ▶ Log out option will log you out from the menu.



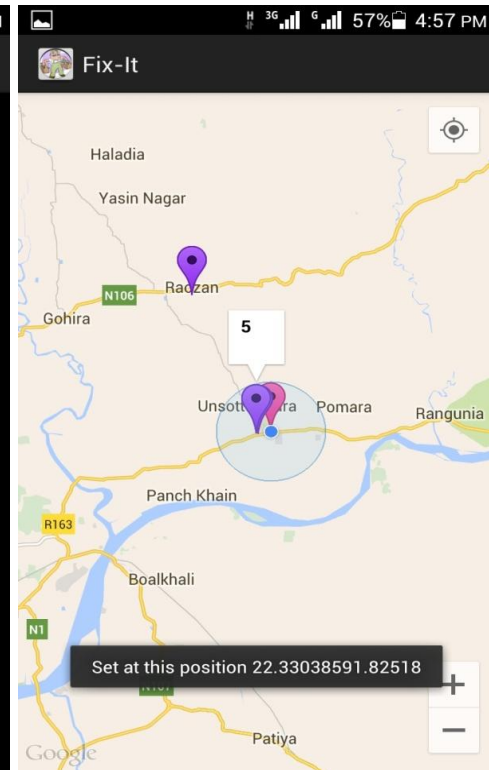

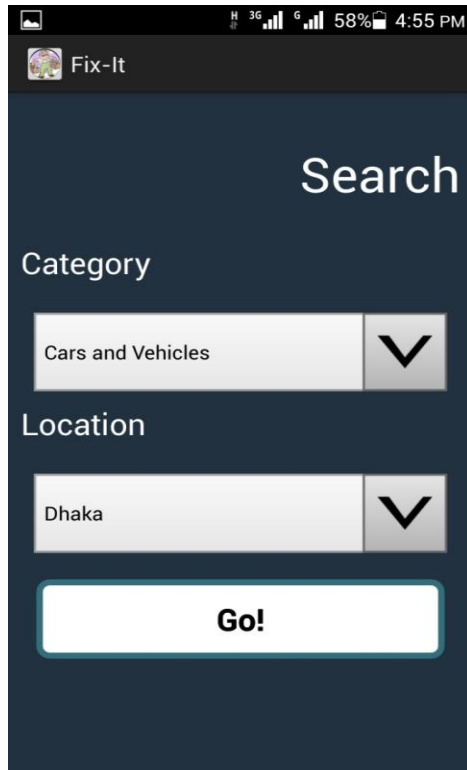
Fixer UI

- ▶ To customize profile, my profile can be accessed
- ▶ My location will access the location and store it.
- ▶ Log out option will log you out from the menu.a



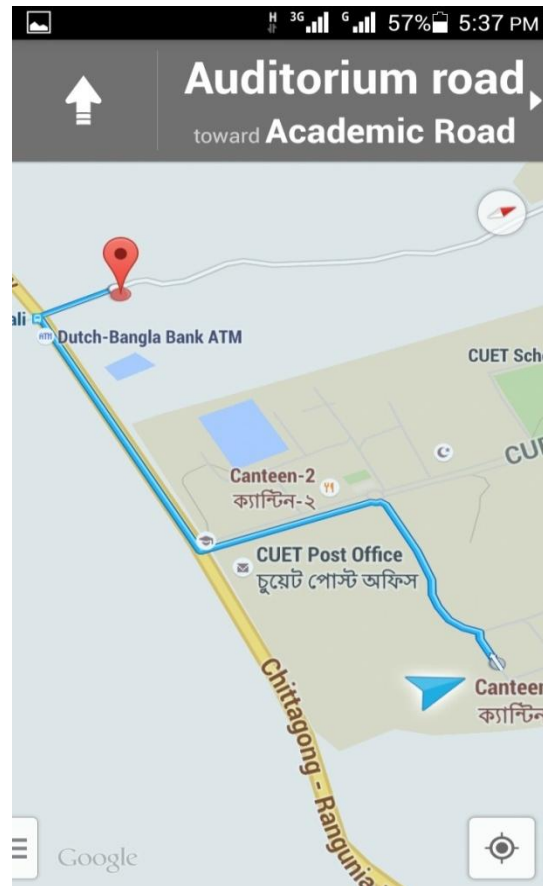
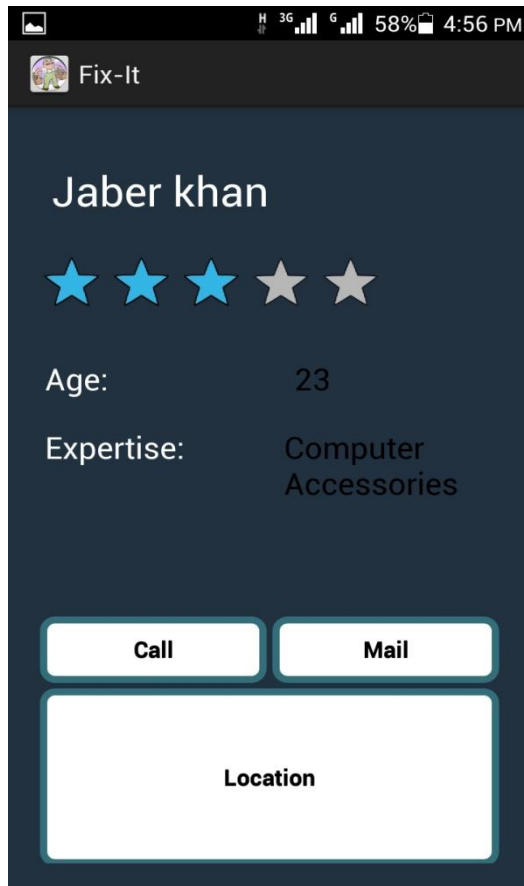
Finding Solutions

- ▶ Searching for a fixer
- ▶ List view of fixers or fixers in map view ("nearby")



Profile View

- ▶ Details of the fixer
- ▶ Call intent
- ▶ Email intent
- ▶ Client to fixer direction



Profile Edit

► Customization of user profile

The image displays two side-by-side screenshots of a mobile application interface, specifically the 'My Profile' section. Both screenshots show a dark blue background with a 'Fix-It' header at the top. The status bar at the top of each screen indicates the time and battery level.

Left Screenshot (4:56 PM, 58% battery):

- Header: Fix-It
- Title: My Profile
- Fields: Name, Email, Phone, District, Thana, Age, ZipCode
- Button: Edit Profile

Right Screenshot (4:57 PM, 57% battery):

- Header: Fix-It
- Title: My Profile
- Fields: Name, Email, Phone, District, Thana, Age, ZipCode
- Button: Save Profile

Tech-Stuff

- ▶ Google Map API
- ▶ Advanced Database (MySQL)
- ▶ PHP
- ▶ JSON Parsing

****Current version of fix-it (1.0.0.0.1a) is the lowest version of the app and lacks a lot of features. New upgrades will be released soon.**

Developed by
“ARSKIB”