


















Export Data Datatables | INSPINIA - Responsive Bootstrap 5 Admin Dashboard

Company	Symbol	Price	Change	Volume	Market Cap	Rating	Status
3M Company	MMM	\$178.36	-0.14%	5,643,980	\$106.95B	4.2 	Bearish
Abbott Laboratories	ABT	\$119.93	+0.51%	7,287,634	\$209.33B	4.6 	Bullish
AbbVie	ABBV	\$142.83	+1.19%	9,725,439	\$246.68B	4.4 	Bullish
AbbVie Inc.	ABBV	\$148.13	+1.15%	9,582,210	\$259.78B	4.5 	Bullish
Alphabet Inc.	GOOGL	\$2803.77	+0.68%	22,545,332	\$1.88T	4.6 	Bullish
Amazon.com Inc.	AMZN	\$3470.79	+1.34%	32,548,923	\$1.75T	4.3 	Bullish
American Express	AXP	\$160.95	+0.88%	7,125,347	\$146.57B	4.4 	Bullish
Apple Inc.	AAPL	\$2109.53	-0.42%	48,374,838	\$53.59B	4.7 	Bearish
AT&T Inc.	T	\$22.51	+1.22%	27,528,906	\$161.83B	4.0 	Bullish
Biogen Inc.	BIIB	\$273.62	-0.56%	5,890,444	\$41.88B	4.0 	Bearish
Chevron Corp.	CVX	\$172.94	-0.11%	8,203,474	\$318.75B	4.5 	Bearish
Cisco Systems	CSCO	\$54.12	+0.88%	14,730,222	\$233.78B	4.3 	Bullish
Coca-Cola Co.	KO	\$59.63	+0.11%	19,870,902	\$255.45B	4.4 	Bullish
Colgate-Palmolive	CL	\$78.92	+0.27%	10,298,121	\$67.95B	4.1 	Bullish
Danaher Corporation	DHR	\$256.12	+1.20%	6,241,544	\$186.57B	4.7 	Bullish
Disney	DIS	\$179.56	-0.93%	8,502,109	\$328.72B	3.9 	Bearish
ExxonMobil	XOM	\$62.32	+0.12%	15,658,723	\$264.59B	4.0 	Bullish
General Dynamics	GD	\$220.57	+0.78%	6,232,367	\$75.99B	4.6 	Bullish
Home Depot	HD	\$340.78	+0.23%	10,245,120	\$283.74B	4.2 	Bullish
Intel Corp.	INTC	\$54.83	-0.72%	18,442,560	\$224.67B	3.7 	Bearish
Intel Corp.	INTC	\$45.13	-0.98%	14,015,888	\$185.77B	3.7 	Bearish
Johnson & Johnson	JNJ	\$174.89	+0.45%	12,789,456	\$457.43B	4.1 	Bullish
Johnson & Johnson	JNJ	\$175.98	+1.02%	9,124,487	\$461.98B	4.8 	Bullish
JPMorgan Chase	JPM	\$158.47	-0.23%	13,523,487	\$464.93B	3.9 	Bearish
Lockheed Martin	LMT	\$385.12	+0.68%	3,251,432	\$105.02B	4.8 	Bullish
Mastercard Inc.	MA	\$392.90	-1.01%	8,431,999	\$390.87B	4.3 	Bearish
McDonald's Corp.	MCD	\$258.68	+0.45%	10,023,576	\$194.35B	4.6 	Bullish
Merck & Co.	MRK	\$85.27	-0.31%	11,402,899	\$217.74B	4.4 	Bearish
Meta Platforms	META	\$395.68	-0.76%	21,134,438	\$1.06T	4.2 	Bearish
Microsoft Corp.	MSFT	\$450.98	-2.04%	26,604,335	\$927.77B	3.8 	Bearish
NextEra Energy	NEE	\$74.31	-0.76%	8,146,257	\$151.48B	4.3 	Bearish

Company	Symbol	Price	Change	Volume	Market Cap	Rating	Status
NVIDIA Corp.	NVDA	\$288.63	+3.12%	27,014,934	\$710.89B	4.8 	Bullish
PepsiCo Inc.	PEP	\$155.68	+0.75%	6,578,987	\$215.58B	4.2 	Bullish
Pfizer Inc.	PFE	\$45.22	+2.07%	15,345,324	\$252.53B	4.0 	Bullish
Philip Morris	PM	\$98.21	+0.35%	10,653,122	\$157.56B	4.3 	Bullish
Procter & Gamble	PG	\$136.44	-0.21%	9,563,721	\$338.56B	4.5 	Bearish
Raytheon Technologies	RTX	\$89.45	+0.81%	10,123,556	\$133.83B	4.4 	Bullish
Target Corp.	TGT	\$252.12	+0.45%	7,412,658	\$132.18B	4.2 	Bullish
Tesla Inc.	TSLA	\$1034.48	+2.04%	18,622,988	\$1.08T	5.0 	Bullish
Uber Technologies	UBER	\$51.26	+0.18%	11,298,673	\$87.89B	4.3 	Bullish
UnitedHealth Group	UNH	\$438.57	+1.34%	7,903,765	\$385.26B	4.4 	Bullish
Verizon Communications	VZ	\$50.74	-0.67%	16,346,523	\$205.38B	3.8 	Bearish
Visa Inc.	V	\$226.44	+0.19%	17,532,998	\$472.35B	4.7 	Bullish
Walmart Inc.	WMT	\$150.76	+0.55%	14,888,342	\$421.57B	3.9 	Bullish