

HR DATA ANALYTICS

- by Aritra Ganguly

Department

Human Resources

Research & Development

Sales

1470

Count of EmpID

237

Sum of AttritionCount

16.1%

AttritionRate

36.92

Average of Age

6.50K

Average of MonthlyIncome

7.01

Average of YearsAtCompany

Sum of
AttritionCount by
Gender

... Male Female

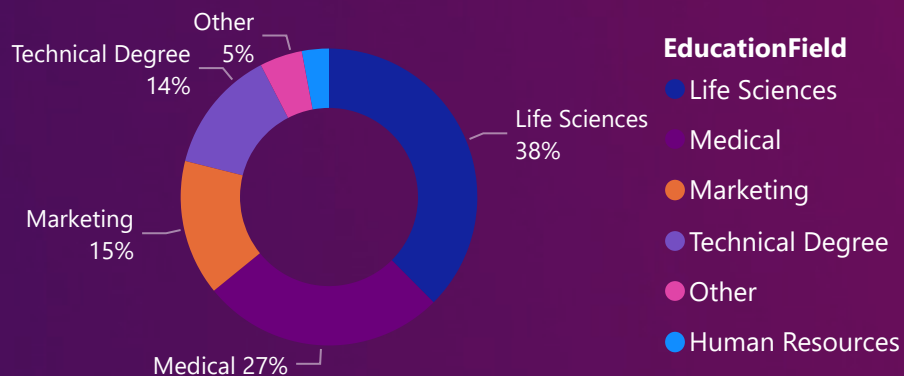
Male

150

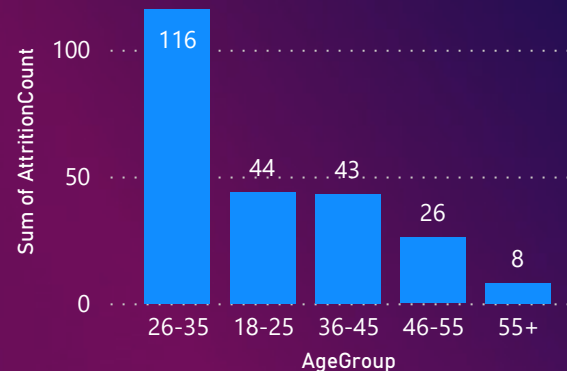
Female

87

Sum of AttritionCount by EducationField



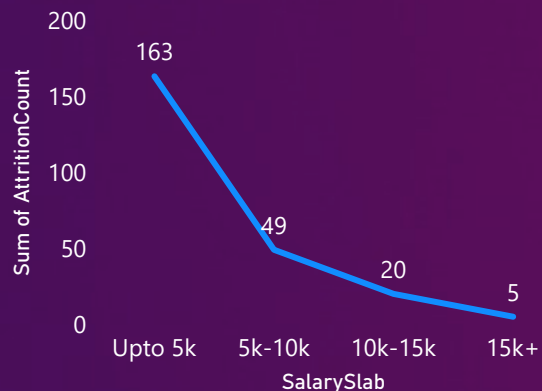
Sum of AttritionCount by AgeGroup



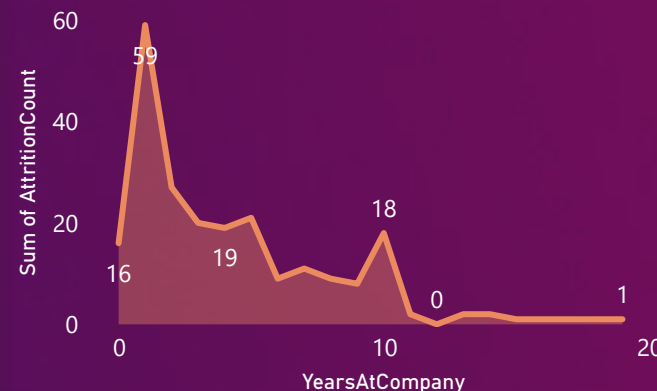
JobRole

JobRole	1	2	3	4	Total
Sales Representative	7	10	9	7	33
Sales Executive	16	9	18	14	57
Research Scientist	13	10	15	9	47
Research Director	0	1	1	0	2
Manufacturing Director	2	2	4	2	10
Manager	1	2	1	1	5
Laboratory Technician	20	8	21	13	62
Human Resources	5	2	3	2	12
Healthcare Representative	2	2	1	4	9
Total	66	46	73	52	237

Sum of AttritionCount by SalarySlab



Sum of AttritionCount by YearsAtCompany



Sum of AttritionCount by JobRole

