

EXECUTIVE LEVEL DASHBOARD

91.27%

Avg Performance Score %

92.67%

Avg Productivity %

94.36%

Avg Quality %

43.32%

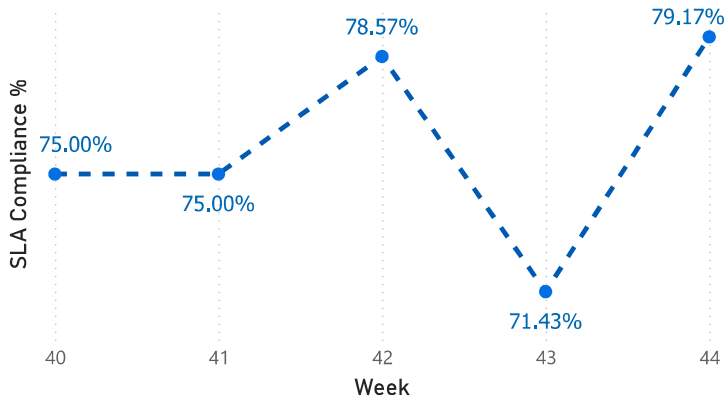
Avg SLA Compliance %

100.00%

Avg Attendance %

EmployeeName	ManagerName	Productivity %	Quality %	SLA Compliance %	Attendance %	Performance Score
Meera Das	Anu Varma	↑ 93.63%	95.39%	✓ 87.10%	100.00%	★ 94.13%
Kiran Raj	Anu Varma	↗ 93.15%	92.37%	✓ 90.32%	100.00%	★ 93.72%
Arjun Nair	Ravi Menon	→ 92.62%	95.93%	! 77.42%	100.00%	☆ 92.05%
Diya Shah	Ravi Menon	↓ 91.27%	93.75%	✗ 48.39%	100.00%	☆ 85.18%

SLA Compliance % by Week



4

Total Employees

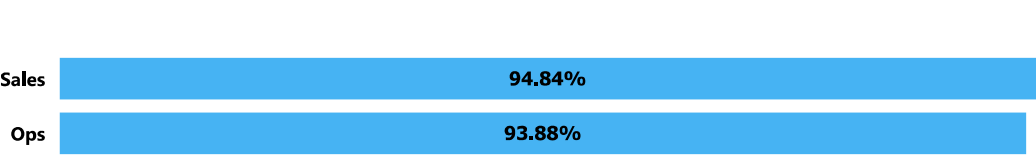
2459

Total Tasks Assigned

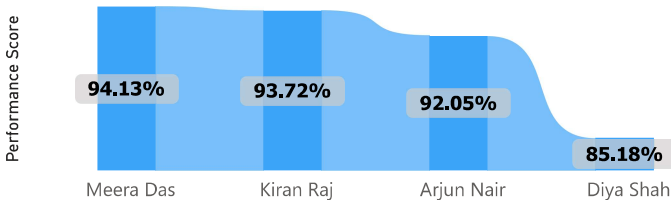
2279

Total Tasks Completed

Avg Quality % by Department



Performance Score by EmployeeName



MANAGER LEVEL DASHBOARD

Anu Varma

Ravi Menon

88.62%

Avg Performance Score %

91.94%

Avg Productivity %

94.84%

Avg Quality %

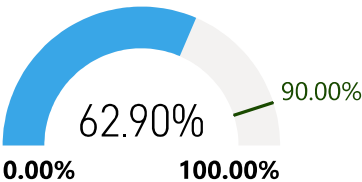
62.90%

Avg SLA Compliance %

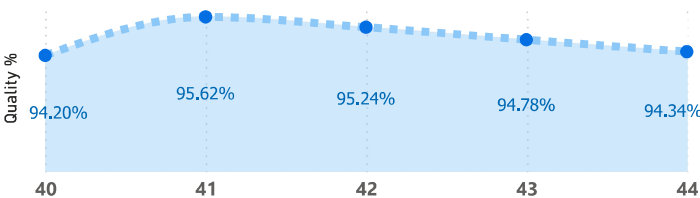
100.00%

Avg Attendance %

SLA Compliance %

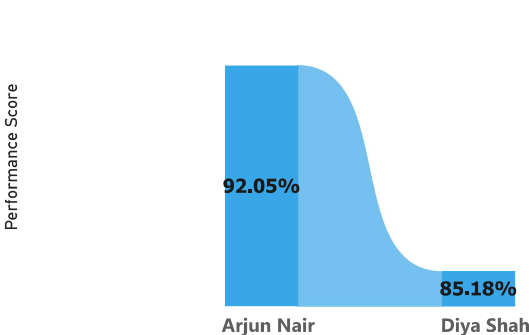


Quality % by Week



EmployeeName	ManagerName	Productivity %	Quality %	SLA Compliance
Arjun Nair	Ravi Menon	↑ 92.62%	95.93%	⚠ 77.42'
Diya Shah	Ravi Menon	↓ 91.27%	93.75%	✖ 48.39'

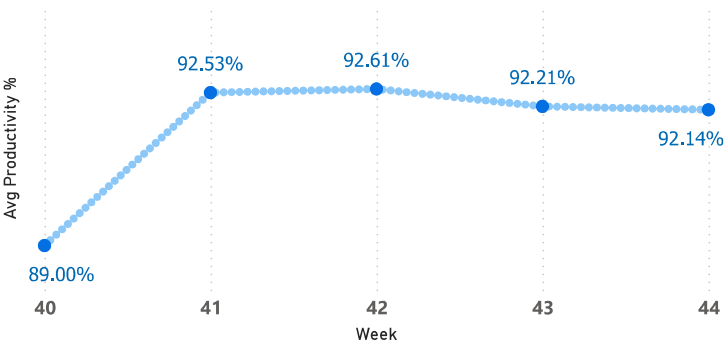
Performance Score by Employee



1198
Total Tasks Assigned

1102
Total Tasks Completed

Avg Productivity % by Week



EMPLOYEE LEVEL DASHBOARD

Arjun Nair

Diya Shah

Kiran Raj

Meera Das

85.18%

Avg Performance Score %

91.27%

Avg Productivity %

93.75%

Avg Quality %

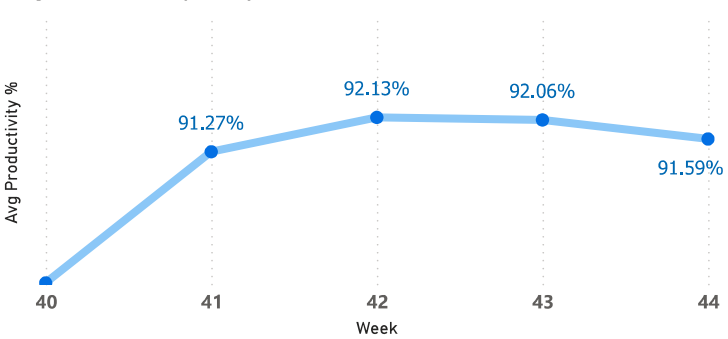
48.39%

Avg SLA Compliance %

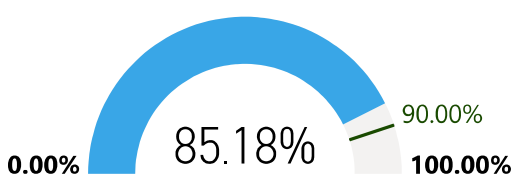
100.00%

Avg Attendance %

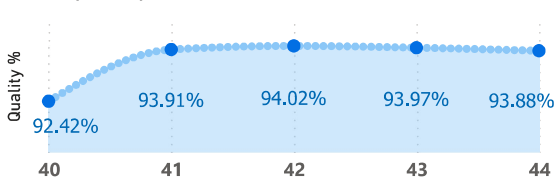
Avg Productivity % by Week



Performance Score



Quality % by Week



512

Total Tasks Completed

561

Total Tasks Assigned

32

Total Errors

4

Late Days

Date	Total Tasks Assigned	Total Tasks Completed	Productivity %	Quality %	SLA_Breached
01 October 2025	18	15	83.33%	86.67%	✗ Yes
02 October 2025	19	17	89.47%	94.12%	✗ Yes
03 October 2025	18	16	88.89%	93.75%	✗ Yes
04 October 2025	20	18	90.00%	94.44%	✓ No
05 October 2025	19	17	89.47%	94.12%	✗ Yes
06 October 2025	18	16	88.89%	93.75%	✗ Yes
07 October 2025	17	15	88.24%	93.33%	✗ Yes
08 October 2025	18	17	94.44%	94.12%	✓ No